

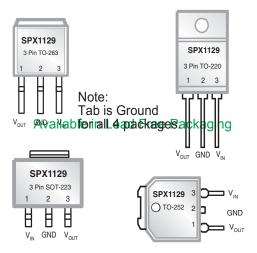
# **400mA Low Dropout Voltage Regulator**

### **FEATURES**

- 1% Output Accuracy 3.3V, 5V, at 500mA Output
- Very Low Quiescent Current
- 0.42V Dropout Voltage at 400mA
- Extremely Tight Load and Line Regulation
- Current & Thermal Limiting
- Reverse Battery Protection
- Equivalent Replacement For LT1129

## **APPPLICATIONS**

- Power Supply
- Communications Equipment
- Computers and Peripherals



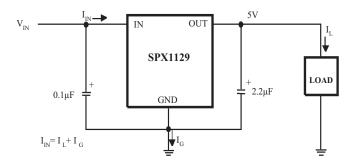
Now Available in Lead Free Packaging

**DESCRIPTION** 

The SPX1129 is a low power voltage regulator. This device is an excellent choice for use in battery-powered applications such as cordless telephones, radio control systems, and portable computers. The SPX1129 features very low quiescent current and very low dropout voltage of 0.42 volts. This includes a tight initial tolerance of  $\pm 1\%$  max, and a very low output temperature coefficient, making the SPX1129 useful as a low-power voltage reference.

The SPX1129 is offered in a SOT-223, TO-220, TO-252 & TO-263 3 lead packages.

## TYPICAL APPLICATION CIRCUIT



Fixed +5V Regulator Circuit..

Power Dissipation	Internally Limited
Lead Temp. (Soldering, 5 Seconds)	
Storage Temperature Range	65°C to +150°C
Operating Junction Temperature Range	40°C to +125°C
Input Supply Voltage	20V to +20V
ESD Rating	

Thermal Resistance θJA	
TO-263	31.4°C/W
TO-220	29.4°C/W
SOT-223	62.3°C/W

# - ELECTRICAL CHARACTERISTICS

Electrical characteristics at  $V_{IN} = 6V$ ,  $I_{O} = 1$  mA,  $C_{OUT} = 2.2\mu$ F,  $T_{A} = 25$  °C, unless otherwise specified. **Boldface** applies over the full operating temperature range.

PARAMETER	CONDITIONS (Note 2)	TYP	MIN	MAX	UNITS
3.3V Version			-		
Output Voltage		3.3	3.267	3.333	V
	1mA ≤l <sub>L</sub> ≤400mA	3.3	3.217	3.382	
Reverse Output Current	$V_{OUT} = 3.3V, V_{IN} = 0V$	16		25	μА
5.0V Version					
Output Voltage		5.0	4.950	5.050	V
	1mA ≤I <sub>L</sub> ≤400mA	5.0	4.880	5.120	
Reverse Output Current	$V_{OUT} = 5.0V, V_{IN} = 0V$	16		25	μА
All Voltage Options			'		'
Output Voltage		20		100	ppm/°C
Temperature Coefficient	(Note1)				
Line Regulation	6V ≤V <sub>IN</sub> ≤20V (Note 4)	1.5		10	mV
Load Regulation (Note 3)	I <sub>1</sub> =1 to 400mA	6		20	mV
				30	
Dropout Voltage (Note 5)	I <sub>L</sub> =1mA	0.13		0.17	V
				0.25	
	I <sub>L</sub> =400mA	0.42		0.55	
				0.70	
Ground Current	I <sub>L</sub> =1mA	100		200	μΑ
	I <sub>L</sub> =10mA	350		500	
	I <sub>L</sub> =50mA	1.5		3	mA
	I <sub>L</sub> =100mA	2		6	
	I <sub>L</sub> =400mA	7		25	
Current Limit	V <sub>OUT</sub> =0	330		800	mA
Ripple Rejection	V <sub>IN</sub> -V <sub>OUT</sub> =1V(Avg),	58	50		dB
	$V_{RIPPLE}$ =0.5Vp-p, $F_{RIPPLE}$ =120Hz,				
	I <sub>LOAD</sub> =400mA, T <sub>J</sub> = 25°C				
Input Reverse Leakage Currer	it $V_{IN} = -20V, V_{OUT} = 0V$			1.0	mA

**Note 1:** Output or reference voltage temperature coefficients defined as the worst case voltage change divided by the total temperature range.

Note 2: Unless otherwise specified all limits are guaranteed for T = 25 °C, V<sub>IN</sub> = 6V, I = 1mA and C = 2.2 µF.

**Note 3:** Regulation is measured at constant junction temperature, using pulse testing with a low duty cycle. Changes in output voltage due to heating effects are covered under the specification for thermal regulation.

Note 4: Line regulation for the SPX1129 is tested at 25°C for I<sub>L</sub> = 1 mA. For T<sub>J</sub> = 125°C, line regulation is guaranteed by design.

Note 5: Dropout voltage is defined as the input to output differential at which the output voltage drops 100 mV below its nominal value measured at 1V differential.

# **External Capacitors**

The stability of the SPX1129 requires a  $2.2\mu F$  or greater capacitor between output and ground. Oscillation could occur without this capacitor. Most types of tantalum or aluminum electrolytic works fine here. For operations of below -25°C solid tantalum is recommended since the many aluminum types have electrolytes that freeze at about -30°C. The ESR of about 5 $\Omega$ or less and resonant frequency above 500kHz are the most important parameters in the value of the capacitor. The capacitor value can be increased without limit

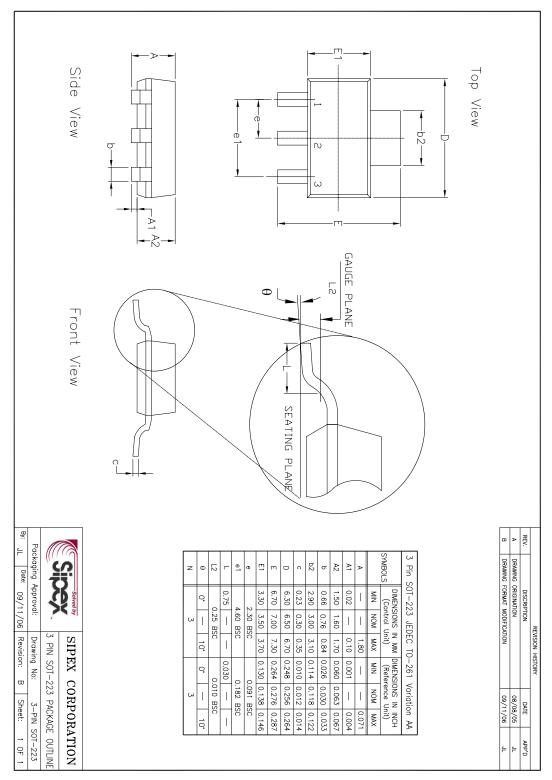
The SPX1129, unlike other low dropout regulators will remain stable and in regulation with no load in addition to the internal voltage divider.

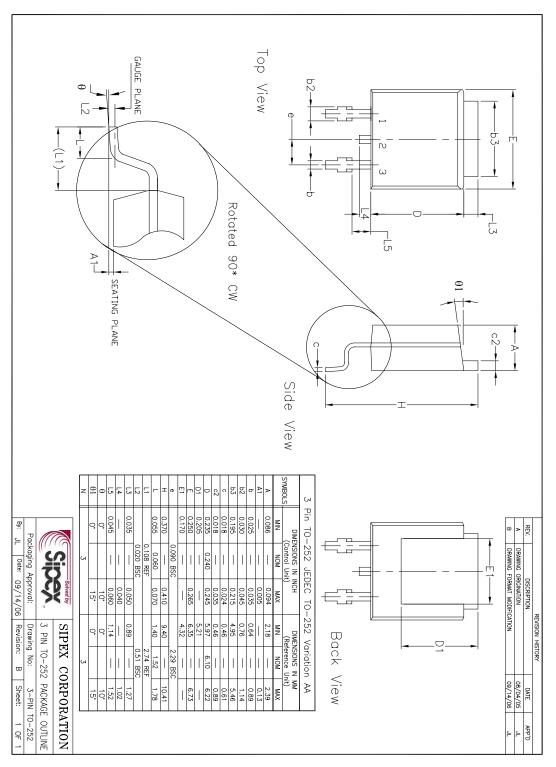
This feature is especially important in applications like CMOS RAM keep-alive.

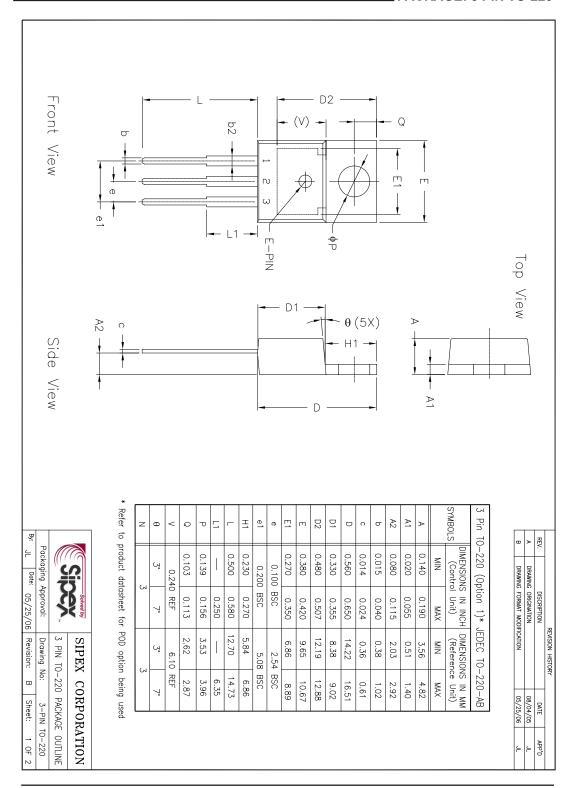
If there is more than 10 inches of wire between the input and the AC filter capacitor, or if a battery is used as the input, then a 0.1µF tantalum or aluminum electrolytic capacitor should be placed from the input to the ground.

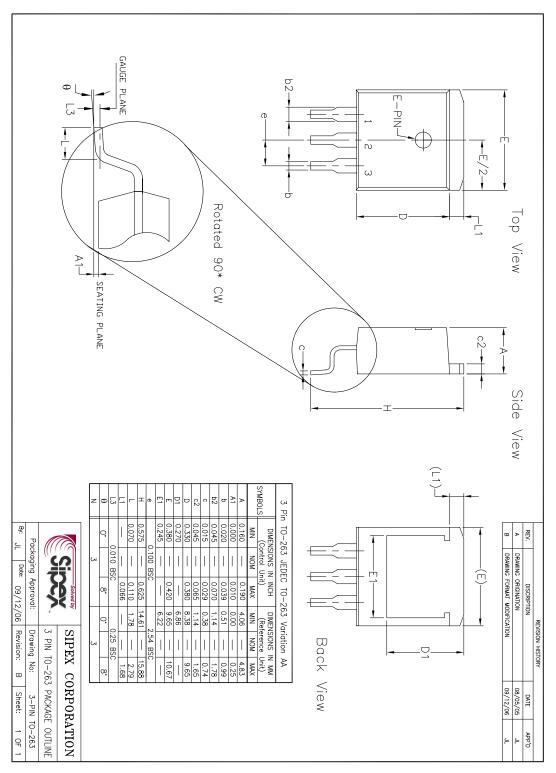
# **Reducing Output Noise**

It may be an advantage to reduce the AC noise present at the output. One way is to reduce the regulator bandwidth by increasing the size of the output capacitor. Increasing the capacitor from  $1\mu F$  to  $220\mu F$  decreases the noise from  $430\mu V$  to  $160\mu V$  rms for a 100kHz bandwidth at 5V output.









Part Number	Package Code	RoHS	Status	Pack Quantity
SPX1129M3-3-3	SOT-223-3		OBS	Bulk
SPX1129M3-3-3/TR	SOT-223-3		OBS	2500 Tape & Reel
SPX1129M3-5-0	SOT-223-3		OBS	Bulk
SPX1129M3-5-0/TR	SOT-223-3		OBS	2500 Tape & Reel
SPX1129M3-L-3-3	SOT-223-3	•	OBS	Bulk
SPX1129M3-L-3-3/TR	SOT-223-3	•	OBS	2500 Tape & Reel
SPX1129M3-L-5-0	SOT-223-3	-	OBS	Bulk
SPX1129M3-L-5-0/TR	SOT-223-3	-	OBS	2500 Tape & Reel
SPX1129R-3-3	TO-252		OBS	Bulk
SPX1129R-3-3/TR	TO-252		OBS	2000 Tape & Reel
SPX1129R-5-0	TO-252		OBS	Bulk
SPX1129R-5-0/TR	TO-252		OBS	2000 Tape & Reel
SPX1129R-L-3-3	TO-252	-	OBS	Bulk
SPX1129R-L-3-3/TR	TO-252	-	OBS	2000 Tape & Reel
SPX1129R-L-5-0	TO-252	•	OBS	Bulk
SPX1129R-L-5-0/TR	TO-252	-	OBS	2000 Tape & Reel
SPX1129T-3-3	TO-263-3		OBS	Bulk
SPX1129T-3-3/TR	TO-263-3		OBS	500 Tape & Reel
SPX1129T-5-0	TO-263-3		OBS	Bulk
SPX1129T-5-0/TR	TO-263-3		OBS	500 Tape & Reel
SPX1129T-L-3-3	TO-263-3	•	OBS	Bulk
SPX1129T-L-5-0	TO-263-3	-	OBS	Bulk
SPX1129U-3-3	TO-220-3		OBS	Bulk
SPX1129U-5-0	TO-220-3		OBS	Bulk
SPX1129U-L-3-3	TO-220-3	-	OBS	Bulk
SPX1129U-L-5-0	TO-220-3	-	OBS	Bulk



**Sipex Corporation** 

#### Headquarters and Sales Office

233 South Hillview Drive Milpitas, CA 95035 TEL: (408) 934-7500 FAX: (408) 935-7600

Sipex Corporation reserves the right to make changes to any products described herein. Sipex does not assume any liability arising out of the application or use of any product or circuit described herein; neither does it convey any license under its patent rights nor the rights of others.