

East Electronics



Product Specification

48273 Lakeview Blvd Fremont, CA 94538, U.S.A Tel: 510-413-0002 Fax: 510-413-0010

http://www.east-elec.com

Product Name:	External-Driven Piezo Transducer
Part Number:	TFM-25E
Version:	1.04
Date:	2017/10/10
Note:	

Company passed ISO 9001 / ISO TS16949 / ISO 14001 Certifications

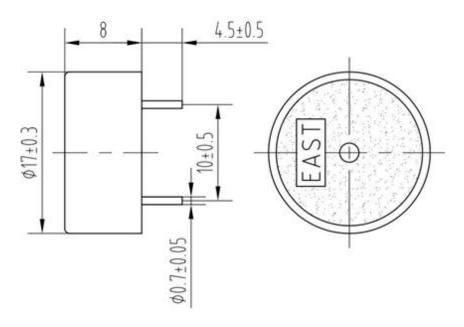
Revision History

Rev.	Description	Author/Date	Checked By	Approver
1.04	Change the company name to East Electronics	SYSTEM 2017-10-10		
1.03	Add tolerance	汤礼东 2016-9-12	俞凯	王建成
1.02	Quality Certificate Symbol revised	刘宁 2015-2-12	汤礼东	王建成
1.01	Add Package Drawing	汤礼东 2012-6-6	陈启旺	王建成

East Electronics 1/5

1. Part Number TFM-25E

2. Dimension Drawing (Unit: mm)



3. Specification

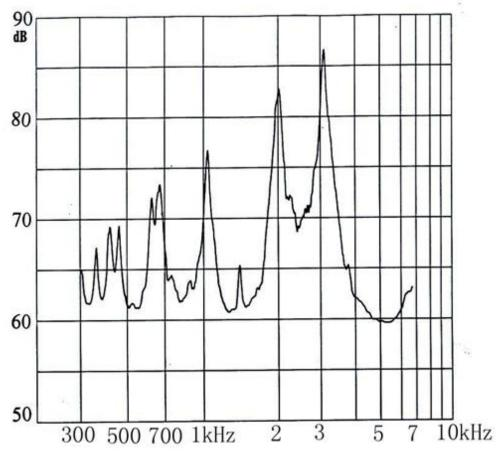
No.	Item	Specification
3-1	Min. Sound Pressure Level	70dB/2.0kHz/3Vp-p square wave /10cm
3-2	Allowed Input Voltage	25Vp-p
3-3	Capacitance	28±30%nF(At 120Hz)
3-4	Max. Consumption	3mA/2.0kHz/3Vp-p square wave
3-5	Resonant Frequency	2.0± 0.5kHz
3-6	Operating Temperature	-40~+85°C
3-7	Case Material /Color	PC/Black
3-8	Weight	1.1g
3-9	Pin Strength	More than 10N

NOTES:

Test should be made under the conditions of room temperature $(20\pm10^{\circ}\text{C})$, normal humidity $(60\pm20\%)$ and normal atmospheric pressure. In this case, however, that the judgment is questionable, the test conditions are to be changed to room temperature $20\pm2^{\circ}\text{C}$, relative humidity $60\sim70\%$ and normal atmospheric pressure

East Electronics 2/5

4.Typical Frequency Response Curve



Note: Input Voltage 3Vp-p square wave

Distance 10 cm

5. Reliability Test

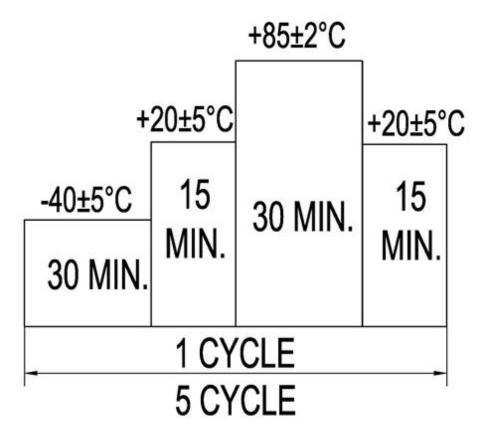
No.	Item	Method of Test	Tolerance after Testing	
5-1	Operating Temperature	-40~+85°C	Sound pressure level initial value ±10dB Max. consumption value ±20% Capacitance value ±20%	
5-2	Storage in high temperature	Storage in +85°C test box 96 hours then exposed to the room temperature for 2 hours		
5-3	Storage in low temperature	Storage in -40°C test box 96 hours then exposed to the room temperature for 2 hours		
5-4	Life test in the room temperature	Operate the product continuously 5 seconds on 5 seconds off 300 hours at rated voltage		
5-5	Temperature / humidity cycle test	Storage in +40°C, 93±3%RH test box 96 hours then exposed to the room temperature for 2 hours		

East Electronics 3/5

5-6	Temperature (high and low) cycle test	Conduct the test for 5 cycles without applying power then expose to the room temperature for 2 hours.(See Figure 5-6)	
5-7	Vibration test	Conduct the test for the directions of X Y and Z for 0.5 hour each (total 1.5 hours). To-and Fri sweep time(from 10 to 55Hz and then 55 to 10) under single amplitude of 0.75mm is 3 minute, then expose to the room temperature for 2 hours	
5-8	Drop test	Drop a product naturally from the height of 700mm onto the surface of 100mm thick wooden board. Two directions: upper and side of the product are to be applied for this drop test once respectively	
5-9	Soldering heat resistance test	Dip the connecting pins in soldering at 260±5°C for 10±1 seconds	
5-10	Test of soldering	Dip the connecting pins in soldering at 230±5°C for 3±0.5 seconds	Solder shall be attached around over 95% of the dipped portion

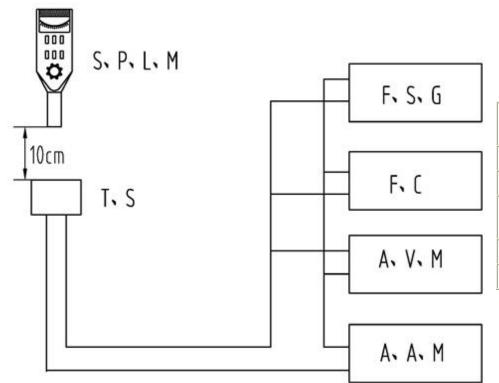
NOTE: The pins are allowed to deform after drop test.

Figure 5-6



East Electronics 4/5

6. Electrical Testing Method



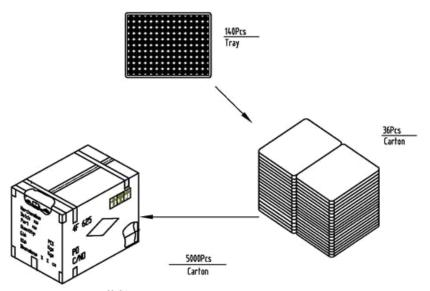
S.P.L.M	Sound Pressure Level Meter
T.S	Testing Sample
F.C	Frequency Counter
F.S.G	Frequency Signal Generator
A.V.M	AC Voltage Meter
A.A.M	AC Ampere Meter

7. Packing Information

Packing: 5000 pcs per export carton

Carton Size: $47 \times 30.5 \times 46$ cm

G. Weight: 7. kgs N. Weight: 5.5 kgs



Note:

36 tray per carton in totally. the top tray pack 100 pcs only. the balance 35 tray pack 140 pcs. the total carton quantity at 5000 pcs.

East Electronics 5/5