High Stability Miniature Thermistor



ATH10K1R0




Figure 1 The physical photo of ATH10K1R0

MAIN FEATURES

Glass Encapsulated for Long Term Stability & Reliability

High Stability: <0.1°C/Y

Small Size: $\phi 0.95 \text{mm} \times 1.4 \text{mm}$

High Resistance Accuracy: 1%

Quick Response Time: 4s in still air

Wide Temp. Range: -55°C to 250°C

100 % Lead (Pb)-free and RoHS Compliant

APPLICATIONS

Temperature sensing for laser diodes, optical components, industrial process control, etc., where high temperature sensitivity, long term stability, and/or high temperature sensing are required.

DESCRIPTION

The ATH10K1R0 series thermistor is encapsulated by glass, with two coated leads. The glass ensures long term stability, and coated leads prevent them from shorting with each other.

Comparing with conventional epoxy encapsulated thermistors, ATH10K1R0 features smaller size, quicker response time, better long term stability, and wider temperature range. The ATH10K1R0 is sealed between the head and leads, it can work up to 250°C temperature liquid resistant.

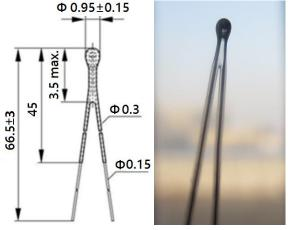


Figure 2. Side View of ATH10K1R0

SPECIFICATIONS

Parameters	Value		
Nominal Resistance @ 25°C	$10K \pm 1\%$		
B Value @ 25°C /85°C	3478K ± 1%		
B Value @ 0°C /100°C	$3450 \mathrm{K} \pm 1\%$		
B Value @ 25°C /100°C	3492K ± 1%		
Thermistor Diameter	0.95 ± 0.15 mm		
Thermistor Length	1.4 ± 0.4 mm		
Bare Lead Diameter	0.15mm		
Coated Lead Diameter	0.3mm		
Lead Length	66.5 ± 3mm		
Dissipation Factor	0.5mW/K		
Heat Capacity	2mJ/K		
Maximum Power @ 25°C	18mW		
Insulation resistance	≥100 MΩ		
Test voltage	500V DC		
Resistance tolerance	±1%		
Rated temperature	25 °C		
Time Constant	4s (in still air @5~25°C)		
Operation Temperature Range	-55°C to 300°C		

1161 Ringwood Ct, #110, San Jose, CA 95131, U. S. A. Tel.: (408) 748-9100, Fax: (408) 770-9187

©Copyrights 2000-2020, Analog Technologies, Inc. All Rights Reserved. Updated on 12/16/2020 Email: staff@analogti.com/sales@analogti.com



ATH10K1R0

APPLICATION

Table 1.

When sensing a liquid temperature, dip the sensor at an appropriate depth into the liquid, make sure that the bare lead will not get wet by the liquid sensed. If longer lead wires are required, contact us, custom length leads can be made, provided there is enough volume to make this effort worth doing.

When sensing solid block, drill a hole on the object for which the temperature needs to be measured and use thermally conductive epoxy to pot the thermistor inside the hole. The hole diameter should be between 1.4mm to 1.6mm and the depth should between 2.5 to 3mm. When a deeper hole is needed, drill a 2 stage hole to prevent air bobbles trapped inside the potting epoxy which would cause temperature measurement errors and longer response time. Figure 3 shows the section view of the 2 stage hole.

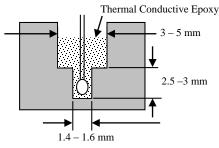


Figure 3. Section View of the 2 Stage Hole

To further avoid the air bubbles, use thin epoxy, vibrate the assembly before curing, and cure the epoxy inside the mounting hole at high temperature, 80° C to 150° C, depending on the epoxy used and the maximum temperature the assembly components can stand.

Resistance Temperature Characteristics

T (°C)	R_nom [kΩ]	T (°C)	R_nom [kΩ]	T (°C)	R_nom [kΩ]	T (°C)	R_nom [kΩ]
-55.0	526.24	35.0	6.8954	125.0	0.51794	215.0	0.094181
-50.0	384.52	40.0	5.7703	130.0	0.46259	220.0	0.087144
-45.0	284.01	45.0	4.8525	135.0	0.4142	225.0	0.080751
-40.0	211.94	50.0	4.1	140.0	0.37179	230.0	0.074933
-35.0	159.72	55.0	3.4798	145.0	0.33451	235.0	0.069631
-30.0	121.49	60.0	2.9663	150.0	0.30166	240.0	0.064791
-25.0	93.246	65.0	2.5392	155.0	0.27264	245.0	0.060366
-20.0	72.181	70.0	2.1824	160.0	0.24694	250.0	0.056316
-15.0	56.332	75.0	1.883	165.0	0.22414	255.0	0.052602
-10.0	44.308	80.0	1.6307	170.0	0.20385	260.0	0.049193
-5.0	35.112	85.0	1.4174	175.0	0.18577	265.0	0.046059
0.0	28.024	90.0	1.2362	180.0	0.16961	270.0	0.043173
5.0	22.52	95.0	1.0818	185.0	0.15514	275.0	0.040514
10.0	18.216	100.0	0.94973	190.0	0.14216	280.0	0.03806
15.0	14.827	105.0	0.8364	195.0	0.13049	285.0	0.035793
20.0	12.142	110.0	0.73881	200.0	0.11999	290.0	0.033696
25.0	10.000	115.0	0.6545	205.0	0.11051	295.0	0.031753
30.0	8.2818	120.0	0.58144	210.0	0.101942	300.0	0.029952

1161 Ringwood Ct, #110, San Jose, CA 95131, U. S. A. Tel.: (408) 748-9100, Fax: (408) 770-9187

©Copyrights 2000-2020, Analog Technologies, Inc. All Rights Reserved. Updated on 12/16/2020 Email: staff@analogti.com/sales@analogti.com

ATH10K1R0

ORDERING INFORMATIONS

Table 2. Part Number of the Thermistors

Part #	Description
ATH10K1R0	High stability miniature 1mm glass thermistor with insulation coating

Table 3. Unit Price

Quantity	1 - 9	10 - 49	50 - 199	200 - 499	≥500
ATH10K1R0	\$4.33	\$4.13	\$3.98	\$3.83	\$3.68

NOTICE

- 1. ATI reserves the right to make changes to its products or to discontinue any product or service without notice, and advise customers to obtain the latest version of relevant information to verify, before placing orders, that information being relied on is current and complete.
- 2. All products are sold subject to the terms and conditions of sale supplied at the time of order acknowledgment, including those pertaining to warranty, patent infringement, and limitation of liability. Testing and other quality control techniques are utilized to the extent ATI deems necessary to support this warranty. Specific testing of all parameters of each device is not necessarily performed, except those mandated by government requirements.
- 3. Customers are responsible for their applications using ATI components. In order to minimize risks associated with the customers' applications, adequate design and operating safeguards must be provided by the customers to minimize inherent or procedural hazards. ATI assumes no liability for applications assistance or customer product design.
- 4. ATI does not warrant or represent that any license, either express or implied, is granted under any patent right, copyright, mask work right, or other intellectual property right of ATI covering or relating to any combination, machine, or process in which such products or services might be or are used. ATI's publication of information regarding any third party's products or services does not constitute ATI's approval, warranty or endorsement thereof.
- 5. IP (Intellectual Property) Ownership: ATI retains the ownership of full rights for special technologies and/or techniques embedded in its products, the designs for mechanics, optics, plus all modifications, improvements, and inventions made by ATI for its products and/or projects.

3