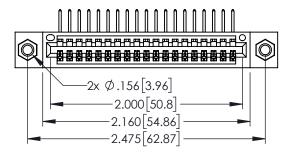
Contact Dimensions:
558-90 Degree Bend (Code 541 Contacts)
See Sheet 2 for Contact Code 555, 556, 558, 559, 560 Dimensions

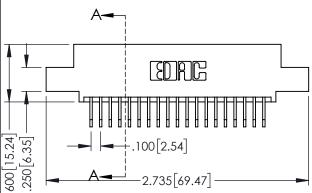


330[8.38] CARD SLOT

SECTION A-A

1



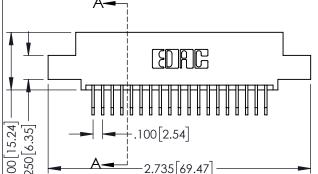


345/395 SERIES CARD EDGE CONNECTOR PART NUMBER: 395-019-558-407

YOUR CONNECTION TO QUALITY & SERVICE

| | DRAWN: R.STA.MONICA | DATE:MAY.16/2017 | |
|---|---------------------|------------------|-------|
| | CHECKED: | DATE: | |
| | SCALE: 1:1 | SHEET 1 | OF 2 |
| D | DRAWING NUMBER | | ISSUE |
| | 345-ENG-MASTER | | 1 |
| | | | |

ACAD REFERENCE NO. 345-ENG-MASTER



INSULATOR MATERIAL: THERMOPLASTIC PBT BLACK, UL 94V-0 CONTACT MATERIAL; COPPER TIN ALLOY

CONTACT PLATING: GOLD ON THE MATING AREA, TIN PLATING ON THE CONTACT TAILS, NICKEL UNDERPLATE











Contact Code 558

Contact Code 559

Contact Code 560

INSULATOR MATERIAL: THERMOPLASTIC POLYESTER, UL 94V-0

DAP MATERIAL AVAILABLE UPON REQUEST

CONTACT MATERIAL; COPPER ALLOY CONTACT PLATING: GOLD ON THE MATING AREA, TIN PLATING ON THE CONTACT TAILS, NICKEL UNDERPLATE

345/395 SERIES CARD EDGE CONNECTOR CONTACT CODE 555,556,558,559,560 DIMENSIONS

YOUR CONNECTION TO QUALITY & SERVICE

ACAD REFERENCE NO. 345-ENG-MASTER DATE:MAY.16/2017 DRAWN: R.STA.MONICA 1:1 SHEET 2 OF 2 345-ENG-MASTER