
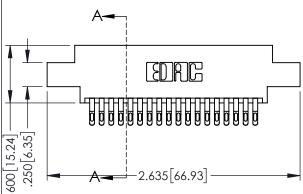
Contact Dimensions: 555-Extender Board Bend (Code 500 Contacts) See Sheet 2 for Contact Code 555, 556, 558, 559, 560 Dimensions



..330[8.38] CARD SLOT .160[4.06] POINT OF CONTACT





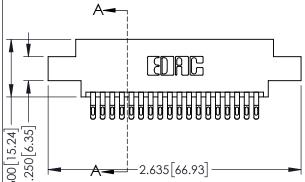
345/395 SERIES CARD EDGE CONNECTOR PART NUMBER: 395-036-555-807

YOUR CONNECTION TO QUALITY & SERVICE

SE DRAWINGS AND SPECIFICATIONS THE PROPERTY OF EDAC INC.,AND	SC
ALL NOT BE REPRODUCED,OR COPIED USED AS THE BASIS FOR THE	DF
NUFACTURE OR SALE OF APPARATUS HOUT WRITTEN PERMISSION.	

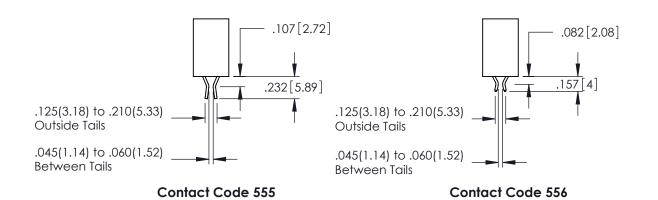
ACAD REFERENCE NO. 345-ENG-MASTER				
DRAWN: R.STA.MONICA	DATE:MAY.16/2017			
CHECKED:	DATE:			
SCALE: 1:1	SHEET 1 OF 2			
DRAWING NUMBER	ISSUE			
345-ENG-MASTER	2   1			

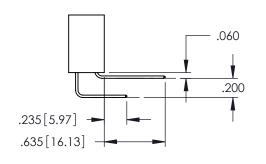
**SECTION A-A** 

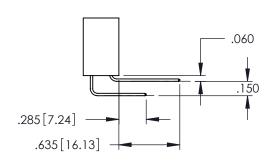


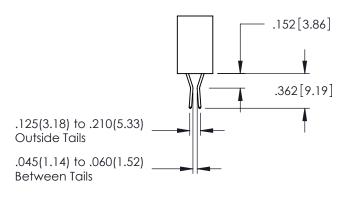
INSULATOR MATERIAL: THERMOPLASTIC PBT BLACK, UL 94V-0 CONTACT MATERIAL; COPPER TIN ALLOY

CONTACT PLATING: GOLD ON THE MATING AREA, TIN PLATING ON THE CONTACT TAILS, NICKEL UNDERPLATE









**Contact Code 558** 

Contact Code 559

Contact Code 560

INSULATOR MATERIAL: THERMOPLASTIC POLYESTER, UL 94V-0 DAP MATERIAL AVAILABLE UPON REQUEST

CONTACT MATERIAL; COPPER ALLOY CONTACT PLATING: GOLD ON THE MATING AREA, TIN PLATING ON THE CONTACT TAILS, NICKEL UNDERPLATE

## 345/395 SERIES CARD EDGE CONNECTOR CONTACT CODE 555,556,558,559,560 DIMENSIONS

YOUR CONNECTION TO QUALITY & SERVICE

	ACAD REFE	ERENCE NO	. 345-EN	G-MASTER	
S	DRAWN: R.STA.MONICA		DATE:MAY.16/2017		
	CHECKED:		DATE:		
,	SCALE:	1:1	SHEET	2 OF 2	
ED	DRAWING N	NUMBER		ISSUE	

345-ENG-MASTER