



20 x 30 mm Miniature Speaker - 8 Ohm

Part No: SPKM.2030.8.A

#### **Description:**

20 x 30mm Miniature Speaker - 8 Ohm 800mW RMS Compact design for integration in a wide range of products

#### **Features:**

8 Ohm Impedance

Rated Input Power 800mW RMS

Max Input Power 1W peak

**High Sensitivity** 

Dimensions: 20 x 30 x 3.8mm

Connector: Wire Lead RoHS & Reach Compliant



	1.	Introduction	3
	2.	Specifications	4
	3.	Speaker Measurement Conditions	6
	4.	Speaker Characteristics	7
	5.	Mechanical Drawing	8
	6.	Packaging	9
_		Changelog	10

Taoglas makes no warranties based on the accuracy or completeness of the contents of this document and reserves the right to make changes to specifications and product descriptions at any time without notice. Taoglas reserves all rights to this document and the information contained herein. Reproduction, use or disclosure to third parties without express permission is strictly prohibited.

Copyright © Taoglas Ltd.











## 1. Introduction



Featuring a compact design, enabling ease of integration in a wide range of electronics products, including IoT devices, with high levels of long-term reliability and best in class performance Taoglas products are known for.

Our 20 x 30 mm Miniature Speaker offers a frequency response of 100 Hz - 10 kHz and high sensitivity, with 8 Ohm impedance and power handling of 0.8W RMS and 1W peak. Proven performance in demanding applications where the accurate reproduction of voice communications is required. Taoglas added miniature speakers to our product portfolio to provide both reliable connectivity and high-quality audio solutions from one trusted company.

Please contact your regional Taoglas customer support team for more information or installation guidelines.

The table below shows a guide to help select the best speaker for your application based on size requirements:

Part Number	Dimensions
SPKM.10.8.A	Ø10 x 3.5 mm
SPKM.15.8.A	Ø15 x 3.7 mm
SPKM.17.8.A	Ø17 x 4.4 mm
SPKM.20.8.A	Ø20 x 4.3 mm
SPKM.23.8.A	Ø23 x 6 mm
SPKM.28.8.A	Ø28 x 5.1 mm
SPKM.2030.8.A	30 x 20 x 5.1 mm
SPKM.2413.8.A	24 x 13 x 8.7 mm
SPKM.289.8.A	28 x 9 x 3.8 mm
SPKM.50.8.A	Ø50 x 8.3 mm



# 2. Specifications

	Electroacoustic
Sound Pressure Level	93 dB SPL (±3dB) @ 1000Hz (0 dB SPL= 20 $\mu$ Pa) Measuring Condition: 0.5W (Sinewave) @ 0.1 m measured with baffle
Impedance	8 $\Omega$ (±15%) @ 2 kHz with 1 V input signal and without baffle in place
Frequency Response	100 Hz – 10 kHz
Resonant Frequency	900 Hz (±20 %) Typical frequency @ 1 V
Nominal Input Power	800 milliwatts
Maximum Input Power	1 Watt
Distortion	Less than 10% @ 1 kHz, with input levels up to 2 V RMS
	Mechanical
Height	3.8 mm
Length	30 mm
Width	20 mm
Connector	Wire leads – AWG 32 (UL1571)
Material	PEI diaphragm with Neodymium Magnet, (without enclosure)
	Environmental
Temperature Range	Environmental -40°C to 80°C



	Reliability Testing	
High Tomporature Test	High Temp	+80°C (±2°C)
High Temperature Test	Duration	96 Hours
Low Temperature Test	Low Temp	-40°C (±2°C)
Low remperature rest	Duration	96 Hours
	High Temp	+75°C (±2°C)
	Low Temp	-40°C (±2°C)
Heat Shock Test	Changeover time	<30 Seconds
	Duration	1 Hour
	Cycle	100 Cycles
	Temp	+40°C (±2°C)
Humidity Test	Relative humidity	90 - 95 %
	Duration	96 Hours
	Temp	-40°C to +75°C
Temperature Cycle Test	Duration	45 minutes
remperature cycle rest	Temperature gradient	1°C to 3°C / minute
	Cycle	25 cycles
	Mounted with dummy set mass	100 g
Drop Test	Height	1 m
	Cycle	6 cycles
Load Test	White noise (EIA filter) for 96 h	ours @ 1 W (2.8 V) input power
Luau Test	White noise (EIA filter) for 1 minu	ute @ 1.2 W (3.25 V) input power

<sup>\*</sup> SPL (Sound Pressure Level) as specified did not deviate more than ±3 dB from initial value, with no significant damage after testing.

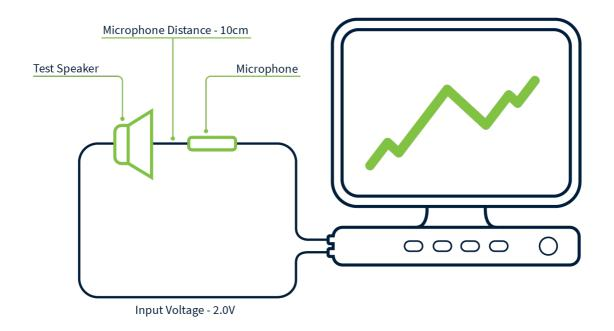


## 3. Speaker Mesurement Conditions

### 3.1 Conditions

Standard Test Fi	xture Conditions
Input Power	0.5W(2V)
Mode	TSR
Potentiometer Range	50dB
Sweep Time	0.5 seconds

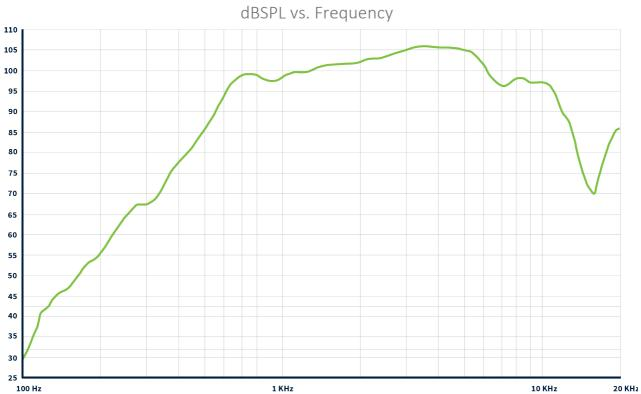
## 3.2 Measurement Fixture Diagram





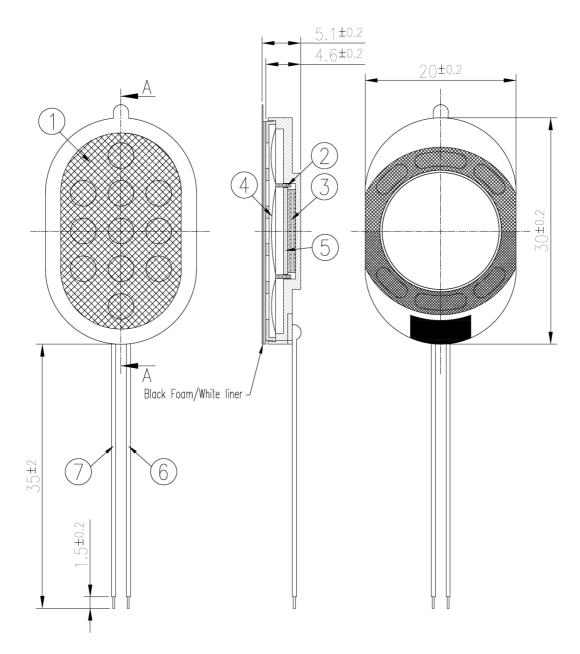
# 4. Speaker Characteristics







# 5. Mechanical Drawing (Units: mm)



	Name	Material	Finish	QTY
1	ø20x30mm Frame	PBT+Fe	Black+Zinc Plated—Blue White	1
2	8Ω Voice coil	Cu	Natural	1
3	ø11x1.0mm Magnet	Nd-Fe-B	Zinc Plated	1
4	19.2x29.2x38 $\mu$ Diaphragm	PEN	Natural	1
5	Gasket	T=1mm(Fe)	Zinc Plated—Blue White	1
6	UL1571 32AWG Lead wire	PVC	Black	1
7	UL1571 32AWG Lead wire	PVC	Red	1

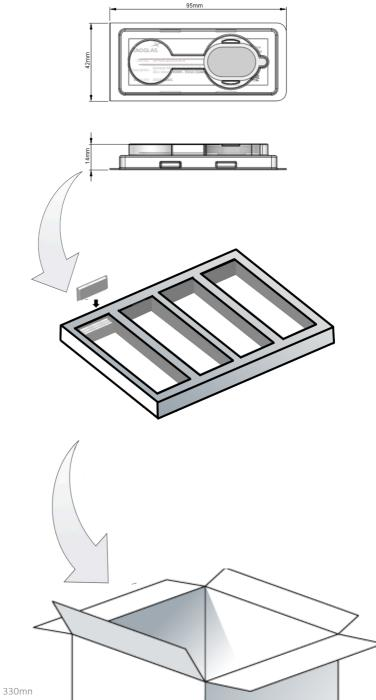


## 6. Packaging

1 pcs SPKM.2030.8.A per Blister Dimensions – 95 x 42 x 14mm

160 pcs SPKM.2030.8.A per EPE Tray 6 Trays SPKM.2030.8.A per Carton 7 pcs SPKM.2030.8.A per Layer Board

960 pcs SPKM.2030.8.A per Carton Dimensions – 560 x 450 x 330mm



560mm

450mm



#### Changelog for the datasheet

#### SPE-22-8-004 - SPKM.2030.8.A

Revision: D	
Date:	18-11-2022
Changes:	Mechanical Drawings Updated to Rev D02
Changes Made by:	Carlos Gomes

#### **Previous Revisions**

Revision: A	
Date:	18-02-2022
Changes:	
Changes Made by:	Jack Conroy

Revision: B	
Date:	17-05-2022
Changes:	Sound Pressure Level Updated
Changes Made by:	Paul Doyle

Revision: C	
Date:	15-08-2022
Changes:	Cover updated Introduction updated Specifications updated Reliability test updated
Changes Made by:	Carlos Gomes

		Specifications updated Reliability test updated
_	Changes Made by:	



www.taoglas.com

