



Ultra Low Capacitance ESD Protection

Voltage

3.3 V

Features

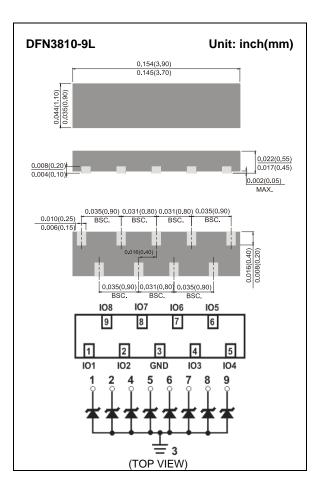
- IEC61000-4-2(ESD) : ±18kV Air, ±15kV Contact
- IEC61000-4-4(EFT) : 40A(5/50ns)
- IEC61000-4-5(Lightning) : 3A(8/20µS)
- Low leakage current, maximum of 50nA at rated voltage
- Ultra low capacitance
- Low clamping voltage
- Lead free in compliance with EU RoHS 2.0
- Green molding compound as per IEC 61249 standard

Mechanical Data

- Case: DFN3810-9L, Plastic
- Approx. Weight: 0.0002 ounces, 0.005 grams

Applications

- USB Type-C Interface
- HDMI Interface 2.0 version
- V-By-One Interface
- LVDS Interface
- Display Port Interface



Maximum Ratings

PARAMETER	SYMBOL	VALUE	UNITS	
ESD IEC61000-4-2(Air)		±18	kV	
ESD IEC61000-4-2(Contact)	V _{ESD}	±15		
Operating Junction Temperature Range	T _J	-55 to +150	°C	
Storage Temperature Range	T _{STG}	-55 to +150	°C	





Electrical Characteristics

PARAMETER	SYMBOL	TEST CONDITION	MIN.	TYP.	MAX.	UNITS
Reverse Stand-Off Voltage (Note 1)	V_{RWM}	-	-	-	3.3	V
Reverse Breakdown Voltage	V_{BR}	I _{BR} =1mA	4	-	-	V
Reverse Leakage Current	I _R	V _R =3.3V	-	-	50	nA
Clamping Voltage	V _{CL}	I _{PP} =1A, t _P =8/20μs	-	-	9	V
		I _{PP} =3A, t _P =8/20μs	-	-	13	V
Clamping Voltage TLP (Note 2)	V _{CL}	I _{PP} =8A, t _P =100ns	-	15	-	V
		I _{PP} =16A, t _P =100ns	-	22	-	V
Dynamic Resistance	R_{DYN}	t _P =100ns	-	0.88	-	Ω
Off State Junction Capacitance	CJ	0Vdc Bias f=1MHz, any I/O pins to GND	-	-	0.4	pF
		0Vdc Bias f=1MHz, Between any I/O pins	-	-	0.2	pF

Note:

- 1. A transient suppressor is selected according to the working peak reverse voltage(V_{RWM}), which should be equal to or greater than the DC or continuous peak operation voltage level.
- 2. Testing using Transmission Line Pulse (TLP) conditions: $Z0 = 50\Omega$, $t_P = 100$ ns.





TYPICAL CHARACTERISTIC CURVES

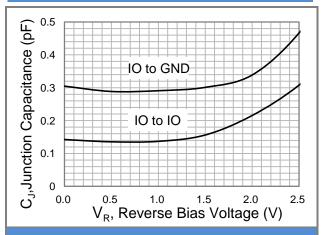


Fig.1 Typical Junction Capacitance

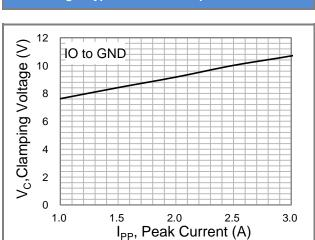


Fig.3 Typical Peak Clamping Voltage(8/20μs)

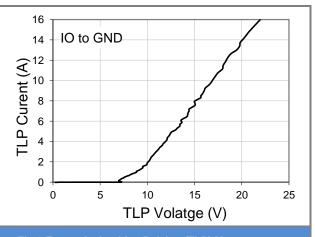


Fig.2 Transmission Line Pulsing (TLP) Measurement

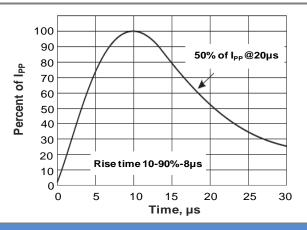


Fig.4 8/20μs Pulse Waveform

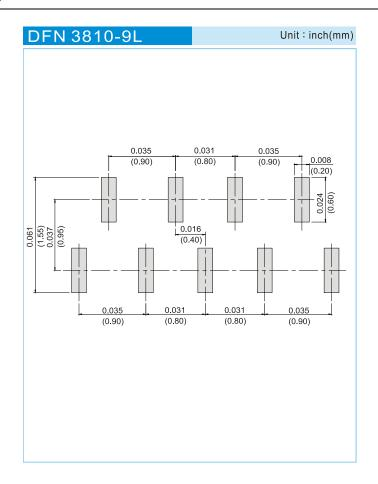




Part No Packing Code Version

Part No Packing Code	Package Type	Packing Type	Marking	Version
PE1403S8Q_R1_00001	DFN3810-9L	3K pcs / 7" reel	1403	Halogen free

Mounting Pad Layout



Notes: This pad layout is for reference purposes only.





Disclaimer

- Reproducing and modifying information of the document is prohibited without permission from Panjit International Inc..
- Panjit International Inc. reserves the rights to make changes of the content herein the document anytime without notification. Please refer to our website for the latest document.
- Panjit International Inc. disclaims any and all liability arising out of the application or use of any product including damages incidentally and consequentially occurred.
- Panjit International Inc. does not assume any and all implied warranties, including warranties of fitness for particular purpose, non-infringement and merchantability.
- Applications shown on the herein document are examples of standard use and operation. Customers are
 responsible in comprehending the suitable use in particular applications. Panjit International Inc. makes no
 representation or warranty that such applications will be suitable for the specified use without further testing or
 modification.
- The products shown herein are not designed and authorized for equipments requiring high level of reliability or relating to human life and for any applications concerning life-saving or life-sustaining, such as medical instruments, transportation equipment, aerospace machinery et cetera. Customers using or selling these products for use in such applications do so at their own risk and agree to fully indemnify Panjit International Inc. for any damages resulting from such improper use or sale.
- Since Panjit uses lot number as the tracking base, please provide the lot number for tracking when complaining.