SIEMENS

Data sheet

3RA2120-1AD23-0AP6



Fuseless motor starter Direct start 600VAC Size S0 1.1-1.6A 220/240VAC 50/60HZ screw connection For snapping onto 60 mm busbar systems Type of coordination 2 IQ = 150 KA Also full fills type Of coordination 1 1NO+1NC (contactor)

product brand name	SIRIUS		
product designation	non-fused motor starter 3RA2		
design of the product	direct starter		
manufacturer's article number			
of the supplied contactor	3RT2023-1AP60		
of the supplied circuit-breakers	3RV2011-1AA10		
 of the supplied busbar adapter 	8US1251-5NT10		
 of the supplied busbal adapted of the supplied link module 	3RA2921-1AA00		
General technical data			
size of the circuit-breaker	S00		
size of load feeder	SO		
product extension auxiliary switch	Yes		
insulation voltage with degree of pollution 3 at AC rated	690 V		
value	030 V		
degree of pollution	3		
surge voltage resistance rated value	6 kV		
shock resistance according to IEC 60068-2-27	6g / 11 ms		
mechanical service life (switching cycles) of contactor	10 000 000		
typical			
type of assignment	2		
Ambient conditions			
ambient temperature			
 during operation 	-20 +60 °C		
 during storage 	-50 +80 °C		
during transport	-55 +80 °C		
Main circuit			
number of poles for main current circuit	3		
design of the switching contact	electromechanical		
adjustable current response value current of the current-dependent overload release	1.1 1.6 A		
operating voltage			
 rated value 	690 V		
 at AC-3 rated value maximum 	690 V		
operating frequency rated value	50 60 Hz		
operational current at AC-3 at 400 V rated value	1.5 A		
operating power at AC-3			
 at 400 V rated value 	550 W		
• at 500 V rated value	550 W		
• at 690 V rated value	1 100 W		
Control circuit/ Control			

control supply voltage at AC• at 50 Hz rated value220 V• at 50 Hz rated value176 242 V• at 60 Hz rated value240 V• at 60 Hz rated value192 264 Vapparent holding power of magnet coil at AC7.2 VAInductive power factor with the holding power of the coil0.28Auxiliary circuit0.28number of NC contacts for auxiliary contacts1Protective and monitoring functions1trip classCLASS 10design of the overload releasethermal (bimetallic)response value current of instantaneous short-circuit trip unit20.8 AUL/CSA ratings1.6 A• at 480 V rated value1.3 Ayielded mechanical performance [hp] • for 3-phase AC motor - at 230 V rated value0.1 hp• for 3-phase AC motor0.1 hp	
 at 50 Hz rated value at 60 Hz rated value apparent holding power of magnet coil at AC 7.2 VA inductive power factor with the holding power of the coil Auxiliary circuit number of NC contacts for auxiliary contacts number of NC contacts for auxiliary contacts number of NO contacts for auxiliary contacts 1 Protective and monitoring functions trip class CLASS 10 design of the overload release thermal (bimetallic) response value current of instantaneous short-circuit trip unit UL/CSA ratings full-load current (FLA) for 3-phase AC motor at 480 V rated value A yielded mechanical performance [hp] for single-phase AC motor	
 at 60 Hz rated value at 60 Hz rated value 192 264 V apparent holding power of magnet coil at AC 7.2 VA inductive power factor with the holding power of the coil Auxiliary circuit number of NC contacts for auxiliary contacts number of NO contacts for auxiliary contacts 1 Protective and monitoring functions trip class CLASS 10 design of the overload release thermal (bimetallic) response value current of instantaneous short-circuit trip unit UL/CSA ratings full-load current (FLA) for 3-phase AC motor at 480 V rated value at 600 V rated value for single-phase AC motor at 600 V rated value for single-phase AC motor at 600 V rated value for single-phase AC motor or at 230 V rated value of or 3-phase AC motor 	
• at 60 Hz rated value 192 264 V apparent holding power of magnet coil at AC 7.2 VA inductive power factor with the holding power of the coil 0.28 Auxiliary circuit 0.28 number of NC contacts for auxiliary contacts 1 number of NO contacts for auxiliary contacts 1 Protective and monitoring functions 1 trip class CLASS 10 design of the overload release thermal (bimetallic) response value current of instantaneous short-circuit trip unit 20.8 A UL/CSA ratings 1.6 A • at 600 V rated value 1.3 A yielded mechanical performance [hp] • for single-phase AC motor • for single-phase AC motor 0.1 hp	
apparent holding power of magnet coil at AC 7.2 VA inductive power factor with the holding power of the coil 0.28 Auxiliary circuit 0.28 number of NC contacts for auxiliary contacts 1 number of NO contacts for auxiliary contacts 1 Protective and monitoring functions 1 trip class CLASS 10 design of the overload release thermal (bimetallic) response value current of instantaneous short-circuit trip unit 20.8 A UL/CSA ratings 1.6 A • at 480 V rated value 1.3 A yielded mechanical performance [hp] • for single-phase AC motor • at 230 V rated value 0.1 hp • for 3-phase AC motor 0.1 hp	
inductive power factor with the holding power of the coil 0.28 Auxiliary circuit 0.28 number of NC contacts for auxiliary contacts 1 number of NO contacts for auxiliary contacts 1 Protective and monitoring functions 1 trip class CLASS 10 design of the overload release thermal (bimetallic) response value current of instantaneous short-circuit trip unit 20.8 A UL/CSA ratings 1.6 A e at 600 V rated value 1.3 A yielded mechanical performance [hp] 0.1 hp e for 3-phase AC motor 0.1 hp	
coilAuxiliary circuitnumber of NC contacts for auxiliary contacts1number of NO contacts for auxiliary contacts1Protective and monitoring functions1trip classCLASS 10design of the overload releasethermal (bimetallic)response value current of instantaneous short-circuit trip unit20.8 AUL/CSA ratings1.6 Aé at 480 V rated value1.6 A• at 480 V rated value1.3 Ayielded mechanical performance [hp]0.1 hp• for single-phase AC motor0.1 hp	
Auxiliary circuit number of NC contacts for auxiliary contacts 1 number of NO contacts for auxiliary contacts 1 Protective and monitoring functions 1 trip class CLASS 10 design of the overload release thermal (bimetallic) response value current of instantaneous short-circuit trip unit 20.8 A UL/CSA ratings 1.6 A • at 480 V rated value 1.3 A yielded mechanical performance [hp] • for single-phase AC motor - at 230 V rated value 0.1 hp	
number of NC contacts for auxiliary contacts 1 number of NO contacts for auxiliary contacts 1 Protective and monitoring functions 1 trip class CLASS 10 design of the overload release thermal (bimetallic) response value current of instantaneous short-circuit trip unit 20.8 A UL/CSA ratings 1 full-load current (FLA) for 3-phase AC motor 1.6 A • at 480 V rated value 1.3 A yielded mechanical performance [hp] 0.1 hp • for 3-phase AC motor 0.1 hp	
number of NO contacts for auxiliary contacts1Protective and monitoring functionsCLASS 10trip classCLASS 10design of the overload releasethermal (bimetallic)response value current of instantaneous short-circuit trip unit20.8 AUL/CSA ratings1.6 Afull-load current (FLA) for 3-phase AC motor • at 480 V rated value1.6 Aout at 600 V rated value1.3 Ayielded mechanical performance [hp] • for single-phase AC motor - at 230 V rated value0.1 hp	
Protective and monitoring functions trip class CLASS 10 design of the overload release thermal (bimetallic) response value current of instantaneous short-circuit trip unit 20.8 A UL/CSA ratings 1.6 A • at 480 V rated value 1.6 A • at 600 V rated value 1.3 A yielded mechanical performance [hp] • for single-phase AC motor • for single-phase AC motor 0.1 hp • for 3-phase AC motor 0.1 hp	
trip classCLASS 10design of the overload releasethermal (bimetallic)response value current of instantaneous short-circuit trip unit20.8 AUL/CSA ratingsfull-load current (FLA) for 3-phase AC motor• at 480 V rated value1.6 A• at 600 V rated value1.3 Ayielded mechanical performance [hp]0.1 hp• for single-phase AC motor0.1 hp	
design of the overload release thermal (bimetallic) response value current of instantaneous short-circuit trip unit 20.8 A UL/CSA ratings 20.8 A full-load current (FLA) for 3-phase AC motor at 480 V rated value at 600 V rated value 1.6 A at 600 V rated value for single-phase AC motor for single-phase AC motor at 230 V rated value for 3-phase AC motor for 3-phase AC motor 	
response value current of instantaneous short-circuit trip unit 20.8 A UL/CSA ratings 1000000000000000000000000000000000000	
unit UL/CSA ratings full-load current (FLA) for 3-phase AC motor • at 480 V rated value 1.6 A 1.3 A yielded mechanical performance [hp] • for single-phase AC motor at 230 V rated value 0.1 hp • for 3-phase AC motor	
full-load current (FLA) for 3-phase AC motor • at 480 V rated value 1.6 A • at 600 V rated value 1.3 A yielded mechanical performance [hp] • for single-phase AC motor - at 230 V rated value 0.1 hp • for 3-phase AC motor 0.1 hp	
• at 480 V rated value 1.6 A • at 600 V rated value 1.3 A yielded mechanical performance [hp] • for single-phase AC motor - at 230 V rated value 0.1 hp • for 3-phase AC motor 0.1 hp	
at 600 V rated value 1.3 A ivielded mechanical performance [hp] o for single-phase AC motor — at 230 V rated value o for 3-phase AC motor	
yielded mechanical performance [hp] • for single-phase AC motor — at 230 V rated value 0.1 hp • for 3-phase AC motor	
for single-phase AC motor	
 — at 230 V rated value o for 3-phase AC motor 0.1 hp 	
• for 3-phase AC motor	
— at 460/480 V rated value 0.75 hp	
— at 575/600 V rated value 0.75 hp	
Short-circuit protection	
product function short circuit protection Yes	
design of the short-circuit trip magnetic	
conditional short-circuit current (Iq)	
at 400 V according to IEC 60947-4-1 rated value 153 000 A	
Installation/ mounting/ dimensions	
mounting position vertical	
fastening method for snapping onto 60 mm busbar systems	
height 260 mm	
width 45 mm	
depth 155 mm	
for grounded parts	
— forwards 10 mm	
— backwards 0 mm	
— upwards 30 mm	
— at the side 9 mm	
— downwards 10 mm	
• for live parts	
— forwards 10 mm	
— backwards 0 mm	
— upwards 30 mm	
— downwards 10 mm	
— at the side 9 mm	
Connections/ Terminals	
type of electrical connection for main current circuit screw-type terminals	
type of electrical connection for main current circuit screw-type terminals	
type of electrical connection for main current circuit screw-type terminals type of connectable conductor cross-sections screw-type terminals	
type of electrical connection for main current circuit screw-type terminals type of connectable conductor cross-sections • for main contacts stranded 1 10 mm², 2x (2.5 6 mm²) • at AWG cables for main contacts 2x (16 12), 2x (14 8) connectable conductor cross-section for main contacts 1 6 mm²	
type of electrical connection for main current circuit screw-type terminals type of connectable conductor cross-sections • for main contacts stranded 1 10 mm², 2x (2.5 6 mm²) • at AWG cables for main contacts 2x (16 12), 2x (14 8) connectable conductor cross-section for main contacts 1 6 mm²	
type of electrical connection for main current circuit screw-type terminals type of connectable conductor cross-sections • for main contacts stranded 1 10 mm², 2x (2.5 6 mm²) • at AWG cables for main contacts 2x (16 12), 2x (14 8) connectable conductor cross-section for main contacts 1 6 mm² stranded with core end processing 1 6 mm²	
type of electrical connection for main current circuitscrew-type terminalstype of connectable conductor cross-sections• for main contacts stranded1 10 mm², 2x (2.5 6 mm²)• at AWG cables for main contacts2x (16 12), 2x (14 8)connectable conductor cross-section for main contacts1 6 mm²	

according to SN 31920					
protection class IP on the front according to IEC 60529		IP20			
touch protection on the front according to IEC 60529		finger-safe, for vertical contact from the front			
Certificates/ approvals					
General Product Approval	For use in hazard ous locations		Declaration of Conformity	other	
Confirmation	(Ex)		CE EG-Konf	Confirmation	

Further information

Information- and Downloadcenter (Catalogs, Brochures,...)

https://www.siemens.com/ic10

Industry Mall (Online ordering system)

https://mall.industry.siemens.com/mall/en/en/Catalog/product?mlfb=3RA2120-1AD23-0AP6

Cax online generator

http://support.automation.siemens.com/WW/CAXorder/default.aspx?lang=en&mlfb=3RA2120-1AD23-0AP6

Service&Support (Manuals, Certificates, Characteristics, FAQs,...)

https://support.industry.siemens.com/cs/ww/en/ps/3RA2120-1AD23-0AP6

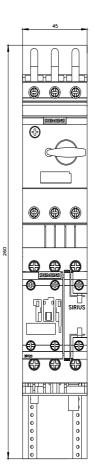
Image database (product images, 2D dimension drawings, 3D models, device circuit diagrams, EPLAN macros, ...) <u>http://www.automation.siemens.com/bilddb/cax_de.aspx?mlfb=3RA2120-1AD23-0AP6&lang=en</u>

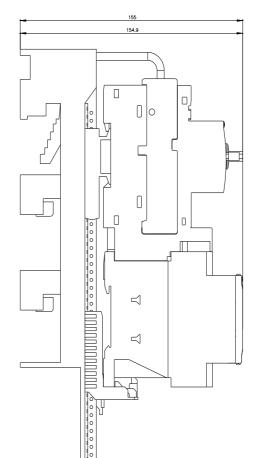
Characteristic: Tripping characteristics, I²t, Let-through current

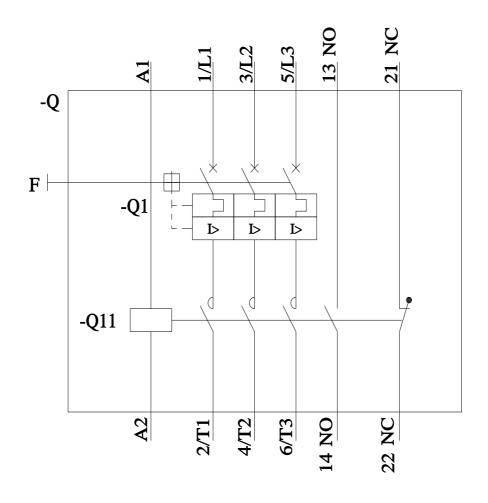
https://support.industry.siemens.com/cs/ww/en/ps/3RA2120-1AD23-0AP6/char

Further characteristics (e.g. electrical endurance, switching frequency)

http://www.automation.siemens.com/bilddb/index.aspx?view=Search&mlfb=3RA2120-1AD23-0AP6&objecttype=14&gridview=view1







last modified:

12/15/2020 🖸