

24 x 13 mm Miniature Speaker - 8 Ohm Part No: SPKM.2413.8.A

Description:

24 x 13mm Miniature Speaker - 8 Ohm 500mW RMS Compact design for integration in a wide range of products

Features:

8 Ohm Impedance Rated Input Power 500mW RMS Max Input Power 800mW peak High Sensitivity Dimensions: 24 x 13 x 8.5mm Connector: Wire Lead RoHS & Reach Compliant



1.	Introduction	
2.	Specifications	
3.	Speaker Measurement Conditions	6
4.	. Speaker Characteristics	
5.	Mechanical Drawing	8
6.	Packaging	9
	Changelog	10

Taoglas makes no warranties based on the accuracy or completeness of the contents of this document and reserves the right to make changes to specifications and product descriptions at any time without notice. Taoglas reserves all rights to this document and the information contained herein. Reproduction, use or disclosure to third parties without express permission is strictly prohibited.

Copyright © Taoglas Ltd.





1. Introduction



Featuring a compact design, enabling ease of integration in a wide range of electronics products, including IoT devices, with high levels of long-term reliability and best in class performance Taoglas products are known for.

Our 24 x 13mm Miniature Speaker offers a frequency response of 100 Hz - 10 kHz and high sensitivity, with 8 Ohm impedance and power handling of 0.5W RMS and 0.8W peak. Proven performance in demanding applications where the accurate reproduction of voice communications is required. Taoglas added miniature speakers to our product portfolio to provide both reliable connectivity and high-quality audio solutions from one trusted company.

Please contact your regional Taoglas customer support team for more information or installation guidelines.

The table below shows a guide to help select the best speaker for your application based on size requirements:

Part Number	Dimensions
SPKM.10.8.A	Ø10 x 3.5 mm
SPKM.15.8.A	Ø15 x 3.7 mm
SPKM.17.8.A	Ø17 x 4.4 mm
SPKM.20.8.A	Ø20 x 4.3 mm
SPKM.23.8.A	Ø23 x 6 mm
SPKM.28.8.A	Ø28 x 5.1 mm
SPKM.2030.8.A	30 x 20 x 5.1 mm
SPKM.2413.8.A	24 x 13 x 8.7 mm
SPKM.289.8.A	28 x 9 x 3.8 mm
SPKM.50.8.A	Ø50 x 8.3 mm





Specifications

Electroacoustic				
Sound Pressure Level	88 dB SPL (±3 dB) @1000Hz (0 dB SPL = 20μ Pa) Measuring Condition: 0.5W (Sine wave) @ 0.1m with baffle			
Impedance	8 Ω (±20%) @ 2 kHz with 1 V input signal and without baffle in place			
Frequency Response	100 Hz - 10 kHz			
Resonant Frequency	1000 Hz (±20 %) Typical frequency @ 1 V			
Nominal Input Power	500 milliwatts			
Maximum Input Power	800 milliwatts			
Distortion	Less than 15% @ 1KHz , with input levels up to 2.37 V RMS			
	Mechanical			
Height	8.5 mm			
-				
Length	28 mm			
-	28 mm 9 mm			
Length				
Length Width	9 mm			
Length Width Weight	9 mm 0.007 Kg			
Length Width Weight Connector	9 mm 0.007 Kg Wire leads – 32 AWG (UL1571)			
Length Width Weight Connector	9 mm 0.007 Kg Wire leads – 32 AWG (UL1571) PEI diaphragm with Neodymium Magnet, (without enclosure)			



Reliability Testing			
High Temperature Test	High Temp	+80°C (±2°C)	
nigh temperature rest	Duration	96 Hours	
Low Temperature Test	Low Temp	-40°C (±2°C)	
Low remperature rest	Duration	96 Hours	
	High Temp	+75°C (±2°C)	
	Low Temp	-40°C (±2°C)	
Heat Shock Test	Changeover time	<30 Seconds	
	Duration	1 Hour	
	Cycle	100 Cycles	
	Temp	+40°C (±2°C)	
Humidity Test	Relative humidity	90 ~ 95%	
	Duration	96 Hours	
	Temp	-40°C to +75°C	
Temperature Cycle Test	Duration	45 minutes	
Temperature Cycle Test	Temperature gradient	1°C to 3°C / minute	
	Cycle	25 cycles	
	Mounted with dummy set mass	100 g	
Drop Test	Height	1 m	
	Cycle	6 cycles	
Load Test	White noise (EIA filter) for 96 hours @ 0.65W (2.37 V) input power		
LUdu Test	White noise (EIA filter) for 1 minute @ 0.93W (2.83 V) input power		

* SPL (Sound Pressure Level) as specified did not deviate more than ±3 dB from initial value, with no significant damage after testing.

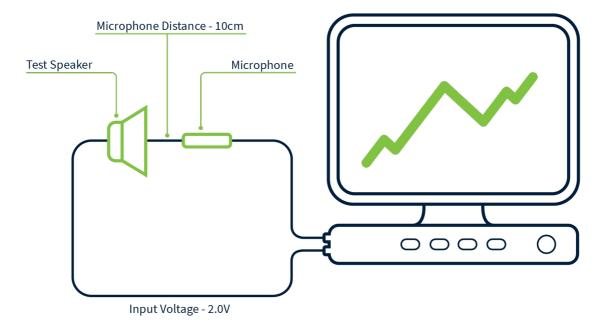






Standard Test Fixture Conditions			
Input Power	0.5W(2V)		
Mode	TSR		
Potentiometer Range	50dB		
Sweep Time	0.5 seconds		

3.2 Measurement Fixture Diagram

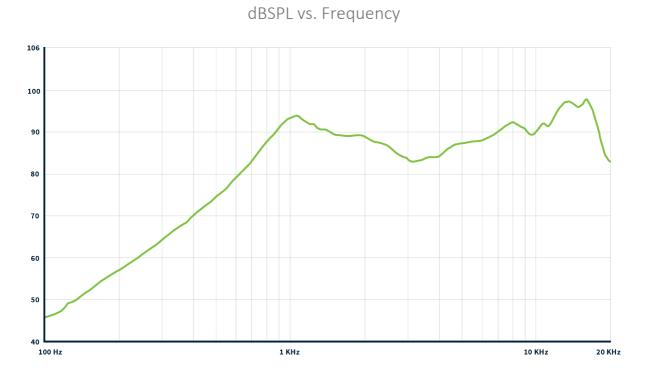






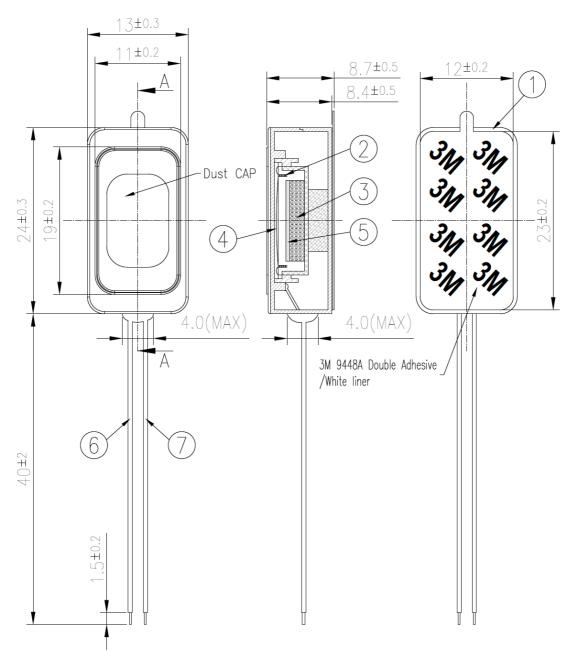
Speaker Characteristics







Mechanical Drawing (Units: mm)



	Name	Material	Finish	QTY
1	24x13x8.4mm Frame	ABS+Fe	Black+Zinc Plated—Blue White	1
2	11.2x7.2x1.2mm 8Ω Voice coil	Cu	Natural	1
3	10.5x6.5x0.9mm Magnet	Nd-Fe-B	Zinc Plated	1
4	14.2x9.2mm Diaphragm	PEN	Natural	1
5	Gasket	T=1mm(Fe)	Zinc Plated—Blue White	1
6	UL1571 32AWG Lead wire	PVC	Black	1
7	UL1571 32AWG Lead wire	PVC	Red	1

5.



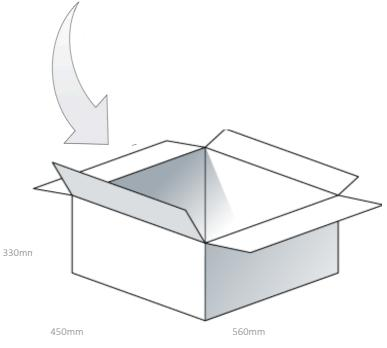
6. Packaging

1 pcs SPKM.2413.8.A per Blister Dimensions – 95 x 42 x 17mm

160 pcs SPKM.2413.8.A per EPE Tray 6 Trays SPKM.2413.8.A per Carton 7 pcs SPKM.2413.8.A per Layer Board

95 m n

960 pcs SPKM.2413.8.A per Carton Dimensions – 560 x 450 x 330mm



SPE-22-8-003-D



Changelog for the datasheet

SPE-22-8-003 - SPKM.2413.8.A

	Revision: D		
Date:	18-11-2022		
Changes:	Mechanical Drawings Updated to Rev D02		
Changes Made by:	Carlos Gomes		

Previous Revisions

Revision: A		Revision: B	Revision: B	
Date:	18-02-2022	Date	17-05-2022	
Changes:		Changes	Electroacoustic and Mechanical Specs Updated	
Changes Made by:	Jack Conroy	Changes Made by	Paul Doyle	

Revision: C		
Date:	15-08-2022	
Changes:	Cover updated Introduction updated Specifications updated Reliability test updated Speaker measurement conditions updated	
Changes Made by:	Carlos Gomes	



www.taoglas.com