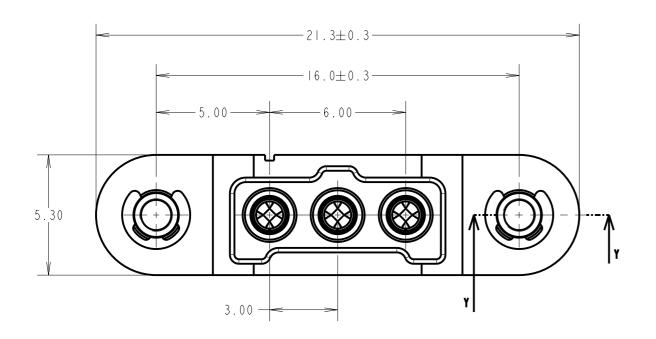
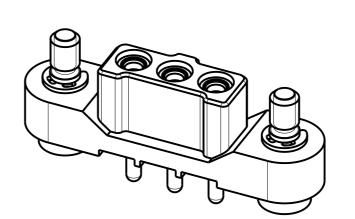
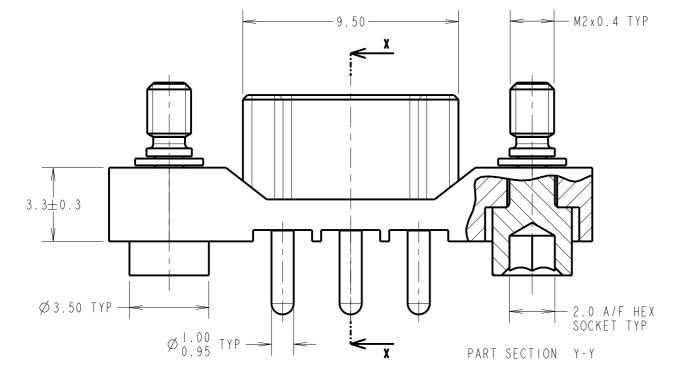
Customer Information Sheet

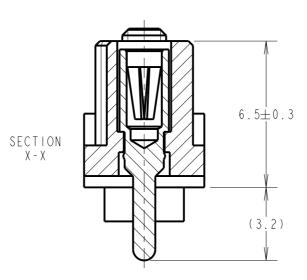
NOT TO SCALE DRAWING No.: M300-FVI0345F2 THIRD ANGLE PROJECTION ALL DIMENSIONS IN mm

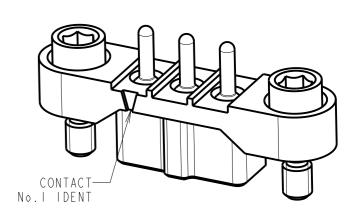




SPECIFICATIONS: MATERIAL: HOUSING = GLASS-FILLED PA46 UL94V-0, GREEN CONTACT CLIP = BERYLLIUM COPPER CONTACT SHELL = BRASS JACKSCREW, CIRCLIP = STAINLESS STEEL FINISH (ALL OVER NICKEL): 0.10/0.17μm GOLD CLIP, 0.25/0.30μm GOLD SHELL PACKING: FOR COMPLETE SPECIFICATION, SEE COMPONENT SPECIFICATION CO48XX (LATEST ISSUE)







MGP	2	10.11.22	32021
NAME	ISS.	DATE	CN/CO
APPROVED: MGP			
CHECKED: RTP			
DRAWN: MARK G PLESTED			
CUSTOMER REF.:			
ASSEMBLY DRG:			

ALL TOLERANCES ± 0.05 **-** 5.00 Ø 3.70 TYP 3.00 -Ø1.30 TYP

RECOMMENDED PCB LAYOUT

www.harwin.com

technical@harwin.com

THIS DRAWING AND ANY
INFORMATION OR DESCRIPTIVE
MATTER SET OUT HEREON ARE
CONFIDENTIAL AND COPYRIGHT
PROPERTY OF THE HARWIN
GROUP AND MUST NOT BE
DISCLOSED, LOANED, COPIED
OR USED FOR MANUFACTURING,
TENDERING OR FOR ANY
OTHER PURPOSE WITHOUT
THEIR WRITTEN PERMISSION.

TOLERANCES X. = ±1mm X.X = ±0.50mn X.XX = ±0.20mn

UNLESS STATED

X.XXX = ±0.01mn FINISH: ANGLES = $\pm 5^{\circ}$ S/AREA:

MATERIAL: SEE ABOVE

SEE ABOVE

TITLE: Imm POWER CONNECTOR SIL VERTICAL PC TAIL FEMALE ASSEMBLY

DRAWING NUMBER:

M300-FVI0345F2