

Multilayer Directional Coupler

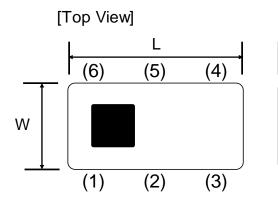
For 1427-5950MHz

HHM Series 1.0x0.5mm [EIA 0402] TYPE



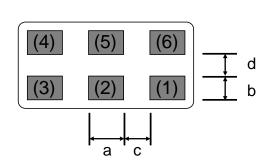
HHM2955A1

SHAPES AND DIMENSIONS



[Bottom View]

Т



Dimensions (mm)

L	W	T	а	b	С	d
1.00	0.50	0.50	0.18	0.125	0.20	0.20
+/-0.05	+/-0.05	Max	+/-0.05	+/-0.05	+/-0.05	+/-0.05

Terminal functions

(1)	Output		
(2)	GND		
(3)	Input		

(4)	Coupling Port		
(5)	GND		
(6)	50ohm Termination		

TERMINATION FINISH

Material	
Au plate	

HHM2955A1

ELECTRICAL CHARACTERIST (Measurement)

Parameter	Frequency (MHz			TDK Spec		
Farameter				Min.	Тур.	Max.
Coupling(dB)	1427	to	2700	23.0	25.8	28.0
	3400	to	3800	23.0	23.6	28.0
	5150	to	5950	23.0	24.7	28.0
Isolation(dB)	1427	to	2700	40	45.4	-
	3400	to	3800	40	47.8	-
	5150	to	5950	40	42.7	-
Directivity(dB)	1427	to	2700	15	20.7	-
	3400	to	3800	15	24.2	-
	5150	to	5950	15	18.0	-
Insertion Loss(dB)	1427	to	5950	-	0.05	0.20
Return Loss(dB)	1427	to	5950	10	25.0	-
Insertion Loss of Sub Line(dB)	1427	to	5950	-	0.47	1.00
Return Loss of Sub Line(dB)	1427	to	5950	10	19.4	-
Characteristic Impedance (ohm)				50	(Nomii	nal)

Ta = +25+/-5°C

MAXIMUM RATINGS

Parameter			Spec	Conditions
Farameter	Min.	Max.	Conditions	
Operating temperature (°C)	–40 to -	+90 °C		
Storage temperature (°C)			+90 °C	
Power Handling (W)			3	CW
Human Body Model : HBM	@Each Port (V)	-1000	1000	100pF / 1500ohm
Machine Model : MM	@Each Port (V)	-150	150	200pF / 0ohm
Charged Device Model : CDM	@Each Port (V)	-500	500	Relative humidity : 51%RH max

Ambient temperature : +25+/-5°C

HHM2955A1

FREQUENCY CHARACTERISTICS Coupling -10 -15 Coupling[dB] -20 -25 -30 -35 1000 3000 5000 7000 9000 Frequency[MHz] Isolation 0.0 -10.0 Isolation[dB] -20.0 -30.0 -40.0 -50.0 -60.0 -70.0 1000 3000 5000 7000 9000 Frequency[MHz] Directivity 0.0 -5.0 [solation[dB] -10.0 -15.0 -20.0 -25.0 -30.0 -35.0 -40.0 1000 3000 5000 7000 9000

Frequency[MHz]

Frequency	
1427 MHz	-27.6 dB
2700 MHz	-24.0 dB
3400 MHz	-23.6 dB
3800 MHz	-23.6 dB
5150 MHz	-24.9 dB
5950 MHz	-24.5 dB

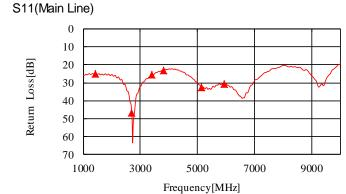
Frequency	
1427 MHz	-54.2 dB
2700 MHz	-45.1 dB
3400 MHz	-47.8 dB
3800 MHz	-52.3 dB
5150 MHz	-43.3 dB
5950 MHz	-43.0 dB

Frequency	
1427 MHz	-26.6 dB
2700 MHz	-21.1 dB
3400 MHz	-24.2 dB
3800 MHz	-28.8 dB
5150 MHz	-18.3 dB
5950 MHz	-18.5 dB

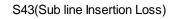
HHM2955A1

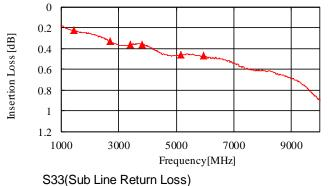
FREQUENCY CHARACTERISTICS

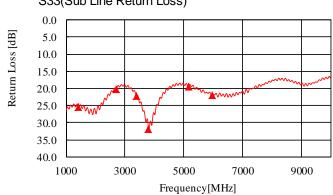
Frequency	
1427 MHz	0.04 dB
2700 MHz	0.02 dB
3400 MHz	0.05 dB
3800 MHz	0.05 dB
5150 MHz	0.02 dB
5950 MHz	0.03 dB



-	
Frequency	
1427 MHz	25.0 dB
2700 MHz	46.5 dB
3400 MHz	25.4 dB
3800 MHz	23.1 dB
5150 MHz	32.5 dB
5950 MHz	30.8 dB





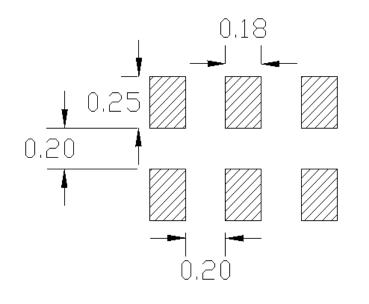


Frequency	
1427 MHz	0.22 dB
2700 MHz	0.33 dB
3400 MHz	0.36 dB
3800 MHz	0.36 dB
5150 MHz	0.46 dB
5950 MHz	0.47 dB

Frequency	
1427 MHz	25.5 dB
2700 MHz	20.3 dB
3400 MHz	22.1 dB
3800 MHz	31.9 dB
5150 MHz	19.4 dB
5950 MHz	22.1 dB

HHM2955A1

RECOMMENDED LAND PATTERN



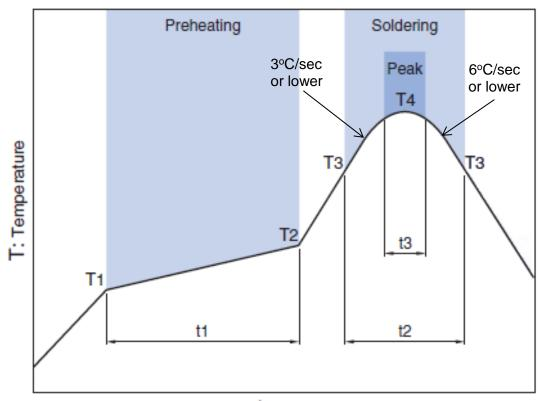
unit : mm

ENVIRONMENT INFORMATION

RoHS Statement RoHS Compliance

HHM2955A1

RECOMMENDED REFLOW PROFILE





Preheating		Soldering				
Freneating		Critical zone (T3 to T4)		Peak		
Те	mp.	Time	Temp.	Time	Temp.	Time
T1	T2	t1	Т3	t2	Τ4	t3 *
150°C	200°C	60 to 120sec	217°C	60 to 120sec	240 to 260°C	30 sec Max

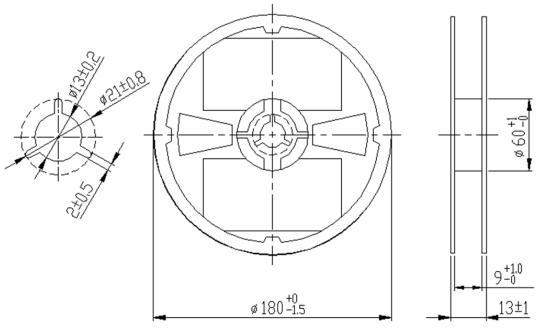
 * t3 : Time within 5°C of actual peak temperature The maximum number of reflow is 3.

Note: Lead free solder is recommended. Recommended solder is Sn-3.0Ag-0.5Cu. (M705 by Senju Metal Industry)

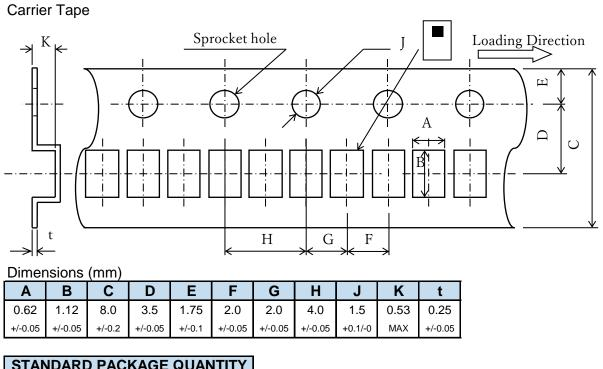
HHM2955A1

PACKAGING STYLE

Reel Dimensions



Dimensions in mm



STANDARD PACKAGE QUANTITY		
(pieces/reel)		
10,000		

REMINDERS FOR USING THESE PRODUCTS

Before using these products, be sure to request the delivery specifications.

SAFETY REMINDERS

Please pay sufficient attention to the warnings for safe designing when using these products.

▲ REMINDERS

The products listed on this catalog are intended for use in general electronic equipment (AV equipment, telecommunications equipment, home appliances, amusement equipment, computer equipment, personal equipment, office equipment, measurement equipment, industrial robots) under a normal operation and use condition.

The products are not designed or warranted to meet the requirements of the applications listed below, whose performance and/or quality require a more stringent level of safety or reliability, or whose failure, malfunction or trouble could cause serious damage to society, person or property.

Please understand that we are not responsible for any damage or liability caused by use of the products in any of the applications below or for any other use exceeding the range or conditions set forth in this catalog.

- (1) Aerospace/Aviation equipment
- (2) Transportation equipment (cars, electric trains, ships, etc.)
- (3) Medical equipment
- (4) Power-generation control equipment
- (5) Atomic energy-related equipment
- (6) Seabed equipment
- (7) Transportation control equipment

- (8) Public information-processing equipment
- (9) Military equipment
- (10) Electric heating apparatus, burning equipment
- (11) Disaster prevention/crime prevention equipment
- (12) Safety equipment
- (13) Other applications that are not considered general-purpose applications

When using this product in general-purpose applications, you are kindly requested to take into consideration securing protection circuit/ equipment or providing backup circuits, etc., to ensure higher safety.

• All specifications are subject to change without notice.

[•] Before using these products, be sure to request the delivery specifications.