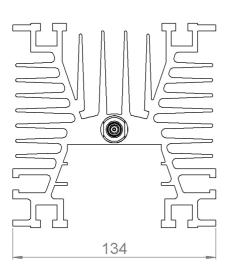
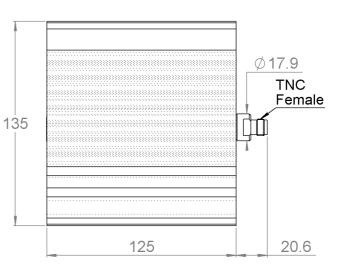


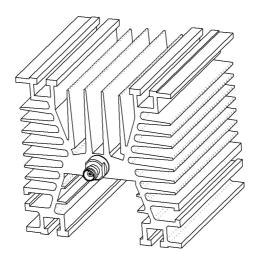


TNC FEMALE COAXIAL TERMINATION 6 GHZ 150W

PAGE 1/2 ISSUE 12-08-20C SERIES TERMINATION PART NUMBER R404783000







All dimensions are in mm. Tolerances according ISO 2768 m-H



COMPONENTS	MATERIALS	PLATING (μm)
Body Center contact	STAINLESS STEEL BERYLLIUM COPPER	PASSIVATED GOLD 0.5 OVER NICKEL PHOSPHORUS 2
Outer contact		
Insulator	PTFE	
Gasket		
Substrate	ALUMINIUM NITRIDE	
Resistor	THICK FILM	
Others parts	ALUMINIUM	BLACK ANODIZATION
Center contact Outer contact Insulator Gasket Substrate Resistor	BERYLLIUM COPPER PTFE ALUMINIUM NITRIDE THICK FILM	GOLD 0.5 OVER NICKEL PHOSPHORUS 2





TNC FEMALE COAXIAL TERMINATION 6 GHZ 150W

PAGE 2/2	ISSUE 12-08-20C	SERIES TERMINATION	PART NUMBER R404783000
-----------------	------------------------	-----------------------	-------------------------------

ELECTRICAL CHARACTERISTICS

Frequency (GHz)	DC - 3	3 - 6
V.S.W.R (≤)	1.20	1.40

	GHz
50	Ω
50	Ω ± 5%
2000	W
150	W (Free Air Cooled)
	W (Conduction Cooled)
	50 2000

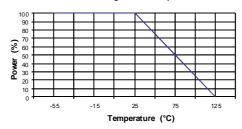
MECHANICAL CHARACTERISTICS

Connectors	TNC	Female	MIL C39012
Weight	1891,5 g		

ENVIRONMENTAL CHARACTERISTICS

Operating temperature range	-55/+125	°C
Storage temperature range	-55/+125	°C

Power derating Versus temperature



SPECIFICATION

OTHER CHARACTERISTICS

MOUNTED WITH VERTICAL COOLING FINS AND NATURAL CONVECTION