Contact Dimensions:
558-90 Degree Bend (Code 541 Contacts)
See Sheet 2 for Contact Code 555, 556, 558, 559, 560 Dimensions

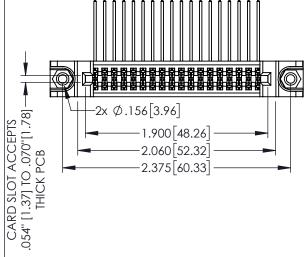


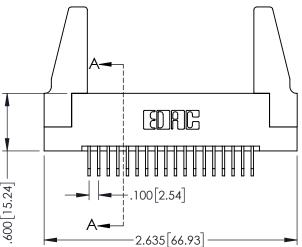
160[4.06] POINT OF CONTACT

SECTION A-A

200 [5.08]

330[8.38] CARD SLOT





345/395 SERIES CARD EDGE CONNECTOR PART NUMBER: 395-036-558-288

YOUR CONNECTION TO QUALITY & SERVICE

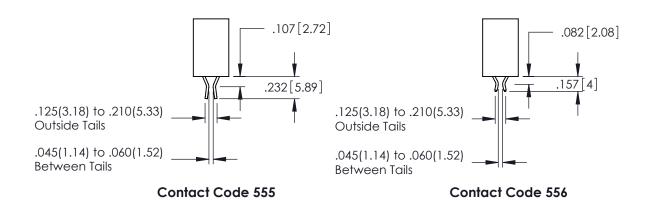
	ACAD REFERENCE NO. 345-ENG-MASTER			
	DRAWN: R.STA.MONICA	DATE:MAY.16/2	017	
	CHECKED:	DATE:		
	SCALE: 1:1	SHEET 1 OF	2	
0	DRAWING NUMBER	ISSI	JE	
	345 ENC MASTED			

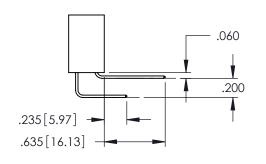
345-ENG-MASTER

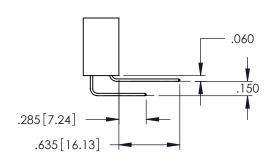
INSULATOR MATERIAL: THERMOPLASTIC PBT BLACK, UL 94V-0

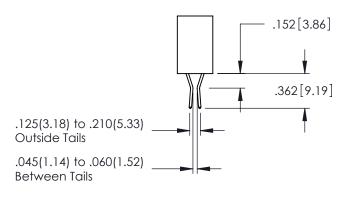
CONTACT MATERIAL; COPPER TIN ALLOY

CONTACT PLATING: GOLD ON THE MATING AREA, TIN PLATING ON THE CONTACT TAILS, NICKEL UNDERPLATE









Contact Code 558

Contact Code 559

Contact Code 560

INSULATOR MATERIAL: THERMOPLASTIC POLYESTER, UL 94V-0 DAP MATERIAL AVAILABLE UPON REQUEST

CONTACT MATERIAL; COPPER ALLOY CONTACT PLATING: GOLD ON THE MATING AREA, TIN PLATING ON THE CONTACT TAILS, NICKEL UNDERPLATE

345/395 SERIES CARD EDGE CONNECTOR CONTACT CODE 555,556,558,559,560 DIMENSIONS

YOUR CONNECTION TO QUALITY & SERVICE

	ACAD REFERENCE NO. 345-ENG-MASTER			
:	DRAWN: R.S	TA.MONICA	DATE:MA	AY.16/2017
J	CHECKED:		DATE:	
,	SCALE:	1:1	SHEET	2 OF 2
ED	DRAWING N	NUMBER		ISSUE

345-ENG-MASTER