
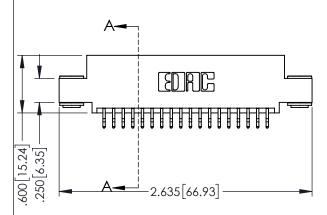
Contact Dimensions: 556-Extender Board Bend (Code 520 Contacts) See Sheet 2 for Contact Code 555, 556, 558, 559, 560 Dimensions



1





345/395 SERIES CARD EDGE CONNECTOR PART NUMBER: 395-036-556-503

YOUR CONNECTION TO QUALITY & SERVICE

CHECKED:		DATE:	
SCALE:	1:1	SHEET '	OF 2
DRAWING NUMBER			ISSUE
345-	1		

DRAWN: R.STA.MONICA

INSULATOR MATERIAL: THERMOPLASTIC PBT BLACK, UL 94V-0

CONTACT MATERIAL; COPPER TIN ALLOY

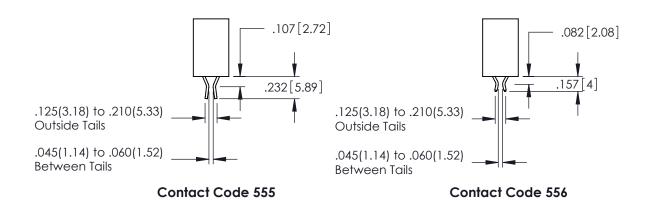
CONTACT PLATING: GOLD ON THE MATING AREA, TIN PLATING ON THE CONTACT TAILS, NICKEL UNDERPLATE

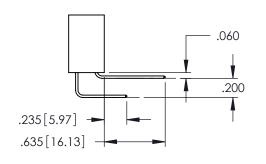
.330[8.38] CARD SLOT 160[4.06] POINT OF CONTACT

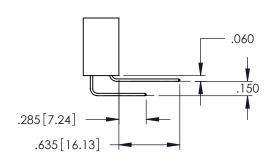
SECTION A-A

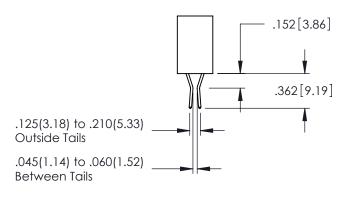
345-ENG-MASTER

DATE:MAY.16/2017









Contact Code 558

Contact Code 559

Contact Code 560

INSULATOR MATERIAL: THERMOPLASTIC POLYESTER, UL 94V-0 DAP MATERIAL AVAILABLE UPON REQUEST

CONTACT MATERIAL; COPPER ALLOY CONTACT PLATING: GOLD ON THE MATING AREA, TIN PLATING ON THE CONTACT TAILS, NICKEL UNDERPLATE

345/395 SERIES CARD EDGE CONNECTOR CONTACT CODE 555,556,558,559,560 DIMENSIONS

YOUR CONNECTION TO QUALITY & SERVICE

	ACAD REFERENCE NO. 345-ENG-MASTER				
S	DRAWN: R.STA.MONICA		DATE:MAY.16/2017		
	CHECKED:		DATE:		
,	SCALE:	1:1	SHEET	2 OF 2	
ED	DRAWING NUMBER		ISSUE		

345-ENG-MASTER