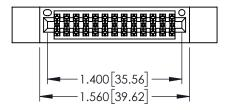
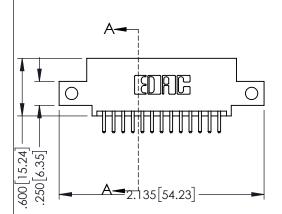
Contact Dimensions: 520-P.C. Tail .030x.018(0.76x0.46) - Tail LG=.175(4.45) .100 (2.54) Contact Spacing x .200 (5.08) Row Spacing



1





345/395 SERIES CARD EDGE CONNECTOR PART NUMBER: 395-026-520-512

YOUR CONNECTION TO QUALITY & SERVICE

	CHECKED:	DATE:	
	SCALE: 1:1	SHEET 1	1 OF 2
)	DRAWING NUMBER		ISSUE
	345-ENG-MASTER		1

DRAWN: R.STA.MONICA

345-ENG-MASTER

DATE:MAY.16/2017

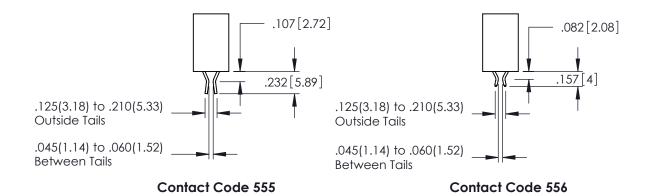
INSULATOR MATERIAL: THERMOPLASTIC PBT BLACK, UL 94V-0

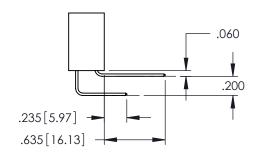
CONTACT MATERIAL; COPPER TIN ALLOY

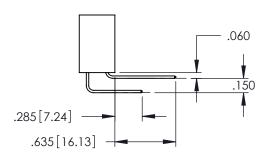
CONTACT PLATING: GOLD ON THE MATING AREA, TIN PLATING ON THE CONTACT TAILS, NICKEL UNDERPLATE

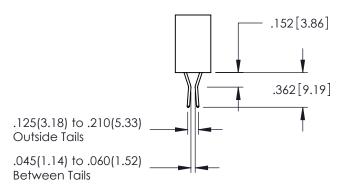
..330[8.38] CARD SLOT .160[4.06] POINT OF CONTACT .175 4.45 **SECTION A-A**











Contact Code 558

Contact Code 559

Contact Code 560

INSULATOR MATERIAL: THERMOPLASTIC POLYESTER, UL 94V-0

DAP MATERIAL AVAILABLE UPON REQUEST

CONTACT MATERIAL; COPPER ALLOY CONTACT PLATING: GOLD ON THE MATING AREA, TIN PLATING ON THE CONTACT TAILS, NICKEL UNDERPLATE

345/395 SERIES CARD EDGE CONNECTOR CONTACT CODE 555,556,558,559,560 DIMENSIONS

YOUR CONNECTION TO QUALITY & SERVICE

	ACAD REFERENCE NO. 345-ENG-MASTER		
2	DRAWN: R.STA.MONICA	DATE:MAY.16/2017	
J	CHECKED:	DATE:	
)	SCALE: 1:1	SHEET 2 OF 2	
ED	DRAWING NUMBER	ISSUE	

345-ENG-MASTER