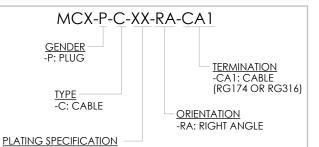
REVISION M

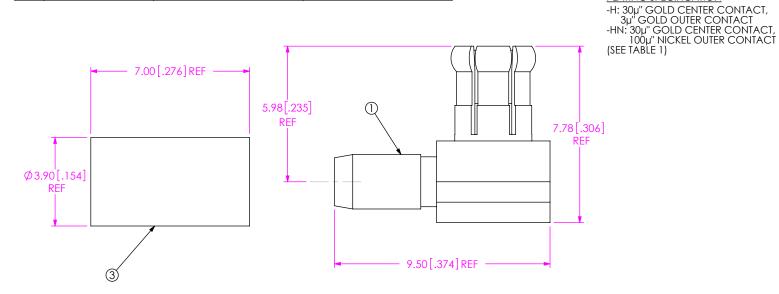
Pb THIS PRODUCT MANUFACTURED WITH LEAD-FREE PROCESSING

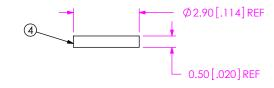
DESIGNED & DIMENSIONED IN MILLIMETERS[INCHES]

DO NOT	
SCALE FROM	
THIS PRINT	

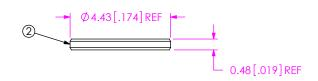
TABLE 1				
ITEM	COMPONENT	-H	-HN	
1	SUB ASSEMBLY	SUB-MCX-P-C-H-RA-CA1	SUB-MCX-P-C-HN-RA-CA1	
2	CAP	MCX-CAP-001-F	MCX-CAP-001-N	
3	FERRULE	MCX-FER-002-F	MCX-FER-002-N	
4	INSULATOR	MCX-INS-001	MCX-INS-001	











NOTES:

- 1. REPRESENTS A CRITICAL DIMENSION.
- 2. CENTER CONTACT PUSHOUT FORCE: 26.69 N [6LB] MIN
- 3. NOTE DELETED.
- 4. NOTE DELETED.
- 5. PRODUCT TO BE PACKAGED PER PACKAGING STANDARD CO-RF-WI-3040-M.
- 6. NOTE DELETED.
- 7. NOTE DELETED.
- 8. NOTE DELETED.

c:\enterprisevault\DWG\MISC\MKTG\MCX-P-C-XX-RA-CA1-MKT.SLDDRW

UNLESS OTHERWISE SPECIFIED, DIMENSIONS ARE IN MILLIMETERS [INCHES]. TOLERANCES ARE:

DECIMALS ANGLES
.X: ±0.3 [.01] 5°
.XX: ±0.13 [.005]
.XXX: ±0.051 [.0020]

THIS DOCUMENT CONTANS CONFIDENTIA. AND PROPRIETARY INFORMATION AND ALL DESIGN, MANUFACTURING, REPRODUCTION, USE, PATTEVT RIGHTS AND SALES RIGHTS ARE DERESSY RESERVED SYMMEZ, INC. THIS DOCUMENT SHALL NOT BE DESCUSED, IN WHOSE OF PART, TO ANY UNAUTHORIZE PERSON OR ENTITY NOR REPRODUCED, TRANSFERRED OR INCOPROPATED IN ANY OTHER PROJECT IN ANY MANURER WITHOUT THE EXPRESS WRITTER CONSENS OF SAMTER, INC.

SHEET SCALE: 1:0.166667

PROPRIETARY NOTE

DO NOT SCALE DRAWING

SHELL, FERRULE, CAP: BRASS

PIN: BRASS INSULATOR: PTFE



520 PARK EAST BLVD, NEW ALBANY, IN 47150 PHONE: 812-944-6733 FAX: 812-948-5047 e-Mail info@SAMTEC.com code 55322

DESCRIPTION:

MCX RIGHT ANGLE CABLE PLUG, RG174 & RG316- 50 OHM

G. NO.

MCX-P-C-XX-RA-CA1

BY: R MUSSER 02/06/2008

02/06/2008 | SHEET 1 OF 2

