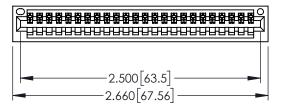
Contact Dimensions: 523-P.C. Tail .025 Sq.(0.64 Sq.) - Tail LG=.390(9.91) .100 (2.54) Contact Spacing x .200 (5.08) Row Spacing

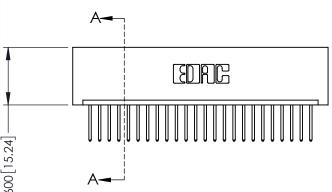


..330[8.38] CARD SLOT .160[4.06] POINT OF CONTACT

50 [3.81]

1





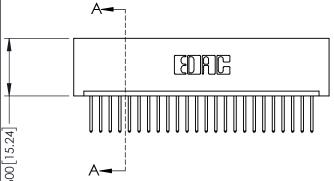
345/395 SERIES CARD EDGE CONNECTOR PART NUMBER: 395-024-523-101

YOUR CONNECTION TO QUALITY & SERVICE

	DRAWN: R.STA.MONICA		DATE:MAY.16/2017	
	CHECKED:		DATE:	
S S	SCALE: 1:1		SHEET 1	I OF 2
IED	DRAWING NUMBER		ISSUE	
JS	345-ENG-MASTER			1

**SECTION A-A** 

ACAD REFERENCE NO. 345-ENG-MASTER



INSULATOR MATERIAL: THERMOPLASTIC PBT BLACK, UL 94V-0 CONTACT MATERIAL; COPPER TIN ALLOY

CONTACT PLATING: GOLD ON THE MATING AREA, TIN PLATING ON THE CONTACT TAILS, NICKEL UNDERPLATE











**Contact Code 558** 

Contact Code 559

Contact Code 560

INSULATOR MATERIAL: THERMOPLASTIC POLYESTER, UL 94V-0

DAP MATERIAL AVAILABLE UPON REQUEST

CONTACT MATERIAL; COPPER ALLOY CONTACT PLATING: GOLD ON THE MATING AREA, TIN PLATING ON THE CONTACT TAILS, NICKEL UNDERPLATE

345/395 SERIES CARD EDGE CONNECTOR CONTACT CODE 555,556,558,559,560 DIMENSIONS

YOUR CONNECTION TO QUALITY & SERVICE

ACAD REFERENCE NO. 345-ENG-MASTER DATE:MAY.16/2017 DRAWN: R.STA.MONICA 1:1 SHEET 2 OF 2

345-ENG-MASTER