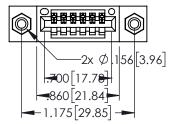
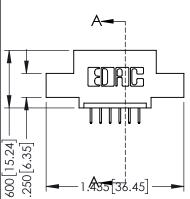
Contact Dimensions: 524-P.C. Tail .018 Sq.(0.46 Sq.) - Tail LG=.175(4.45) .100 (2.54) Contact Spacing x .200 (5.08) Row Spacing

..330[8.38] CARD SLOT .160[4.06] POINT OF CONTACT

1





345/395 SERIES CARD EDGE CONNECTOR PART NUMBER: 395-006-524-408

YOUR CONNECTION TO QUALITY & SERVICE

	CHECKED:		DATE:	
	SCALE: 1:1		SHEET 1	OF 2
D	DRAWING NUMBER			ISSUE
	345-ENG-MASTER			1

DRAWN: R.STA.MONICA

SECTION A-A

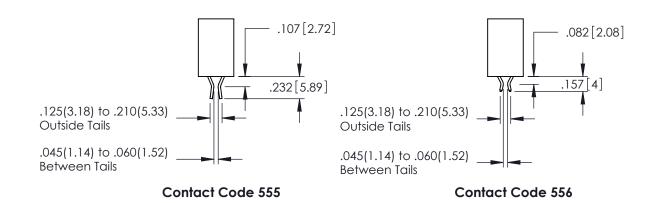
345-ENG-MASTER

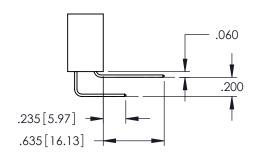
DATE:MAY.16/2017

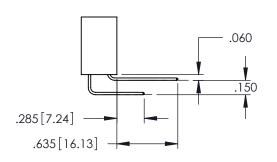


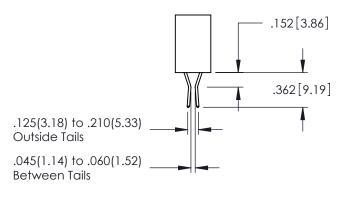
INSULATOR MATERIAL: THERMOPLASTIC PBT BLACK, UL 94V-0 CONTACT MATERIAL; COPPER TIN ALLOY

CONTACT PLATING: GOLD ON THE MATING AREA, TIN PLATING ON THE CONTACT TAILS, NICKEL UNDERPLATE









Contact Code 558

Contact Code 559

Contact Code 560

- INSULATOR MATERIAL: THERMOPLASTIC POLYESTER, UL 94V-0 DAP MATERIAL AVAILABLE UPON REQUEST
- CONTACT MATERIAL; COPPER ALLOY CONTACT PLATING: GOLD ON THE MATING AREA, TIN PLATING

345/395 SERIES CARD EDGE CONNECTOR

ACAD REFERENCE NO. 345-ENG-MASTER DATE:MAY.16/2017 DRAWN: R.STA.MONICA CONTACT CODE 555,556,558,559,560 DIMENSIONS 1:1 SHEET 2 OF 2

345-ENG-MASTER

YOUR CONNECTION TO QUALITY & SERVICE

ON THE CONTACT TAILS, NICKEL UNDERPLATE