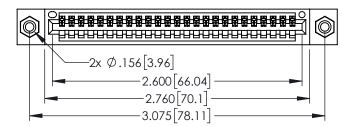
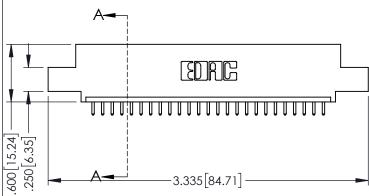
<u>Contact Dimensions:</u>
521-P.C. Tail .025 Sq.(0.64 Sq.) - Tail LG=.150(3.81)
.100 (2.54) Contact Spacing x .200 (5.08) Row Spacing



1



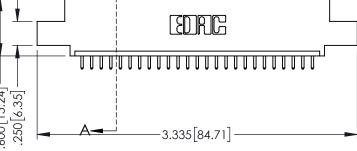


345/395 SERIES CARD EDGE CONNECTOR PART NUMBER: 395-025-521-408

DRAWN: R.STA.MONICA DATE:MAY.16/2017 1:1 SHEET 1 OF 2

YOUR CONNECTION TO QUALITY & SERVICE

345-ENG-MASTER



| • | CONTACT MATERIAL; COPPER TIN ALLOY |
|---|---|
| • | CONTACT PLATING: GOLD ON THE MATING AREA, TIN PLATING |
| | ON THE CONTACT TAILS, NICKEL UNDERPLATE |

INSULATOR MATERIAL: THERMOPLASTIC PBT BLACK, UL 94V-0

160[4.06] POINT OF CONTACT .330[8.38] CARD SLOT [3.81] **SECTION A-A**

345-ENG-MASTER











Contact Code 558

Contact Code 559

Contact Code 560

INSULATOR MATERIAL: THERMOPLASTIC POLYESTER, UL 94V-0

DAP MATERIAL AVAILABLE UPON REQUEST

CONTACT MATERIAL; COPPER ALLOY CONTACT PLATING: GOLD ON THE MATING AREA, TIN PLATING ON THE CONTACT TAILS, NICKEL UNDERPLATE

345/395 SERIES CARD EDGE CONNECTOR CONTACT CODE 555,556,558,559,560 DIMENSIONS

YOUR CONNECTION TO QUALITY & SERVICE

ACAD REFERENCE NO. 345-ENG-MASTER DATE:MAY.16/2017 DRAWN: R.STA.MONICA 1:1 SHEET 2 OF 2

345-ENG-MASTER