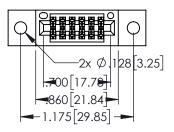
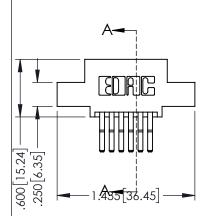
Contact Dimensions:

560-Extender Board Bend (Code 523 Contacts) See Sheet 2 for Contact Code 555, 556, 558, 559, 560 Dimensions



1





345/395 SERIES CARD EDGE CONNECTOR PART NUMBER: 395-012-560-502

YOUR CONNECTION TO QUALITY & SERVICE

| | CHECKED: | | DATE: | |
|---|----------|--------------|-------|--------|
| | SCALE: | 1:1 | SHEET | 1 OF 2 |
| D | DRAWING | NUMBER | | ISSUE |
| | 34 | 5-ENG-MASTER | | 1 |
| | | | | |

DRAWN: R.STA.MONICA

INSULATOR MATERIAL: THERMOPLASTIC PBT BLACK, UL 94V-0

CONTACT MATERIAL; COPPER TIN ALLOY CONTACT PLATING: GOLD ON THE MATING AREA, TIN PLATING ON THE CONTACT TAILS, NICKEL UNDERPLATE

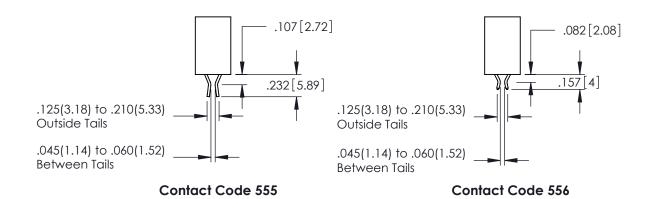
.330[8.38] CARD SLOT .160[4.06] POINT OF CONTACT

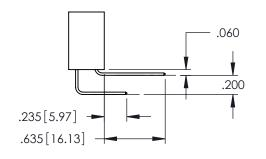
SECTION A-A

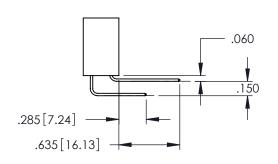
345-ENG-MASTER

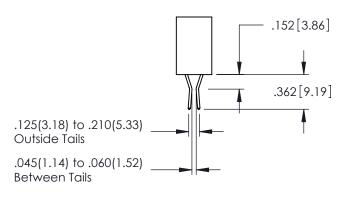
DATE:MAY.16/2017











Contact Code 558

Contact Code 559

Contact Code 560

INSULATOR MATERIAL: THERMOPLASTIC POLYESTER, UL 94V-0 DAP MATERIAL AVAILABLE UPON REQUEST

CONTACT MATERIAL; COPPER ALLOY CONTACT PLATING: GOLD ON THE MATING AREA, TIN PLATING ON THE CONTACT TAILS, NICKEL UNDERPLATE

345/395 SERIES CARD EDGE CONNECTOR CONTACT CODE 555,556,558,559,560 DIMENSIONS

YOUR CONNECTION TO QUALITY & SERVICE

| | ACAD REFERENCE NO. 345-ENG-MASTER | | | | |
|---|-----------------------------------|------------------|--|--|--|
| ; | DRAWN: R.STA.MONICA | DATE:MAY.16/2017 | | | |
| | CHECKED: | DATE: | | | |
| | SCALE: 1:1 | SHEET 2 OF 2 | | | |
| D | DRAWING NUMBER | ISSUE | | | |

345-ENG-MASTER