www.vishay.com

WCR Vishay MCB

## Water Cooled Wirewound Resistor



## **DESIGN SUPPORT TOOLS**

click logo to get started



STANDARD ELECTRICAL SPECIFICATIONS				
GLOBAL MODEL	POWER RATING <sup>(1)</sup> W	RESISTANCE RANGE Ω	TOLERANCE ± %	
WCR 30 x 250	1500	4.7 to 56K	5	
WCR 38 x 250	2000	4.7 to 56K	5	
WCR 38 x 300	2500	4.7 to 56K	5	

#### Note

 $^{(1)}\,$  Water inlet temperature 60 °C with 40 % glycol, flow rate 5 l/min

TECHNICAL SPECIFICATIONS				
PARAMETER UNIT RESISTOR CHARACTERISTICS				
Temperature coefficient	ppm/°C	100 ppm/°C (typical)		
Maximum working voltage	V	Up to 3500 V (6600 V on specific request)		
Operating temperature range	°C	-55 to +120		

GENERAL CHARACTERISTICS				
Core	Ceramic			
Winding	NiCr alloy fully insulated from water			
Hydraulic plugs	Stainless steel (corrosion free)			
Coating	Vitreous enamel or silicone coating <sup>(1)</sup>			
Ohmic values	E12 (4.7 Ω to 56 kΩ)			
Inductance	Non-inductive type on request			
Cooling	Industrial or deionized water; coolant mixtures up to 60 % glycol			
Operating pressure	1 bar to 6 bars			
Test pressure	10 bars			
Flow	5 I/min to 15 I/min			
CTI Index	> 600			
Creeping distance	On request			
Clearance distance	On request			
Electrical connections	M3 screw and nut (other on request)			
Mounting	Vertically (recommended)			
Overload	$2 \times P_n$ 10 s ( $\theta_{60 \circ C}$ at 5 l/min)			
Endurance	1000 cycles P <sub>n</sub> 30 s/30 s; variation < 5 %			
Pressure drop 0.8 bar for WCR 30 mm x 250 mm; 0.25 bar for WCR 38 mm x 250 mm and WCR 38 mm (flow rate 10 l/min)				

#### Note

<sup>(1)</sup> For PD reason (withstand)



Better power / volume ratio

· Direct cooling without heat sink

Non-inductive optional

**FEATURES** 

- 1 WCR = 6 wirewound resistors = 5 thick-film resistors
- Up to 6 resistive functions on 1 WCR tube
- 1 single supply for several functions (snubber and divider)
- Material categorization: for definitions of compliance please see <u>www.vishay.com/doc?99912</u>

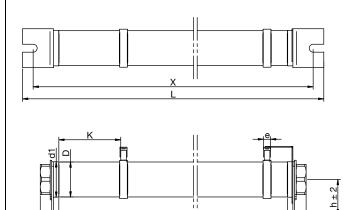


www.vishay.com

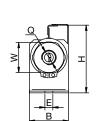
WCR

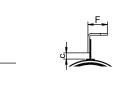
Vishay MCB

### **DIMENSIONS** in millimeters



U





ТҮРЕ	30 x 250	38 x 250	38 x 300
Water pipe diameter	Ø 8	Ø 10	Ø 10
A	250	250	300
B + 0.5 / - 0	32	44	44
с	3.5	3.5	3.5
С	14.5	14.5	14.5
D <sub>max.</sub>	35	43	43
d1	32	40	40
E	7	9	9
e	8	8	8
f	Ø 3.2	Ø 3.2	Ø 3.2
F	11	11	11
H <sub>max.</sub>	54	80	80
h ± 2	25	40	40
К	(1)	(1)	(1)
L <sub>max.</sub>	304	335	385
Ø	30	38	38
Q	G 3/8 <sup>(2)</sup>	G 3/8 <sup>(2)</sup>	G 3/8 <sup>(2)</sup>
U	288	292	342
V	20	35	35
W	24	34	34
X ± 2	286	308	358
Weight	1 kg	1.3 kg	1.5 kg

#### Notes

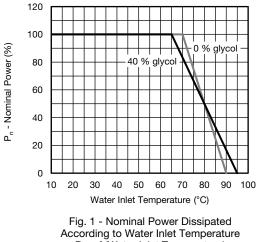
<sup>(1)</sup> Creeping / clearance on request

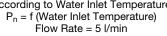
<sup>(2)</sup> Other hydraulic connections on request

2



### **SPECIFIC CHARACTERISTICS**





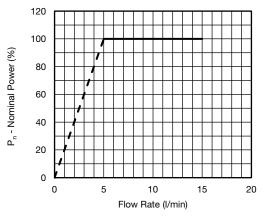


Fig. 2 - Power Dissipated According to the Flow Rate  $P_n = f$  (Flow Rate) Temperature = 60 °C

## **OPTIONS**

On request

ORDERING INFORMATION						
WCR	30 x 250	Α	10K	± 5 %	XXX	BO12
MODEL	STYLE	NON-INDUCTIVE WINDING	RESISTANCE VALUE	TOLERANCE	CUSTOM DESIGN	PACKAGING
		Optional		± 5 % ± 10 % Other on request	Optional On request: special value, tolerance, terminals, etc.	

GLOBAL PART NUMBER INFORMATION						
W C R 3 8 2 5 0 A 3 9 0 0 J B    1 2 3 4 5 6 7						
1	2	3	4	5	6	7
PRODUCT TYPE	SIZE	OPTION (if applicable)	RESISTANCE VALUE	TOLERANCE	PACKAGING	INDUSTRIALIZATION NUMBER
WCR	30250 38250 38300	A = non-inductive winding	The first three digits are significant figures and the last specifies the number of zeros to follow, R designates decimal point. $4702 = 47 \text{ k}\Omega$ $47\text{R0} = 47 \Omega$	J = 5 % K = 10 %	B = box Box quantity depends of model and size	3 specific digits (if applicable)

EXAMPLES				
MODEL	DESCRIPTION	PART NUMBER		
WCR	WCR 38X250 15U A 5 % BO12	WCR38250A15R0JB		



Vishay

# Disclaimer

ALL PRODUCT, PRODUCT SPECIFICATIONS AND DATA ARE SUBJECT TO CHANGE WITHOUT NOTICE TO IMPROVE RELIABILITY, FUNCTION OR DESIGN OR OTHERWISE.

Vishay Intertechnology, Inc., its affiliates, agents, and employees, and all persons acting on its or their behalf (collectively, "Vishay"), disclaim any and all liability for any errors, inaccuracies or incompleteness contained in any datasheet or in any other disclosure relating to any product.

Vishay makes no warranty, representation or guarantee regarding the suitability of the products for any particular purpose or the continuing production of any product. To the maximum extent permitted by applicable law, Vishay disclaims (i) any and all liability arising out of the application or use of any product, (ii) any and all liability, including without limitation special, consequential or incidental damages, and (iii) any and all implied warranties, including warranties of fitness for particular purpose, non-infringement and merchantability.

Statements regarding the suitability of products for certain types of applications are based on Vishay's knowledge of typical requirements that are often placed on Vishay products in generic applications. Such statements are not binding statements about the suitability of products for a particular application. It is the customer's responsibility to validate that a particular product with the properties described in the product specification is suitable for use in a particular application. Parameters provided in datasheets and / or specifications may vary in different applications and performance may vary over time. All operating parameters, including typical parameters, must be validated for each customer application by the customer's technical experts. Product specifications do not expand or otherwise modify Vishay's terms and conditions of purchase, including but not limited to the warranty expressed therein.

Hyperlinks included in this datasheet may direct users to third-party websites. These links are provided as a convenience and for informational purposes only. Inclusion of these hyperlinks does not constitute an endorsement or an approval by Vishay of any of the products, services or opinions of the corporation, organization or individual associated with the third-party website. Vishay disclaims any and all liability and bears no responsibility for the accuracy, legality or content of the third-party website or for that of subsequent links.

Except as expressly indicated in writing, Vishay products are not designed for use in medical, life-saving, or life-sustaining applications or for any other application in which the failure of the Vishay product could result in personal injury or death. Customers using or selling Vishay products not expressly indicated for use in such applications do so at their own risk. Please contact authorized Vishay personnel to obtain written terms and conditions regarding products designed for such applications.

No license, express or implied, by estoppel or otherwise, to any intellectual property rights is granted by this document or by any conduct of Vishay. Product names and markings noted herein may be trademarks of their respective owners.