www.vishay.com

Vishay Techno

HALOGEN FREE

# Thick Film Planar Resistors, Through-Hole, Radial Lead, High Voltage



## **MECHANICAL SPECIFICATIONS**

Terminal Strength: 5 pound pull test

Solderability: continuous satisfactory coverage when

tested in accordance with MIL-R-10509

#### **MATERIAL SPECIFICATIONS**

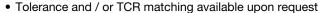
**Element:** high temperature fired cermet film

Core: high purity 96 % alumina Coating: conformal coat epoxy

Termination: standard lead material is tin plated copper

## **FEATURES**

- Non-inductive design
- · Matched sets available
- Ratio dividers available, see Vishay Techno's TR, TD datasheet
- Special testing available
- Low TCR: ± 200 ppm/°C standard, ± 100 ppm/°C available
- Tolerance: ± 10 %, ± 5 %, ± 2 %, ± 1 % standard



 Material categorization: for definitions of compliance please see <a href="https://www.vishav.com/doc?99912"><u>www.vishav.com/doc?99912</u></a>

#### Note

This datasheet provides information about parts that are RoHS-compliant and / or parts that are non RoHS-compliant. For example, parts with lead (Pb) terminations are not RoHS-compliant. Please see the information / tables in this datasheet for details

TEMPERATURE COEFFICIENT CODE						
CODE	TEMPERATURE COEFFICIENT	RANGE				
K	± 100 ppm/°C	-55 °C to +125 °C				
N	± 200 ppm/°C	-55 °C to +125 °C				

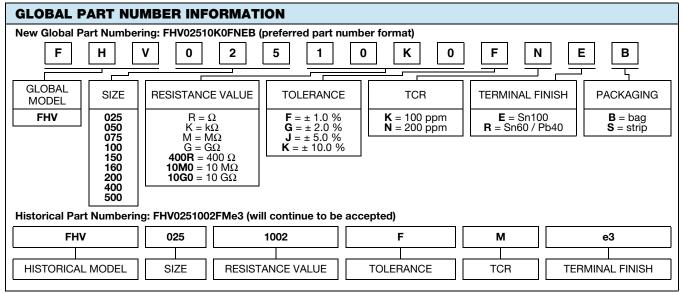
STANDARD ELECTRICAL SPECIFICATIONS						
GLOBAL MODEL / SIZE	POWER RATING		MAXIMUM WORKING	RESISTANCE	TOLERANCE	TEMPERATURE
	P <sub>70 °C</sub> W	P <sub>125 °C</sub> W	VOLTAGE <sup>(1)</sup> V	RANGE <sup>(2)</sup> $\Omega$	± %	COEFFICIENT ± ppm/°C
FHV025	0.25	0.125	750	10K to 100M	1, 2, 5, 10	100, 200
FHV050	0.50	0.25	1.5K	10K to 100M	1, 2, 5, 10	100
FHV030				10K to 500M	1, 2, 5, 10	200
FHV075	0.25	0.125	3.75K	500 to 500M	1, 2, 5, 10	100
rnvu/3				100 to 1G	1, 2, 5, 10	200
	1	0.50	7.5K	500 to 1G	1, 2, 5, 10	100
FHV100				100 to 1G	1, 2, 5, 10	200
				1.1G to 2G	5, 10	200
	1.5	0.75	11.25K	1M to 1G	1, 2, 5, 10	100
FHV150				10K to 1G	1, 2, 5, 10	200
				1.1G to 2G	5, 10	200
	1	0.50	3.5K	500 to 1G	1, 2, 5, 10	100
FHV160				100 to 1G	1, 2, 5, 10	200
				1.1G to 2G	5, 10	200
	2	1	15K	500 to 1G	1, 2, 5, 10	100
FHV200				200 to 1G	1, 2, 5, 10	200
				1.1G to 8G	5, 10	200
	2	1	7.5K	1M to 1G	1, 2, 5, 10	100
FHV400				20K to 1G	1, 2, 5, 10	200
				1.1G to 2G	5, 10	200
	4	2	15K	1M to 1G	1, 2, 5, 10	100
FHV500				30K to 1G	1, 2, 5, 10	200
				1.1G to 10G	5, 10	200

#### Notes

<sup>(1)</sup> Continuous working voltage shall be  $\sqrt{P \times R}$  or maximum working voltage, whichever is less

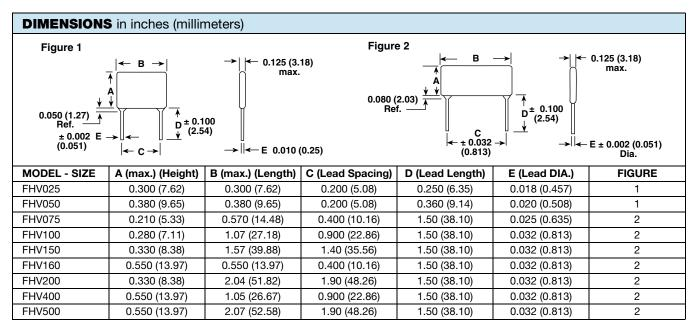
 $<sup>^{(2)}</sup>$  All resistance values are calibrated at 100  $V_{DC}$ . Calibration at other voltages upon request



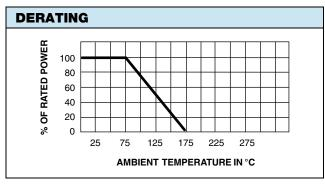


#### Notes

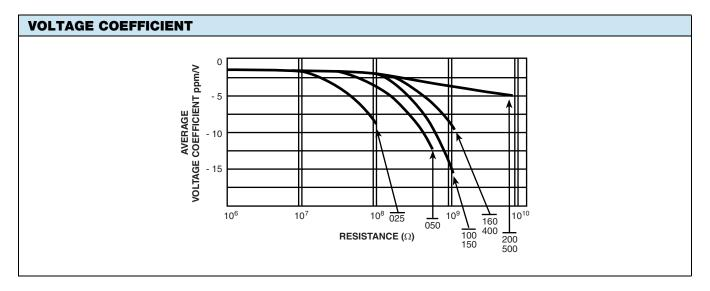
- For additional information on packaging, refer to the Through Hole Resistor Packaging document (www.vishay.com/doc?31544)
- The TCR listed in this datasheet is for resistance values up to 1 GΩ. For resistance values > 1 GΩ, please contact factory



ENVIRONMENTAL PERFORMANCE				
TEST	MAXIMUM ∆ <i>R</i> (Typical Test Lots)			
Short time overload	< ± 0.2 %			
Moisture resistance	< ± 0.5 %			
Shock	< ± 0.2 %			
Vibration	< ± 0.2 %			
Temperature cycling	< ± 0.5 %			
Load life	< ± 1.0 %			
Dielectric withstanding voltage	< ± 0.15 %			
Resistance to soldering heat	< ± 0.1 %			



Vishay Techno





# **Legal Disclaimer Notice**

Vishay

## **Disclaimer**

ALL PRODUCT, PRODUCT SPECIFICATIONS AND DATA ARE SUBJECT TO CHANGE WITHOUT NOTICE TO IMPROVE RELIABILITY, FUNCTION OR DESIGN OR OTHERWISE.

Vishay Intertechnology, Inc., its affiliates, agents, and employees, and all persons acting on its or their behalf (collectively, "Vishay"), disclaim any and all liability for any errors, inaccuracies or incompleteness contained in any datasheet or in any other disclosure relating to any product.

Vishay makes no warranty, representation or guarantee regarding the suitability of the products for any particular purpose or the continuing production of any product. To the maximum extent permitted by applicable law, Vishay disclaims (i) any and all liability arising out of the application or use of any product, (ii) any and all liability, including without limitation special, consequential or incidental damages, and (iii) any and all implied warranties, including warranties of fitness for particular purpose, non-infringement and merchantability.

Statements regarding the suitability of products for certain types of applications are based on Vishay's knowledge of typical requirements that are often placed on Vishay products in generic applications. Such statements are not binding statements about the suitability of products for a particular application. It is the customer's responsibility to validate that a particular product with the properties described in the product specification is suitable for use in a particular application. Parameters provided in datasheets and / or specifications may vary in different applications and performance may vary over time. All operating parameters, including typical parameters, must be validated for each customer application by the customer's technical experts. Product specifications do not expand or otherwise modify Vishay's terms and conditions of purchase, including but not limited to the warranty expressed therein.

Hyperlinks included in this datasheet may direct users to third-party websites. These links are provided as a convenience and for informational purposes only. Inclusion of these hyperlinks does not constitute an endorsement or an approval by Vishay of any of the products, services or opinions of the corporation, organization or individual associated with the third-party website. Vishay disclaims any and all liability and bears no responsibility for the accuracy, legality or content of the third-party website or for that of subsequent links.

Except as expressly indicated in writing, Vishay products are not designed for use in medical, life-saving, or life-sustaining applications or for any other application in which the failure of the Vishay product could result in personal injury or death. Customers using or selling Vishay products not expressly indicated for use in such applications do so at their own risk. Please contact authorized Vishay personnel to obtain written terms and conditions regarding products designed for such applications.

No license, express or implied, by estoppel or otherwise, to any intellectual property rights is granted by this document or by any conduct of Vishay. Product names and markings noted herein may be trademarks of their respective owners.