HALOGEN

FREE


**GREEN** 

(5-2008)





# Precision Thin Film Chip Resistor, Surface-Mount Chip



## **LINKS TO ADDITIONAL RESOURCES**



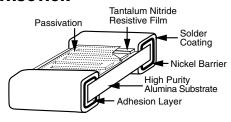






These chip resistors are available in "wraparound" termination style in a variety of sizes. They incorporate self passivated, enhanced Tantalum Nitride films, to give superior performance on moisture resistance, voltage coefficient, power handling and resistance stability. The terminations consist of an adhesion layer, a leach resistant nickel barrier, and solder coating. This product will out-perform all requirements of characteristic E of MIL-PRF-55342.

## CONSTRUCTION



## **FEATURES**

- Moisture resistant
- · High purity alumina substrate
- Non-standard values available
- Will pass +85 °C, 85 % relative humidity and 10 % rated power
- 100 % visual inspected per MIL-PRF-55342
- Non-inductive
- Very low noise and voltage coefficient (< -30 dB)</li>
- Laser-trimmed tolerances to ± 0.05 %
- Wraparound resistance less than 10 m $\Omega$
- Epoxy bondable termination available
- Sulfur resistant (per ASTM B809-95 humid vapor test)
- Material categorization: for definitions of compliance please see <a href="https://www.vishay.com/doc?99912">www.vishay.com/doc?99912</a>

### Note

This datasheet provides information about parts that are RoHS-compliant and / or parts that are non RoHS-compliant. For example, parts with lead (Pb) terminations are not RoHS-compliant. Please see the information / tables in this datasheet for details

## TYPICAL PERFORMANCE

	ABSOLUTE
TCR	10
TOL.	0.05

STANDARD ELECTRICAL SPECIFICATIONS			
TEST	SPECIFICATIONS	CONDITIONS	
Material	Tantalum nitride	-	
Resistance Range	1.0 Ω to 3 MΩ	-	
TCR: Absolute	± 10 ppm/°C to ± 100 ppm/°C	-55 °C to +125 °C	
Tolerance: Absolute	± 0.05 % to ± 5 %	+25 °C	
Stability: Absolute	ΔR ± 0.03 %	2000 h at 70 °C	
Voltage Coefficient	0.1 ppm/V	-	
Working Voltage	75 V to 200 V	-	
Operating Temperature Range	-55 °C to +155 °C	-	
Storage Temperature Range	-55 °C to +155 °C	-	
Noise	< -30 dB	-	



## www.vishay.com

# Vishay Dale Thin Film

COMPONENT RATINGS			
CASE SIZE (1)	POWER RATING (mW)	WORKING VOLTAGE (V)	RESISTANCE RANGE (Ω)
0402	50	75	1.0 to 51.1K
0502	100	75	1.5 to 65K
0505	150	75	10 to 130K
0603	150	75	1.5 to 130K
0705	200	100	1.0 to 310K
0805	200	100	1.0 to 310K
1005	250	100	1.5 to 360K
1010	500	150	1.0 to 600K
1206	400	200	1.5 to 1M
1505	400	150	1.25 to 1M
2208	750	150	2.0 to 1.75M
2010	800	200	1.0 to 2M
2512 <sup>(2)</sup>	2000	200	1.5 to 3M

### **Notes**

- (1) 0705 and 0805 are the same (only use 0805 when ordering)
- (2) Reference environmental tests table for short time overload test parameters

#### **DIMENSIONS** in inches WEIGHT **CASE SIZE** W T D Ε (gm) 0402 $0.042 \pm 0.008$ $0.022 \pm 0.005$ 0.012 to 0.033 $0.010 \pm 0.005$ $0.010 \pm 0.005$ 0.002 0502 $0.055 \pm 0.006$ $0.025 \pm 0.005$ 0.012 to 0.033 $0.010 \pm 0.005$ $0.015 \pm 0.005$ 0.002 0.012 to 0.033 0505 $0.055 \pm 0.006$ $0.050 \pm 0.005$ $0.010 \pm 0.005$ $0.015 \pm 0.005$ 0.004 0603 $0.064 \pm 0.006$ $0.032 \pm 0.005$ 0.020 max. $0.012 \pm 0.005$ $0.015 \pm 0.005$ 0.003 0705, 0805 (1) $0.080 \pm 0.006$ $0.050 \pm 0.005$ 0.015 to 0.033 $0.016 \pm 0.008$ $0.015 \pm 0.005$ 0.005 1005 $0.105 \pm 0.007$ $0.050 \pm 0.005$ 0.015 to 0.033 $0.015 \pm 0.005$ $0.015 \pm 0.005$ 0.006 1010 $0.105 \pm 0.007$ $0.100 \pm 0.005$ 0.015 to 0.033 $0.015 \pm 0.005$ $0.015 \pm 0.005$ 0.011 1206 $0.126 \pm 0.008$ $0.063 \pm 0.005$ 0.015 to 0.033 0.020 + 0.005/ - 0.0100.020 + 0.005/ - 0.0100.009

## Note

1505

2010

2208

2512

 $0.050 \pm 0.005$ 

 $0.098 \pm 0.005$ 

 $0.075 \pm 0.005$ 

 $0.124 \pm 0.005$ 

 $0.155 \pm 0.007$ 

 $0.209 \pm 0.009$ 

 $0.230 \pm 0.007$ 

 $0.259 \pm 0.009$ 

0.015 to 0.033

0.015 to 0.033

0.015 to 0.033

0.015 to 0.033

 $0.015 \pm 0.005$ 

 $0.020 \pm 0.005$ 

 $0.020 \pm 0.005$ 

 $0.020 \pm 0.005$ 

 $0.015 \pm 0.005$ 

 $0.020 \pm 0.005$ 

 $0.020 \pm 0.005$ 

 $0.020 \pm 0.005$ 

0.011

0.022

0.017

0.033

 $<sup>^{(1)}</sup>$  0705 and 0805 are the same (only use 0805 when ordering)

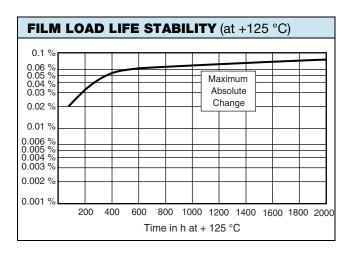


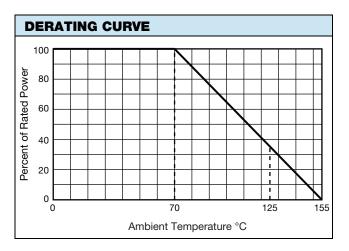
# Vishay Dale Thin Film

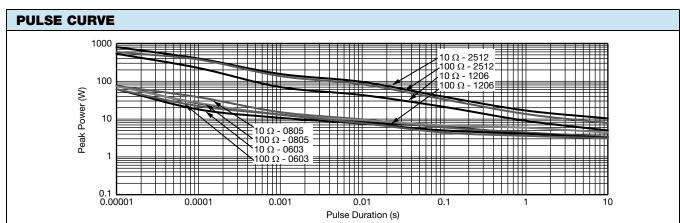
ENVIRONMENTAL TESTS (Vishay Performance vs. MIL-PRF-55342 Requirements)				
ENVIRONMENTAL TEST		LIMITS MIL-PRF-55342 CHARACTERISTIC "E"	TYPICAL VISHAY PERFORMANCE	
Resistance Temperature Characte	ristic	± 25 ppm/°C	± 15 ppm/°C	
Max. Ambient Temp. at Rated Wat	tage	+70 °C	+70 °C	
Max. Ambient Temp. at Power Der	ating	+150 °C	+150 °C	
Thermal Shock	Δ <b>R</b>	± 0.1 %	± 0.040 %	
Low Temperature Operation	Δ <b>R</b>	± 0.1 %	± 0.001 %	
Short Time Overload (1)	Δ <b>R</b>	± 0.10 %	± 0.002 %	
High Temperature Exposure	Δ <b>R</b>	± 0.1 %	± 0.04 %	
Resistance to Soldering Heat	Δ <b>R</b>	± 0.2 %	± 0.008 %	
Moisture Resistance	∆ <b>R</b>	± 0.2 %	± 0.004 %	
Life +70 °C at 1000 h	Δ <b>R</b>	± 0.50 %	± 0.02 %	
Insulation Resistance		10 000 Ω minimum	> 100 000 MΩ	

## Note

 $<sup>^{(1)}</sup>$  2512 short time overload test is based on 1 W power level below critical value of 20 k $\Omega$ 

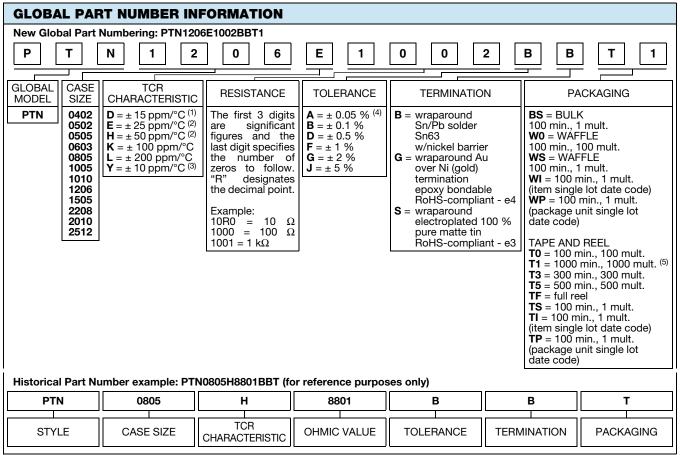








## Vishay Dale Thin Film



### Notes

- $^{(1)}$  Not available below 50  $\Omega$
- Not available below 10  $\Omega$
- $^{(3)}$  Not available below 100  $\Omega$
- (4) Only available in  $\geq 1 \text{ k}\Omega$
- (5) Preferred packaging code

RESISTANCE	TCR (ppm/°C)	TOLERANCE (%)
10 Ω to 49.9 Ω	25, 50, 100, 200	0.1, 0.5, 1, 2, 5
50 $\Omega$ to 99 $\Omega$	15, 25, 50, 100, 200	0.1, 0.5, 1, 2, 5
100 $\Omega$ to 999 $\Omega$	10, 15, 25, 50, 100, 200	0.1, 0.5, 1, 2, 5
1 k $\Omega$ to 3 M $\Omega$	10, 15, 25, 50, 100, 200	0.05, 0.1, 0.5, 1, 2, 5
5 $\Omega$ to 10 $\Omega$	100, 200	1, 2, 5
1.0 $\Omega$ to 5 $\Omega$	200	1, 2, 5



## **Legal Disclaimer Notice**

Vishay

## **Disclaimer**

ALL PRODUCT, PRODUCT SPECIFICATIONS AND DATA ARE SUBJECT TO CHANGE WITHOUT NOTICE TO IMPROVE RELIABILITY, FUNCTION OR DESIGN OR OTHERWISE.

Vishay Intertechnology, Inc., its affiliates, agents, and employees, and all persons acting on its or their behalf (collectively, "Vishay"), disclaim any and all liability for any errors, inaccuracies or incompleteness contained in any datasheet or in any other disclosure relating to any product.

Vishay makes no warranty, representation or guarantee regarding the suitability of the products for any particular purpose or the continuing production of any product. To the maximum extent permitted by applicable law, Vishay disclaims (i) any and all liability arising out of the application or use of any product, (ii) any and all liability, including without limitation special, consequential or incidental damages, and (iii) any and all implied warranties, including warranties of fitness for particular purpose, non-infringement and merchantability.

Statements regarding the suitability of products for certain types of applications are based on Vishay's knowledge of typical requirements that are often placed on Vishay products in generic applications. Such statements are not binding statements about the suitability of products for a particular application. It is the customer's responsibility to validate that a particular product with the properties described in the product specification is suitable for use in a particular application. Parameters provided in datasheets and / or specifications may vary in different applications and performance may vary over time. All operating parameters, including typical parameters, must be validated for each customer application by the customer's technical experts. Product specifications do not expand or otherwise modify Vishay's terms and conditions of purchase, including but not limited to the warranty expressed therein.

Hyperlinks included in this datasheet may direct users to third-party websites. These links are provided as a convenience and for informational purposes only. Inclusion of these hyperlinks does not constitute an endorsement or an approval by Vishay of any of the products, services or opinions of the corporation, organization or individual associated with the third-party website. Vishay disclaims any and all liability and bears no responsibility for the accuracy, legality or content of the third-party website or for that of subsequent links.

Except as expressly indicated in writing, Vishay products are not designed for use in medical, life-saving, or life-sustaining applications or for any other application in which the failure of the Vishay product could result in personal injury or death. Customers using or selling Vishay products not expressly indicated for use in such applications do so at their own risk. Please contact authorized Vishay personnel to obtain written terms and conditions regarding products designed for such applications.

No license, express or implied, by estoppel or otherwise, to any intellectual property rights is granted by this document or by any conduct of Vishay. Product names and markings noted herein may be trademarks of their respective owners.