



Multilayer Directional Coupler

For 2400-2500MHz / 4900-5850MHz

HHM2942A2

- 1.0x0.5mm [EIA 0402]*
- * Dimensions Code JIS[EIA]

Caution

The products in this catalog will be or have been stopped production

Discontinue Issue Date	Jun. 3, 2022	
Last Purchase Order Date	Mar. 31, 2023	
Last Shipment Date	Mar. 31, 2027	

Please refer to our Web site about replacement information.



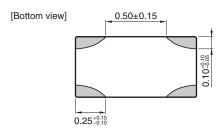
Multilayer Directional Coupler

For 2400-2500MHz / 4900-5850MHz

Conformity to RoHS Directive

HHM2942A2

| SHAPES AND DIMENSIONS | 1.00±0.05 | 0.40max. |



Terminal functions

1 Coupling

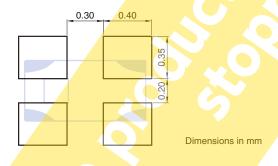
2 50Ω term

3 Output

4 Input

imensions in mm

■ RECOMMENDED LAND PATTERN



ORAMS Directive Compliant Product: See the following for more details related to RoHS Directive compliant products. http://product.tdk.com/en/environment/rohs/

[•] All specifications are subject to change without notice.

[•] Before using these products, be sure to request the delivery specifications.



HHM2942A2

ELECTRICAL CHARACTERISTICS

Item	Frequency Range (MHz)	Min.	Тур.	Max.
Coupling Factor (dB)	2400 to 2500	17.2	- /	19.2
	4900 to 5850	10.2		13.2
Insertion Loss (dB)	2400 to 2500	_	/	0.25
	4900 to 5850	_	<u> </u>	0.45
	2400 to 2500	_	_	0.28 (-40 to +85°C)
	4900 to 5850	_	_	0.50 (-40 to +85°C)
Return Loss (dB)	2400 to 2500	17.69	_	_
	4900 to 5850	17.69	- 0	_
Directivity (dB)	2400 to 2500	15		_
	4900 to 5850	15	_	_
Characteristic Impedance (Ω)			50 (Nominal)	

[•] Ta: +25°C

TEMPERATURE RANGE

Operating temperature Storage temperature	
(°C)	(°C)
-40 to +85	-40 to +85

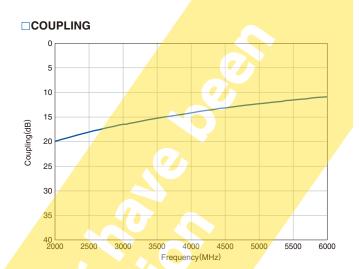


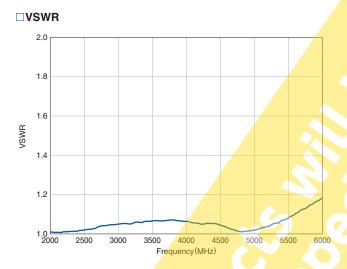
All specifications are subject to change without notice.Before using these products, be sure to request the delivery specifications.

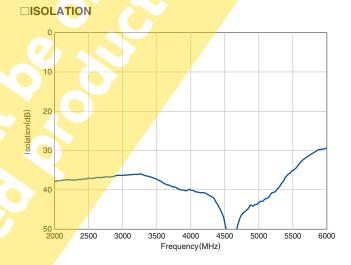
HHM2942A2

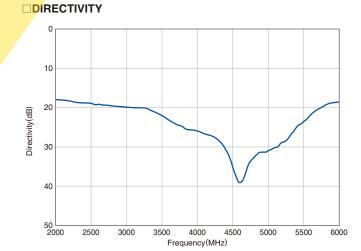
■ FREQUENCY CHARACTERISTICS

0.0 0.5 1.5 1.5 2.0 2.50 3.00 3500 4000 4500 5000 5500 6000 Frequency(MHz)





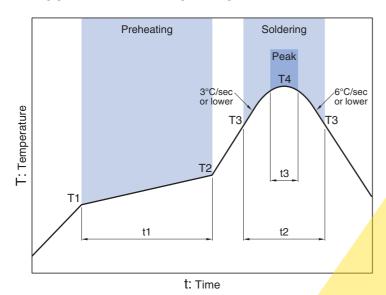




[•] All specifications are subject to change without notice.

[•] Before using these products, be sure to request the delivery specifications.

■ RECOMMENDED REFLOW PROFILE



Preheating		Soldering				
		Critical zone (T3 to T4)		Peak		
Temp.		Time	Temp.	Time	Temp.	Time
T1	T2	t1	Т3	t2	T4	t3*
150°C	200°C	60 to 120sec	217°C	60 to 120s	sec 240 to 260°C	30sec max.

*t3: Time within 5°C of actual peak temperature

The maximum number of reflow is 3.

- All specifications are subject to change without notice.Before using these products, be sure to request the delivery specifications.



REMINDERS FOR USING THESE PRODUCTS

Before using these products, be sure to request the delivery specifications.

SAFETY REMINDERS

Please pay sufficient attention to the warnings for safe designing when using these products.

⚠ REMINDERS

The products listed on this catalog are intended for use in general electronic equipment, telecommunications equipment, home appliances, amusement equipment, computer equipment, personal equipment, office equipment, measurement equipment, industrial robots) under a normal operation and use condition.

The products are not designed or warranted to meet the requirements of the applications listed below, whose performance and/or quality require a more stringent level of safety or reliability, or whose failure, malfunction or trouble could cause serious damage to society, person or property.

Please understand that we are not responsible for any damage or liability caused by use of the products in any of the applications below or for any other use exceeding the range or conditions set forth in this catalog.

- (1) Aerospace/Aviation equipment
- (2) Transportation equipment (cars, electric trains, ships, etc.)
- (3) Medical equipment
- (4) Power-generation control equipment
- (5) Atomic energy-related equipment
- (6) Seabed equipment
- (7) Transportation control equipment

- (8) Public information-processing equipment
- (9) Military equipment
- (10) Electric heating apparatus, burning equipment
- (11) Disaster prevention/crime prevention equipment
- (12) Safety equipment
- (13) Other applications that are not considered general-purpose applications

When using this product in general-purpose applications, you are kindly requested to take into consideration securing protection circuit/ equipment or providing backup circuits, etc., to ensure higher safety.

- All specifications are subject to change without notice.
- Before using these products, be sure to request the delivery specifications.