

www.vishay.com

Vishay MCB

Reinforced Winding Wirewound Power Resistor



FEATURES

- · Very high dissipation
- High energy absorption and high overloads



- Suitable for the most severe conditions
- Material categorization: for definitions of compliance please see www.vishay.com/doc?99912

APPLICATIONS

- Filter
- Precharge
- Braking

ADDITIONAL RESOURCES



STANDARD ELECTRICAL SPECIFICATIONS					
GLOBAL MODEL	POWER RATING W	RESISTANCE RANGE Ω	TOLERANCE (1) ± %	U _{LIM.} V	
C64T	1200	15 to 100R	5	4200	
C52T	900	8.2 to 100K	5, 10	4200	
C52T Li	900	0.33 to 270	5, 10	4200	
C42T	480	1.0 to 56K	5, 10	3000	
C38T	270	1.0 to 27K	5, 10	1900	

Note

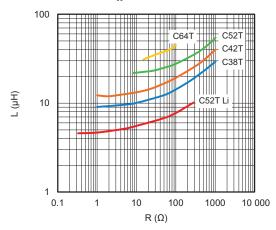
 $^{^{(1)}~}$ For $R_n < 3.3~\Omega,$ tolerance 10 %

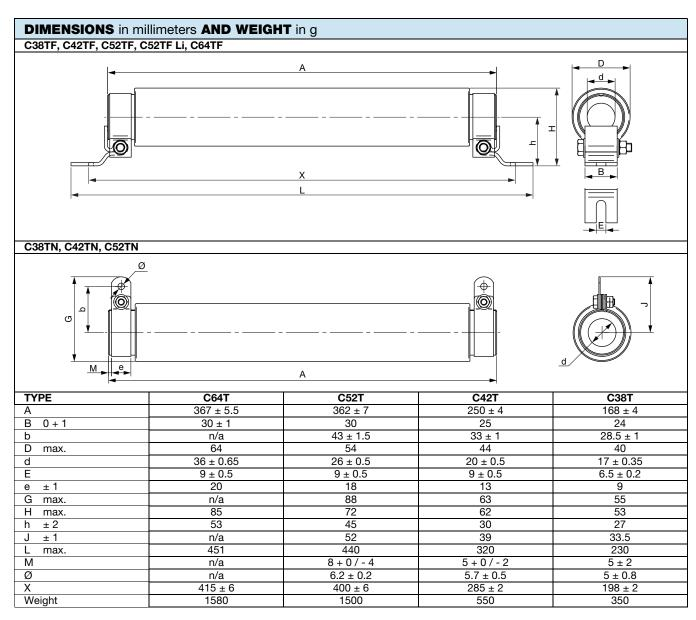
TECHNICAL SPECIFICATIONS				
PARAMETER	UNIT	RESISTOR CHARACTERISTICS		
Temperature coefficient	perature coefficient ppm/°C 75 ppm/°C (typical)			
Operating temperature range	°C	-55 to +450		

GENERAL CHARACTERISTICS				
Core	Grooved ceramic			
Winding	Double spiral, NiCr alloy			
Coating	Special and vitreous			
Ohmic values	E12			
Traction lug outputs	CTF version			
Collars outputs	CTN version (except for C52T Li and C64T)			
Low inductance	Li version (for C52TF only)			

Vishay MCB

INDUCTANCE VALUE AS A FUNCTION OF Rn





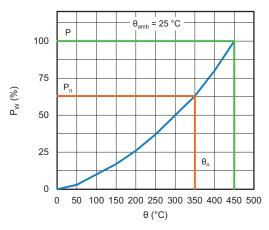
www.vishay.com

Vishay MCB

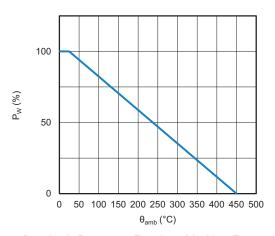
PERFORMANCES					
TESTS	CONDITIONS	REQUIREMENTS		TYPICAL VALUES	
Overloads	10 P _n (temp. nom.), 5 s	± 2	2 %	10 P _n , 30 s, 1 %	
Climatic	-55 °C, 5 cycles, +200 °C	3 % or 0.05 Ω ⁽¹⁾	Collar insulated N	1 %	
Damp heat	56 days 95 % HR	2 % or 0.05 Ω ⁽¹⁾	$10^2\mathrm{M}\Omega$	0.1 %	
Thermal shocks	P _n -55 °C	2 % or 0.05 Ω ⁽¹⁾		0.2 %	
Shocks	Severity 50 A	0.5 % or 0.05 Ω ⁽¹⁾		0.5 %	
Vibrations	Severity 55/10	0.5 % or 0.05 Ω ⁽¹⁾		0.5 %	
Endurance	500 cycles P _n 90 min/30 min	5 %		1.5 %	

Note

DISSIPATION

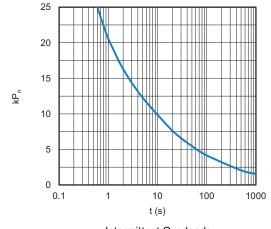


 $\label{eq:PW} \begin{array}{l} \text{Power P}_W \text{ as a Function of Surface Temperature} \\ P(W) = f \text{ (Temperature Surface)} \end{array}$



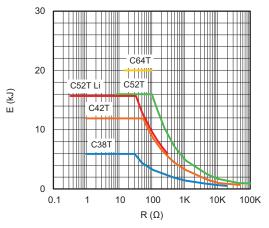
Derating in Power as a Function of Ambient Temperature

OVERLOADS



Intermittent Overloads Exceptional Operation Initial Temperature < 70 °C k x P_n = f(t)

PERMISSIBLE ENERGY



Repetitive Operation Energy as a Function of R_n Pulse Duration < 100 ms E = f(R)

⁽¹⁾ The higher of either value



www.vishay.com

Vishay MCB

OPTIONS (Consult us)

- Other values than E12 series
- Intermediate terminals
- Insulated mounting

ORDERING INFORMATION						
C52T	F	LI	10K	± 5 %	XXX	BO1
MODEL	CONNECTIONS	LOW INDUCTIVE WINDING	RESISTANCE VALUE	TOLERANCE	CUSTOM DESIGN	PACKAGING
		Optional		± 5 % ± 10 % Other on request	Optional On request: special value, tolerance shape, M5 terminals, etc.	

GLOBAL PART NUMBER INFORMATION						
C 5	2 T	F L 2 3	[6 R 4	6 0	J B 5	7
1	2	3	4	5	6	7
PRODUCT TYPE	LEADS	OPTION (if applicable)	RESISTANCE VALUE	TOLERANCE	PACKAGING	INDUSTRIALIZATION NUMBER
C38T C42T C52T C64T	F = traction lugs C64TF C52TF C52TFLI C42TF C38TF N = collars C52TN C42TN C38TN	LI (only for C52TF)	The first three digits are significant figures and the last specifies the number of zeros to follow, R designates decimal point. 4702 = 47 k Ω 4R7 = 4.7 Ω	J = 5 % K = 10 %	B = box Box quantity depends of model and size	3 specific digits (if applicable)

EXAMPLES				
MODEL	DESCRIPTION	PART NUMBER		
C52TF	C 52 TF LI 6U6 5 % 837 BO1	C52TFLI6R60JB837		
C42TF	C 42 TF 4U7 5 % BO14	C42TF4R70JB		



Legal Disclaimer Notice

Vishay

Disclaimer

ALL PRODUCT, PRODUCT SPECIFICATIONS AND DATA ARE SUBJECT TO CHANGE WITHOUT NOTICE TO IMPROVE RELIABILITY, FUNCTION OR DESIGN OR OTHERWISE.

Vishay Intertechnology, Inc., its affiliates, agents, and employees, and all persons acting on its or their behalf (collectively, "Vishay"), disclaim any and all liability for any errors, inaccuracies or incompleteness contained in any datasheet or in any other disclosure relating to any product.

Vishay makes no warranty, representation or guarantee regarding the suitability of the products for any particular purpose or the continuing production of any product. To the maximum extent permitted by applicable law, Vishay disclaims (i) any and all liability arising out of the application or use of any product, (ii) any and all liability, including without limitation special, consequential or incidental damages, and (iii) any and all implied warranties, including warranties of fitness for particular purpose, non-infringement and merchantability.

Statements regarding the suitability of products for certain types of applications are based on Vishay's knowledge of typical requirements that are often placed on Vishay products in generic applications. Such statements are not binding statements about the suitability of products for a particular application. It is the customer's responsibility to validate that a particular product with the properties described in the product specification is suitable for use in a particular application. Parameters provided in datasheets and / or specifications may vary in different applications and performance may vary over time. All operating parameters, including typical parameters, must be validated for each customer application by the customer's technical experts. Product specifications do not expand or otherwise modify Vishay's terms and conditions of purchase, including but not limited to the warranty expressed therein.

Hyperlinks included in this datasheet may direct users to third-party websites. These links are provided as a convenience and for informational purposes only. Inclusion of these hyperlinks does not constitute an endorsement or an approval by Vishay of any of the products, services or opinions of the corporation, organization or individual associated with the third-party website. Vishay disclaims any and all liability and bears no responsibility for the accuracy, legality or content of the third-party website or for that of subsequent links.

Except as expressly indicated in writing, Vishay products are not designed for use in medical, life-saving, or life-sustaining applications or for any other application in which the failure of the Vishay product could result in personal injury or death. Customers using or selling Vishay products not expressly indicated for use in such applications do so at their own risk. Please contact authorized Vishay personnel to obtain written terms and conditions regarding products designed for such applications.

No license, express or implied, by estoppel or otherwise, to any intellectual property rights is granted by this document or by any conduct of Vishay. Product names and markings noted herein may be trademarks of their respective owners.