

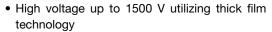
Molded Thick Film Divider, High Voltage, High Precision, Surface-Mount



LINKS TO ADDITIONAL RESOURCES



FEATURES





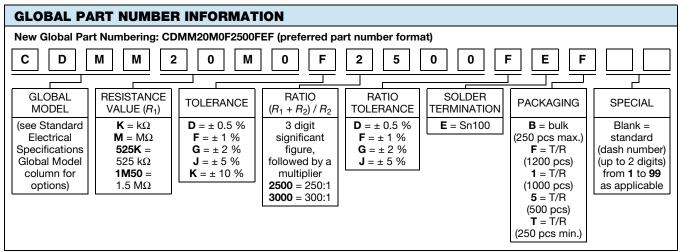
 Precision to ± 0.5 % with low TCR tracking to 10 ppm/°C utilizing thick film technology ROHS COMPLIANT HALOGEN FREE

- Sulfur resistant
- Automotive compliant terminations
- AEC-Q200 qualified
- · Wide range of resistance value and ratios
- 12.5 mm creepage distance. Rated 1250 V per IEC 60664-1
- PATENT(S): www.vishay.com/patents
- Material categorization: for definitions of compliance please see www.vishav.com/doc?99912

STANDARD ELECTRICAL SPECIFICATIONS								
GLOBAL MODEL	CASE SIZE	POWER RATING P _{70°C} W	MAXIMUM WORKING VOLTAGE ⁽¹⁾ V	RESISTANCE RANGE R_1 (2) Ω	TOLERANCE (3) R ₁ ± %	RATIO RANGE ⁽⁴⁾ (R ₁ + R ₂) / R ₂	RATIO TOL. ± %	TCR TRACKING (-55 °C to +155 °C) ± ppm/°C
CDMM	4527	1.5	1500	500K to 50M	0.5, 1, 2, 5, 10	100:1 to 500:1	0.5, 1, 2, 5	10 - 50

Notes

- (1) Continuous working voltage shall be $\sqrt{P \times R}$ or maximum working voltage, whichever is less
- (2) Resistance value is calibrated at 100 V_{DC}
- (3) Contact factory for tighter tolerances
- (4) Contact factory for other ratios



Notes

Contact factory for other ratios

Revision: 08-Oct-2021

• For additional information on packaging, refer to the Surface Mount Resistor Packaging document (<u>www.vishay.com/doc?31543</u>)

PATENT(S): www.vishay.com/patents

This Vishay product is protected by one or more United States and international patents.

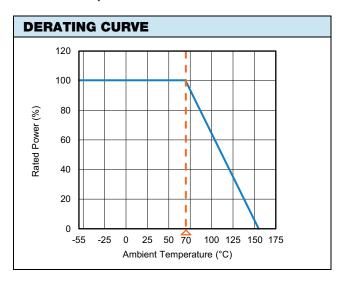
-55 °C to +155 °C



VOLTAGE AND TEMPERATURE COEFFICIENTS OF RESISTANCE CHART (TYPICAL)					
GLOBAL MODEL	RESISTANCE Ω	RATIO (TYPICAL)	VCR ppm/V	RATIO TRACKING (-55 °C to +150 °C) ppm/°C	
	500K	100:1	-10	± 20	
CDMM	15M	250:1	-10	± 10	
	50M	500:1	-10	-50 to 0	

Note

· Contact factory for other ratios

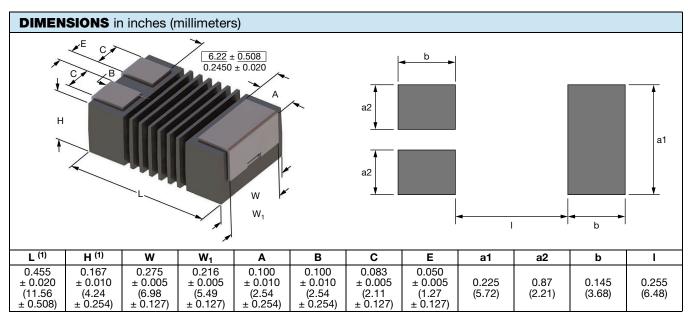


TYPICAL DC ELECTRICAL CIRCUIT				
R1	3 👞			
1 ° - VV - 3 + V _{IN} R2 V _{OUT}	2			

ENVIRONMENTAL SPECIFICATIONS

Operating temperature

MECHANICAL SPECIFICATIONS					
Resistive element	Ruthenium oxide (thick film)				
Encapsulation	Molded thermoplastic				
Substrate	Alumina				
Termination	Solder-coated bronze				



Note

(1) Dimensions includes the terminals



www.vishay.com

Vishay Techno

PERFORMANCE				
TEST	CONDITIONS OF TEST	TEST LIMITS		
Thermal shock	-55 °C to +150 °C, 1000 cycles, 15 min at each extreme	± 1.0 % ΔR		
High temperature exposure	1000 h at 155 °C	± 1.0 % ΔR		
Biased humidity	+85 °C, 85 % RH, 10 % rated power ⁽¹⁾ , 1000 h	± 2.0 % ΔR		
Mechanical shock	100 g's for 11 ms, 5 pulses	± 0.5 % ΔR		
Vibration	Frequency varied 10 Hz to 500 Hz in 1 min, 3 directions, 9 h	± 0.5 % ΔR		
Load life	1000 h at rated power, +70 °C, 1.5 h "ON", 0.5h "OFF"	± 1.0 % ΔR		
Resistance to solder heat	+260 °C solder, 10 s to 12 s dwell, 25 mm/s emergence	± 1.0 % ΔR		

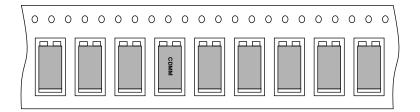
Note

⁽¹⁾ Applied voltage is based on the critical resistance value, not to exceed 500 V

PACKAGING					
MODEL	TAPE WIDTH	DIAMETER	PIECES/REEL	CODE	
			1200	EF	
CDMM	24 mm / ambaggad plactic	330 mm / 13"	1000	E1	
CDMIM	24 mm / embossed plastic	330 mm / 13	500	E5	
			250	ET	

Note

• Embossed carrier tape per EIA-481



The above image shows the orientation of the parts in the reel



Legal Disclaimer Notice

Vishay

Disclaimer

ALL PRODUCT, PRODUCT SPECIFICATIONS AND DATA ARE SUBJECT TO CHANGE WITHOUT NOTICE TO IMPROVE RELIABILITY, FUNCTION OR DESIGN OR OTHERWISE.

Vishay Intertechnology, Inc., its affiliates, agents, and employees, and all persons acting on its or their behalf (collectively, "Vishay"), disclaim any and all liability for any errors, inaccuracies or incompleteness contained in any datasheet or in any other disclosure relating to any product.

Vishay makes no warranty, representation or guarantee regarding the suitability of the products for any particular purpose or the continuing production of any product. To the maximum extent permitted by applicable law, Vishay disclaims (i) any and all liability arising out of the application or use of any product, (ii) any and all liability, including without limitation special, consequential or incidental damages, and (iii) any and all implied warranties, including warranties of fitness for particular purpose, non-infringement and merchantability.

Statements regarding the suitability of products for certain types of applications are based on Vishay's knowledge of typical requirements that are often placed on Vishay products in generic applications. Such statements are not binding statements about the suitability of products for a particular application. It is the customer's responsibility to validate that a particular product with the properties described in the product specification is suitable for use in a particular application. Parameters provided in datasheets and / or specifications may vary in different applications and performance may vary over time. All operating parameters, including typical parameters, must be validated for each customer application by the customer's technical experts. Product specifications do not expand or otherwise modify Vishay's terms and conditions of purchase, including but not limited to the warranty expressed therein.

Hyperlinks included in this datasheet may direct users to third-party websites. These links are provided as a convenience and for informational purposes only. Inclusion of these hyperlinks does not constitute an endorsement or an approval by Vishay of any of the products, services or opinions of the corporation, organization or individual associated with the third-party website. Vishay disclaims any and all liability and bears no responsibility for the accuracy, legality or content of the third-party website or for that of subsequent links.

Except as expressly indicated in writing, Vishay products are not designed for use in medical, life-saving, or life-sustaining applications or for any other application in which the failure of the Vishay product could result in personal injury or death. Customers using or selling Vishay products not expressly indicated for use in such applications do so at their own risk. Please contact authorized Vishay personnel to obtain written terms and conditions regarding products designed for such applications.

No license, express or implied, by estoppel or otherwise, to any intellectual property rights is granted by this document or by any conduct of Vishay. Product names and markings noted herein may be trademarks of their respective owners.