

Analog Linear Displacement Sensor



LINKS TO ADDITIONAL RESOURCES



QUICK REFERENCE DATA					
Sensor type	LINEAR, conductive plastic				
Output type	Output by wires				
Market appliance	Industrial				
Dimensions	Diameter 1/2" (12.7 mm)				

FEATURES

 Conductive plastic potentiometer technology. Infinite resolution



RoHS

COMPLIANT

- Anodized light alloy housing
- Stainless steel floating shaft
- Flange mounting
- · Wire outputs
- Material categorization: for definitions of compliance please see <u>www.vishay.com/doc?99912</u>

ELECTRICAL SPECIFICATIONS										
PARAMETER										
Theoretical electrical travel					UET +1 mi	m to 0 mm				
Independent linearity standard					± 0.	5 %				
Independent linearity optional			± 0	.1 % (UET	≥ 50 mm),	± 0.25 % (UET < 50 r	nm)		
Tolerance on R _n					± 20	0 %				
Temperature coefficient		-300 ± 300 ppm/°C								
Wiper current	≤ 1 mA									
Recommended load impedance	≥ 1000 R _n									
Dielectric strength		500 V _{RMS} , 50 Hz, 1 min								
Insulation resistance	≥ 10 GΩ at 500 V _{DC}									
Output smoothness	≤ 0.1 %									
Useful electrical travel (UET)	10 mm 25 mm 50 mm 75 mm 100 mm 120 mm 150 mm 200 mm 250 mm 3				300 mm					
Power rating at +70 °C (0.2 W/cm of travel)	0.2 W	0.5 W	1.0 W	1.5 W	2.0 W	2.0 W	3.0 W	4.0 W	5.0 W	6.0 W
Total resistance R _n	$\begin{array}{c ccccccccccccccccccccccccccccccccccc$									

MECHANICAL SPECIFICATIONS										
PARAMETE	R									
Mechanical t	ravel	UET + 4 mm								
Driving force		≤ 2 N								
Backlash		< 15 μm								
Protection cl	ass	IP 64								
Maximum dis	splacement speed	1.5 m/s								
Mounting		1 block (UET < 100 mm) and 2 blocks (UET ≥ 100 mm)								
Useful electri	ical travel (UET)	10 mm	25 mm	50 mm	75 mm	100 mm	150 mm	200 mm	250 mm	300 mm
Weight	Shaft + wiper	4 g	6 g	8 g	11 g	13 g	18 g	23 g	28 g	33 g
	Sensor	20 g	22 g	27 g	30 g	40 g	51 g	65 g	75 g	86 g

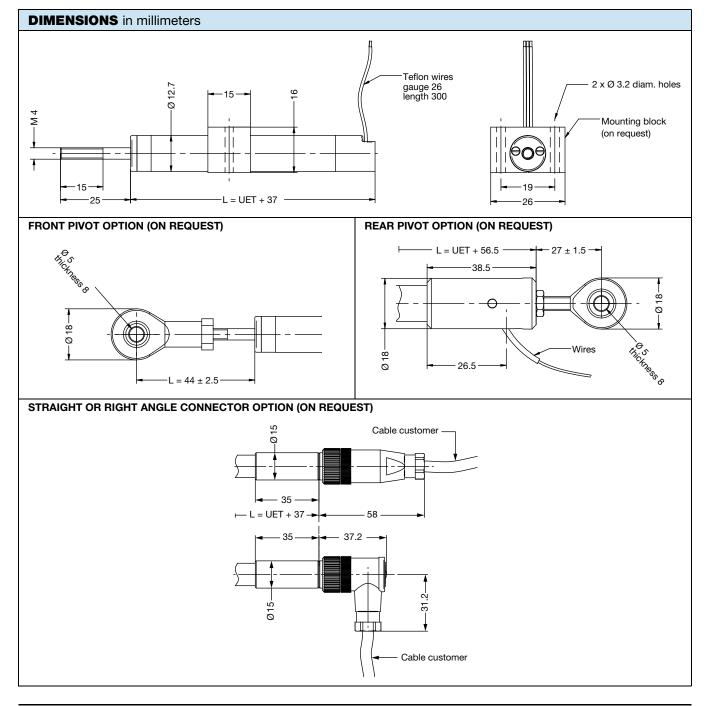
PERFORMANCE						
PARAMETER						
Operating temperature range	-40 °C to +105 °C					
Storage temperature range	-55 °C to +125 °C					
Life	20M cycles					

Note

· Nothing stated herein shall be construed as a guarantee of quality or durability

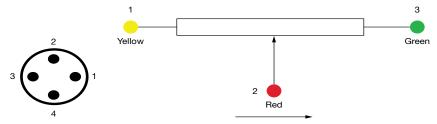


SAP PART NUMBERING GUIDELINES										
MODEL	USEFUL ELECTRICAL TRAVEL (mm)	TYPE	VALUE	LINEARITY	LEADS	PACKAGING				
RP12	010 025 050 075 100 150 200 250 300	L = linear	222 = 2K2 472 = 4K7 103 = 10K 223 = 22K In accordance with UET, see "Electrical Specifications"	B = 0.5 %	W = wire	b = bulk				





ELECTRICAL DIAGRAM

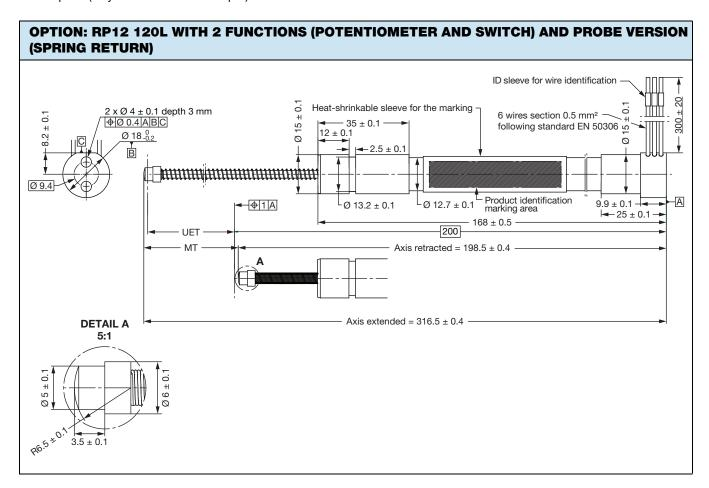


Direction of wiper displacement with shaft extended

CONNECTION

OPTIONS (on request)

- · Other linearity
- Probe version for UET < 100 mm (spring and tip)
- Low driving force version (≤ 30 cN/ IP 50)
- Lateral or axial cable output
- Binder 713-M12 series straight connector output
- Binder 713-M12 series right angle connector output
- · Male socket fitted on connector
- · Additional mounting block
- Front pivot
- Rear pivot (only with lateral cable output)





Legal Disclaimer Notice

Vishay

Disclaimer

ALL PRODUCT, PRODUCT SPECIFICATIONS AND DATA ARE SUBJECT TO CHANGE WITHOUT NOTICE TO IMPROVE RELIABILITY, FUNCTION OR DESIGN OR OTHERWISE.

Vishay Intertechnology, Inc., its affiliates, agents, and employees, and all persons acting on its or their behalf (collectively, "Vishay"), disclaim any and all liability for any errors, inaccuracies or incompleteness contained in any datasheet or in any other disclosure relating to any product.

Vishay makes no warranty, representation or guarantee regarding the suitability of the products for any particular purpose or the continuing production of any product. To the maximum extent permitted by applicable law, Vishay disclaims (i) any and all liability arising out of the application or use of any product, (ii) any and all liability, including without limitation special, consequential or incidental damages, and (iii) any and all implied warranties, including warranties of fitness for particular purpose, non-infringement and merchantability.

Statements regarding the suitability of products for certain types of applications are based on Vishay's knowledge of typical requirements that are often placed on Vishay products in generic applications. Such statements are not binding statements about the suitability of products for a particular application. It is the customer's responsibility to validate that a particular product with the properties described in the product specification is suitable for use in a particular application. Parameters provided in datasheets and / or specifications may vary in different applications and performance may vary over time. All operating parameters, including typical parameters, must be validated for each customer application by the customer's technical experts. Product specifications do not expand or otherwise modify Vishay's terms and conditions of purchase, including but not limited to the warranty expressed therein.

Hyperlinks included in this datasheet may direct users to third-party websites. These links are provided as a convenience and for informational purposes only. Inclusion of these hyperlinks does not constitute an endorsement or an approval by Vishay of any of the products, services or opinions of the corporation, organization or individual associated with the third-party website. Vishay disclaims any and all liability and bears no responsibility for the accuracy, legality or content of the third-party website or for that of subsequent links.

Except as expressly indicated in writing, Vishay products are not designed for use in medical, life-saving, or life-sustaining applications or for any other application in which the failure of the Vishay product could result in personal injury or death. Customers using or selling Vishay products not expressly indicated for use in such applications do so at their own risk. Please contact authorized Vishay personnel to obtain written terms and conditions regarding products designed for such applications.

No license, express or implied, by estoppel or otherwise, to any intellectual property rights is granted by this document or by any conduct of Vishay. Product names and markings noted herein may be trademarks of their respective owners.