DC Line Filters Normal Mode for Signal Line, Through-Hole Type, SBT Series



Overview

The KEMET SBT coils are normal mode chokes with a wide variety of characteristics. These through-hole toroidal coils are designed with our proprietary ferrite cores and are suitable for noise countermeasure in DC signal line circuits.

Applications

- Audio-visual equipment
- · Office automation equipment
- Digital appliances
- Home appliances
- · Power supplies

Benefits

- Proprietary Nickel-Zinc (Ni-Zn) ferrite core
- Operating temperature range from -25°C to +75°C
- RoHS Compliant

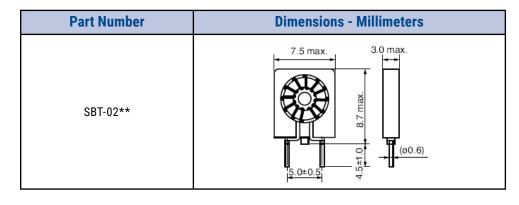


Part Number System

SBT-02	08	Т
Series	Inductance Code (µH)	Packaging Type
SBT-02	08 = 8 μH 10 = 10 μH 40 = 40 μH 60 = 60 μH	Blank = Bulk T = Tape & Reel TF = Flat taping



Dimensions – Millimeters



Environmental Compliance

All KEMET DC line filters are RoHS Compliant.



Performance Characteristics

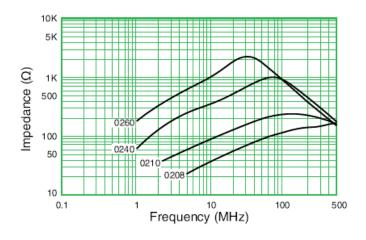
Item	Performance Characteristics	
Rated Voltage	50 VDC	
Rated Current	500 mA	
Rated Inductance Range	8 – 60 μH	
Inductance Measurement Condition	1 kHz, 70 mA	
Inductance Tolerance	±35% & ±50%	
Rated DC Resistance Range	20 – 50 mΩ maximum	
Operating Temperature	-25°C to +70°C (not including self-temperature rise)	



Table 1	- Ratings	& Part	Number	Reference
	natingo	wi wi c		

Part Number	Rated Voltage DC (V)	Rated Current (mA)	Inductance (µH)	DC Resistance/Line (mΩ) Maximum	Weight (g)
SBT-0208	50	500	8 ±50%	20	0.24
SBT-0208T	50	500	8 ±50%	20	0.24
SBT-0208TF	50	500	8 ±50%	20	0.24
SBT-0210	50	500	10 ±50%	20	0.24
SBT-0210T	50	500	10 ±50%	20	0.24
SBT-0210TF	50	500	10 ±50%	20	0.24
SBT-0240	50	500	40 ±35%	34	0.24
SBT-0240T	50	500	40 ±35%	34	0.24
SBT-0240TF	50	500	40 ±35%	34	0.24
SBT-0260	50	500	60 ±35%	50	0.26
SBT-0260T	50	500	60 ±35%	50	0.26
SBT-0260TF	50	500	60 ±35%	50	0.26

Frequency Characteristics

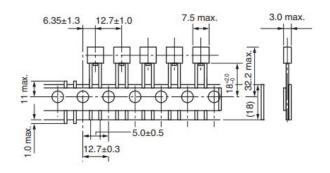


Packaging

Part Type	Packaging Type	Pieces per Package	Pieces per Box
SBT-02**	Bulk	100	18,000
SBT-02**T	Tape & Reel	2,000	12,000
SBT-02**TF	Flat taping	1,000	10,000

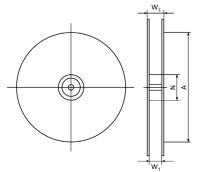


Taping Specifications



Reel Specifications

Reel Dimensions - Millimeters



Α	N	W ₁ +1.0, -0.0	W ₂ Maximum
360.0	140.0	44.0	50.2



Handling Precautions

Precautions for product storage

DC Line Filters should be stored in normal working environments. While the chokes themselves are quite robust in other environments, solderability will be degraded by exposure to high temperatures, high humidity, corrosive atmospheres, and long term storage.

KEMET recommends that maximum storage temperature not exceed 40°C and maximum storage humidity not exceed 70% relative humidity. Atmospheres should be free of chlorine and sulfur bearing compounds. Temperature fluctuations should be minimized to avoid condensation on the parts. Do not store near strong magnetic fields, as this might magnetize the product.

For optimized solderability, DC line filter stock should be used promptly, preferably within six months of receipt.

Product temperature rise values

The values listed for temperature rise are the result of self-heating in wires when the rated current (commercial frequency) is applied. When using, check and evaluate the value of the core temperature rise under actual operating conditions.



KEMET Electronics Corporation Sales Offices

For a complete list of our global sales offices, please visit www.kemet.com/sales.

Disclaimer

YAGEO Corporation and its affiliates do not recommend the use of commercial or automotive grade products for high reliability applications or manned space flight.

All product specifications, statements, information and data (collectively, the "Information") in this datasheet are subject to change. The customer is responsible for checking and verifying the extent to which the Information contained in this publication is applicable to an order at the time the order is placed. All Information given herein is believed to be accurate and reliable, but it is presented without guarantee, warranty, or responsibility of any kind, expressed or implied.

Statements of suitability for certain applications are based on KEMET Electronics Corporation's ("KEMET") knowledge of typical operating conditions for such applications, but are not intended to constitute – and KEMET specifically disclaims – any warranty concerning suitability for a specific customer application or use. The Information is intended for use only by customers who have the requisite experience and capability to determine the correct products for their application. Any technical advice inferred from this Information or otherwise provided by KEMET with reference to the use of KEMET's products is given gratis, and KEMET assumes no obligation or liability for the advice given or results obtained.

Although KEMET designs and manufactures its products to the most stringent quality and safety standards, given the current state of the art, isolated component failures may still occur. Accordingly, customer applications which require a high degree of reliability or safety should employ suitable designs or other safeguards (such as installation of protective circuitry or redundancies) in order to ensure that the failure of an electrical component does not result in a risk of personal injury or property damage.

Although all product-related warnings, cautions and notes must be observed, the customer should not assume that all safety measures are indicated or that other measures may not be required.

When providing KEMET products and technologies contained herein to other countries, the customer must abide by the procedures and provisions stipulated in all applicable export laws and regulations, including without limitation the International Traffic in Arms Regulations (ITAR), the US Export Administration Regulations (EAR) and the Japan Foreign Exchange and Foreign Trade Act.

KEMET is a registered trademark of KEMET Electronics Corporation.