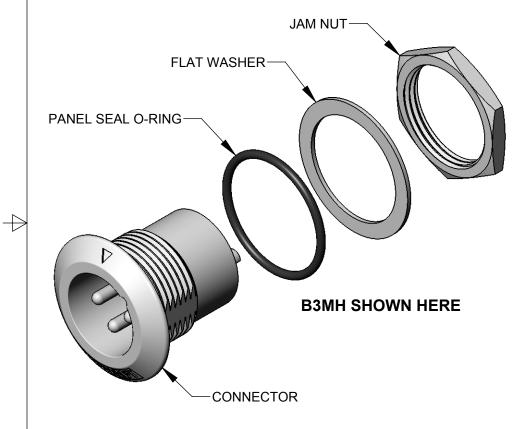
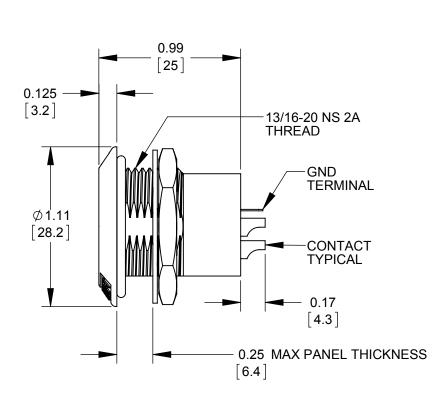
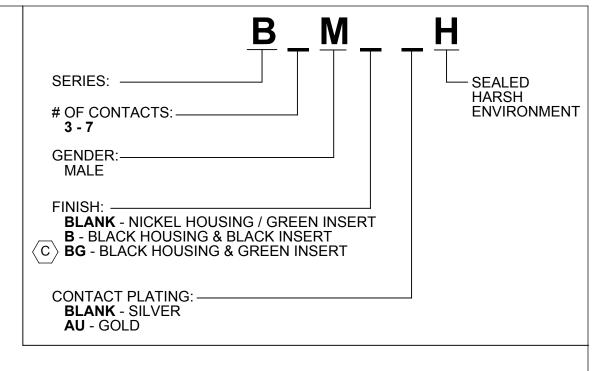
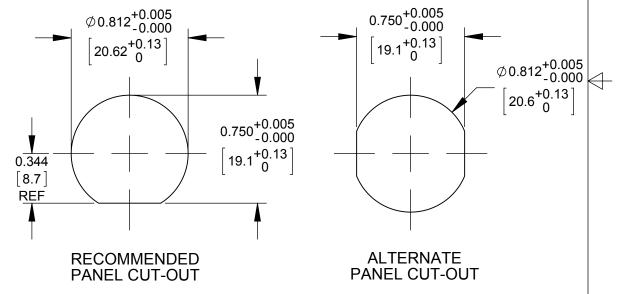


CONTACT PINS AS VIEWED FACING MALE CONNECTOR









NOTES:

- 1. MATERIALS:
 HOUSING ZINC ALLOY, NICLEL PLATED OR BLACK FINISH
 INSULATOR THERMOPLASTIC, GREEN OR BLACK
 CONTACTS COPPER ALLOY, SILVER OR GOLD PLATED
 GROUND TERMINAL COPPER ALLOY, TIN PLATED
 JAM NUT COPPER ALLOY, NICKEL PLATED
 WASHER STEEL, NICKEL PLATED
 O-RING NITRILE (BUNA-N)
- D 2. THESE PRODUCTS ARE NOT ROHS COMPLIANT DUE TO EPOXY SEAL MATERIAL.

(CUSTOMER DRAWING)

						THIS DRAWING DESCRIBES A DESIGN CONSIDERED PROPRIETARY IN NATURE, DEVELOPED AND MANUFACTURED BY SWITCHCRAFT INC. AND IS RELEASED ON A CONFIDENTIAL BASIS FOR IDENTIFICATION PURPOSES ONLY.							
					UNLESS OTHERWISE SPECIFIED	SIZE	V	VIDTH	MULT		LBS/M	TEMPER	
					1. ALL DIMENSIONS IN INCHES [mm]	FINISH				MATERIAL			
D	27816	11/18/16	PC	TJK	- TWO PLACE DECIMALS ±0.02 [0.5]	SPEC No.			SPEC No.				
С	27334	7/30/14	TJK	TJK	- THREE PLACE DECIMALS ±0.005 [0.13]	FIRST USED ON		SCALE 1.5:1				¨	
В	INSERTS UPDATE, GASKET TO O-RING	7/10/14	TJK	TJK		DATE DRAWN	٥.	CHKD PNK	APVD SRC				
Α	PRELIMINARY	4/17/14	TJK	TJK		4/16/12 PNK 4		4/16/12	4/16/12		SHEET 1	of 1	
REV	ECO NUMBER	DATE	BY	APVD		NAMEB-SERIES PANEL MOUNT MALE			PART No.		RE		
REVISIONS				1	DO NOT SCALE DRAWING	SEALED XLR RECEPTACLE				B_MH SERIES D)