SIEMENS

Data sheet US2:14BUA32AC



Non-reversing motor starter Size 00 Three phase full voltage Solid-state overload relay OLRelay amp range 0.25-1A 220-240/440-480VAC 60HZ coil Combination type No enclosure

Figure similar

design of the product seature ESP200 overload relay; Dual voltage coil General technical data weight [[b] 3 ib Height x Width x Depth [in] 7.44 x 5.75 x 3.75 in Not finger-safe installation altitude [ft] at height above sea level maximum ambient temperature [*F] during storage -22 +149 *F during operation -4 +104 *F ambient temperature during operation -20 +65 *C during operation -20 +65 *C during operation -20 +40 *C country of origin Mexico Horspower ratings yielded mechanical performance [hp] for 3-phase AC motor at 4200/208 V rated value 0.17 hp at 4360/480 V rated value 0.17 hp at 4575/600 V rated value 0.5 hp Contactor size of contactor number of NC contacts for main contacts 3 operating voltage for main current circuit at AC at 60 Hz maximum operational current at AC at 600 V rated value 9 A mechanical service life (switching cycles) of the main contacts typical number of NC contacts at contactor for auxiliary contacts number of NC contacts at contactor for auxiliary contacts number of NC contacts at contactor for auxiliary contacts number of NC contacts at contactor for auxiliary contacts number of NC contacts at contactor for auxiliary contacts number of NC contacts at contactor for auxiliary contacts number of NC contacts at contactor for auxiliary contacts number of NC contacts at contactor for auxiliary contacts number of NC contacts at contactor for auxiliary contacts number of NC contacts at contactor for auxiliary contacts number of NC contacts at contactor for auxiliary contacts number of NC contacts at contactor for auxiliary contacts number of NC contacts at contactor for auxiliary contacts number of voltage of the control supply voltage control supply voltage AC	product brand name	Class 14
Weight [b] 3 lb Height x Width x Depth [in] 7.44 x 5.75 x 3.75 in touch protection against electrical shock Not finger-safe installation altitude [ft] at height above sea level maximum ambient temperature ["Ft] 4 uning storage 22 +149 "F 4 during storage -22 +149 "F 4 during storage -22 +149 "F 4 during operation -4 +104 "F ambient temperature 6 during storage -30 +65 "C 6 during operation -20 +40 "C country of origin Mexico Horsepower ratings yielded mechanical performance [hp] for 3-phase AC motor at 200/208 V rated value 0.17 hp at 220/230 V rated value 0.17 hp at 480/480 V rated value 0.33 hp at 480/480 V rated value 0.5 hp Contactor size of contactor NEMA controller size 00 number of NO contacts for main contacts 3 operating voltage for main current circuit at AC at 60 Hz maximum operational current at AC at 600 V rated value 9 A mechanical service life (switching cycles) of the main contacts typical fundational service life (switching cycles) of the main contacts 10 number of NO contacts at contactor for auxiliary contacts 11 number of NO contacts at contactor for auxiliary contacts 11 number of NO contacts at contactor for auxiliary contacts 11 number of NO contacts at contactor for auxiliary contacts 11 number of NO contacts at contactor for auxiliary contacts 11 number of NO contacts at contactor for auxiliary contacts 11 number of NO contacts at contactor for auxiliary contacts 11 number of NO contacts at contactor for auxiliary contacts 11 number of NO contacts at contactor for auxiliary contacts 11 number of NO contacts at contactor for auxiliary contacts 11 number of NO contacts at contactor for auxiliary contacts 11 number of NO contacts at contactor for auxiliary contacts 11 number of NO contacts at contactor for auxiliary contacts 11 number of NO contacts at contactor for auxiliary contacts 11 number of NO contacts at contactor for auxiliary contacts 11 number of NO contacts 12 number of NO con	design of the product	Full-voltage non-reversing motor starter
Height x Width x Depth [in] 7.44 × 5.75 × 3.75 in Not finger-safe Not finger-safe	special product feature	ESP200 overload relay; Dual voltage coil
Height x Width x Depth [in] touch protection against electrical shock installation altitude [ft] at height above sea level maximum ambient temperature ['F] • during storage • during operation ambient temperature • during storage • during storage • during operation -20 +40 °F • during operation -20 +65 °C • during operation -20 +40 °C country of origin Mexico Mexico Mexico 1 at 200/208 V rated value - at 220/230 V rated value - at 450/480 V rated value - at 575/600 V rated value - at	General technical data	
installation altitude [ft] at height above sea level maximum ambient temperature [°F] • during storage • during storage • during operation ambient temperature • during storage • during operation	weight [lb]	3 lb
installation altitude [ft] at height above sea level maximum ambient temperature [*F] • during storage • during operation • country of origin Mexico Horsepower ratings yielded mechanical performance [hp] for 3-phase AC motor • at 200/208 V rated value • at 220/230 V rated value • at 460/480 V rated value • at 4675/600 V rated value • at 575/600 V rated value • at 575/600 V rated value • at 575/600 V rated value • one of NO contacts for main contacts operating voltage for main current circuit at AC at 60 Hz maximum operational current at AC at 600 V rated value operational current at AC at 600 V rated value operational current at AC at 600 V rated value operational current at AC at 600 V rated value operational current of NO contacts for main contacts operating voltage for main current circuit at AC at 60 Hz maximum operational current at AC at 600 V rated value operational current of NO contacts of contacts at contactor for auxiliary contacts number of NO contacts at contactor for auxiliary contacts number of NO contacts at contactor for auxiliary contacts number of NO contacts at contactor for auxiliary contacts number of NO contacts at contactor for auxiliary contacts number of NO contacts at contactor for auxiliary contacts number of NO contacts at contactor for auxiliary contacts number of NO contacts at contactor for auxiliary contacts number of NO contacts at contactor for auxiliary contacts number of NO contacts at contactor for auxiliary contacts number of NO contacts at contactor for auxiliary contacts number of NO contacts at contactor for auxiliary contacts number of NO contacts at contactor for auxiliary contacts 1	Height x Width x Depth [in]	7.44 × 5.75 × 3.75 in
ambient temperature [*F] • during storage • during operation ambient temperature • during storage • during operation • during storage • during operation country of origin Horsepower ratings yielded mechanical performance [hp] for 3-phase AC motor • at 200/208 V rated value • at 220/230 V rated value • at 220/230 V rated value • at 460/480 V rated value • at 575/600 V rated value • at 575/600 V rated value • at 575/600 V rated value operating voltage for main contacts size of contactor number of NO contacts for main contacts operating voltage for main current circuit at AC at 60 Hz maximum operational current at AC at 600 V rated value poperational current at AC at 600 V rated value mechanical service life (switching cycles) of the main contacts typical Auxiliary contact number of NO contacts at contactor for auxiliary contacts number of NO contacts at contactor for auxiliary contacts number of NO contacts at contactor for auxiliary contacts number of NO contacts at contactor for auxiliary contacts number of NO contacts at contactor for auxiliary contacts number of NO contacts at contactor for auxiliary contacts number of NO contacts at contactor for auxiliary contacts number of total auxiliary contacts maximum contact rating of auxiliary contacts maximum 8 contact rating of auxiliary contacts of contactor according to UL Coil type of voltage of the control supply voltage AC	touch protection against electrical shock	Not finger-safe
 during storage during operation during operation during storage during operation 20 +65 °C during operation 20 +40 °C country of origin Mexico Horsepower ratings yielded mechanical performance [hp] for 3-phase AC motor at 200/208 V rated value at 220/230 V rated value 0.17 hp at 2575/600 V rated value 0.33 hp at 575/600 V rated value 0.5 hp Contactor size of contactor main contacts operating voltage for main current circuit at AC at 60 Hz maximum operating voltage for main current circuit at AC at 60 Hz maximum operatincal service life (switching cycles) of the main contacts typical Auxiliary contact number of NO contacts at contactor for auxiliary contacts number of NO contacts at contactor for auxiliary contacts number of NO contacts at contactor for auxiliary contacts number of NO contacts at contactor for auxiliary contacts number of NO contacts at contactor for auxiliary contacts number of NO contacts at contactor for auxiliary contacts number of NO contacts at contactor for auxiliary contacts number of NO contacts at contactor for auxiliary contacts number of NO contacts at contactor for auxiliary contacts number of NO contacts at contactor for auxiliary contacts number of NO contacts at contactor for auxiliary contacts number of volume of volume of contactor according to UI. 	installation altitude [ft] at height above sea level maximum	6560 ft
during operation ambient temperature during storage during operation during operation country of origin Horsepower ratings yielded mechanical performance [hp] for 3-phase AC motor at 200/208 V rated value at 200/230 V rated value at 460/480 V rated value at 4575/600 V rated value o.5 hp Contactor size of contactor number of NO contacts for main current circuit at AC at 60 Hz maximum operating voltage for main current circuit at AC at 60 Hz maximum operational current at AC at 600 V rated value poperational current at	ambient temperature [°F]	
ambient temperature • during storage • during operation country of origin Horsepower ratings yielded mechanical performance [hp] for 3-phase AC motor • at 200/208 V rated value • at 220/230 V rated value • at 460/480 V rated value • at 575/600 V rated value D.17 hp • at 575/600 V rated value size of contactor number of NO contacts for main contacts operating voltage for main current circuit at AC at 60 Hz maximum operational current at AC at 600 V rated value mechanical service life (switching cycles) of the main contacts typical Auxiliary contact number of NO contacts at contactor for auxiliary contacts number of NO contacts at contactor for auxiliary contacts number of NO contacts at contactor for auxiliary contacts number of NO contacts at contactor for auxiliary contacts number of NO contacts at contactor for auxiliary contacts number of NO contacts at contacts maximum 8 contact rating of auxiliary contacts maximum 8 contact rating of auxiliary contacts of contactor according to UL Coil type of voltage of the control supply voltage AC	 during storage 	-22 +149 °F
• during storage • during operation country of origin Horsepower ratings yielded mechanical performance [hp] for 3-phase AC motor • at 200/208 V rated value • at 220/230 V rated value • at 8575/600 V rated value • at 875/600 V rated value • at 875/600 V rated value • Size of contactor number of NO contacts for main contacts aperating voltage for main current circuit at AC at 60 Hz maximum operational current at AC at 600 V rated value poperational current at AC at 600 V rated value mechanical service life (switching cycles) of the main contacts typical Auxiliary contact number of NO contacts at contactor for auxiliary contacts number of NO contacts at contactor for auxiliary contacts number of NO contacts at contactor for auxiliary contacts number of NO contacts at contacts maximum 8 contact rating of auxiliary contacts maximum 8 contact rating of auxiliary contacts of contactor according to UL Coil type of voltage of the control supply voltage AC	during operation	-4 +104 °F
• during operation country of origin Mexico Horsepower ratings yielded mechanical performance [hp] for 3-phase AC motor • at 200/208 V rated value • at 220/230 V rated value • at 460/480 V rated value • at 575/600 V rated value Size of contactor number of NO contacts for main contacts operating voltage for main current circuit at AC at 60 Hz maximum operational current at AC at 600 V rated value perchanical service life (switching cycles) of the main contacts typical Auxiliary contact number of NC contacts at contactor for auxiliary contacts number of NO contacts at contactor for auxiliary contacts number of NO contacts at contactor for auxiliary contacts number of total auxiliary contacts maximum contact rating of auxiliary contacts of contactor according to UL Coil type of voltage of the control supply voltage AC	ambient temperature	
country of origin Mexico Horsepower ratings yielded mechanical performance [hp] for 3-phase AC motor • at 200/208 V rated value • at 220/230 V rated value • at 460/480 V rated value • at 575/600 V rated value Size of contactor size of contacts for main contacts soperating voltage for main current circuit at AC at 60 Hz maximum operational current at AC at 600 V rated value mechanical service life (switching cycles) of the main contacts typical Auxillary contact number of NO contacts at contactor for auxiliary contacts number of NO contacts at contactor for auxiliary contacts number of NO contacts at contactor for auxiliary contacts number of NO contacts at contacts of contactor according to UL Coil type of voltage of the control supply voltage AC	 during storage 	-30 +65 °C
yielded mechanical performance [hp] for 3-phase AC motor • at 200/208 V rated value • at 220/230 V rated value • at 460/480 V rated value • at 460/480 V rated value • at 575/600 V rated value • o.5 hp Contactor size of contactor number of NO contacts for main contacts operating voltage for main current circuit at AC at 60 Hz maximum operational current at AC at 600 V rated value mechanical service life (switching cycles) of the main contacts typical Auxiliary contact number of NO contacts at contactor for auxiliary contacts number of NO contacts at contactor for auxiliary contacts number of NO contacts at contactor for auxiliary contacts number of NO contacts at contactor for auxiliary contacts number of total auxiliary contacts maximum contact rating of auxiliary contacts of contactor according to UL Coil type of voltage of the control supply voltage AC	during operation	-20 +40 °C
yielded mechanical performance [hp] for 3-phase AC motor • at 200/208 V rated value • at 220/230 V rated value • at 460/480 V rated value • at 460/480 V rated value • at 575/600 V rated value • 0.5 hp Contactor size of contactor number of NO contacts for main contacts operating voltage for main current circuit at AC at 60 Hz maximum operational current at AC at 600 V rated value mechanical service life (switching cycles) of the main contacts typical Auxiliary contact number of NC contacts at contactor for auxiliary contacts number of NO contacts at contactor for auxiliary contacts number of NO contacts at contactor for auxiliary contacts number of total auxiliary contacts maximum contact rating of auxiliary contacts of contactor according to UL Coil type of voltage of the control supply voltage AC	country of origin	Mexico
e at 200/208 V rated value e at 220/230 V rated value 0.17 hp e at 460/480 V rated value 0.33 hp e at 575/600 V rated value 0.5 hp Contactor size of contactor number of NO contacts for main contacts operating voltage for main current circuit at AC at 60 Hz maximum operational current at AC at 600 V rated value perational current at AC at 600 V rated value mechanical service life (switching cycles) of the main contacts typical Auxiliary contact number of NC contacts at contactor for auxiliary contacts number of NC contacts at contactor for auxiliary contacts number of total auxiliary contacts maximum contact trating of auxiliary contacts of contactor according to UL Coil type of voltage of the control supply voltage AC	Horsepower ratings	
at 220/230 V rated value at 460/480 V rated value at 575/600 V rated value o.5 hp Contactor size of contactor number of NO contacts for main contacts operating voltage for main current circuit at AC at 60 Hz maximum operational current at AC at 600 V rated value perhanical service life (switching cycles) of the main contacts typical Auxiliary contact number of NO contacts at contactor for auxiliary contacts number of NO contacts at contactor for auxiliary contacts number of total auxiliary contacts maximum contact rating of auxiliary contacts of contactor according to UL Coil type of voltage of the control supply voltage O.17 hp 0.33 hp 0.5 hp NEMA controller size 00 8 600 V 10000000 9 A 100000000 100000000 10000000000000		
at 460/480 V rated value at 575/600 V rated value Contactor size of contactor number of NO contacts for main contacts operating voltage for main current circuit at AC at 60 Hz maximum operational current at AC at 600 V rated value operational service life (switching cycles) of the main contacts typical Auxiliary contact number of NC contacts at contactor for auxiliary contacts number of NO contacts at contactor for auxiliary contacts number of total auxiliary contacts maximum contact rating of auxiliary contacts of contactor according to UL Coil type of voltage of the control supply voltage One of NEMA controller size 00 3 0 1000 V 10	• at 200/208 V rated value	0.17 hp
otatactor size of contactor number of NO contacts for main contacts operating voltage for main current circuit at AC at 60 Hz maximum operational current at AC at 600 V rated value perational service life (switching cycles) of the main contacts typical Auxiliary contact number of NC contacts at contactor for auxiliary contacts number of NO contacts at contactor for auxiliary contacts number of total auxiliary contacts maximum contact rating of auxiliary contacts of contactor according to UL Coil type of voltage of the control supply voltage NEMA controller size 00 NEMA controller size 00 1000 V 000 V 1000 V 1000 V 10000000 10000000 100000000 100000000	• at 220/230 V rated value	0.17 hp
size of contactor size of contactor number of NO contacts for main contacts operating voltage for main current circuit at AC at 60 Hz maximum operational current at AC at 600 V rated value mechanical service life (switching cycles) of the main contacts typical Auxiliary contact number of NC contacts at contactor for auxiliary contacts number of NO contacts at contactor for auxiliary contacts number of total auxiliary contacts maximum sontact rating of auxiliary contacts of contactor according to UL Coil type of voltage of the control supply voltage NEMA controller size 00 NEMA controller size 00 1000 V 000 V 100000000 000000000 100000000 1000000	• at 460/480 V rated value	0.33 hp
size of contactor number of NO contacts for main contacts operating voltage for main current circuit at AC at 60 Hz maximum operational current at AC at 600 V rated value mechanical service life (switching cycles) of the main contacts typical Auxiliary contact number of NC contacts at contactor for auxiliary contacts number of NO contacts at contactor for auxiliary contacts number of total auxiliary contacts maximum contact rating of auxiliary contacts of contactor according to UL Coil type of voltage of the control supply voltage NEMA controller size 00 3 600 V 100000000 9 A 100000000 100000000 100000000 1000000	• at 575/600 V rated value	0.5 hp
number of NO contacts for main contacts operating voltage for main current circuit at AC at 60 Hz maximum operational current at AC at 600 V rated value mechanical service life (switching cycles) of the main contacts typical Auxiliary contact number of NC contacts at contactor for auxiliary contacts number of NO contacts at contactor for auxiliary contacts number of total auxiliary contacts maximum contact rating of auxiliary contacts of contactor according to UL Coil type of voltage of the control supply voltage 3 600 V 6000	Contactor	
operating voltage for main current circuit at AC at 60 Hz maximum operational current at AC at 600 V rated value mechanical service life (switching cycles) of the main contacts typical Auxiliary contact number of NC contacts at contactor for auxiliary contacts number of NO contacts at contactor for auxiliary contacts number of total auxiliary contacts maximum contact rating of auxiliary contacts of contactor according to UL Coil type of voltage of the control supply voltage 600 V 600 V	size of contactor	NEMA controller size 00
maximum operational current at AC at 600 V rated value mechanical service life (switching cycles) of the main contacts typical Auxiliary contact number of NC contacts at contactor for auxiliary contacts number of total auxiliary contacts at contactor for auxiliary contacts number of total auxiliary contacts maximum contact rating of auxiliary contacts of contactor according to UL Coil type of voltage of the control supply voltage 9 A 100000000 100000000 10000000000000000	number of NO contacts for main contacts	3
mechanical service life (switching cycles) of the main contacts typical Auxiliary contact number of NC contacts at contactor for auxiliary contacts number of NO contacts at contactor for auxiliary contacts number of total auxiliary contacts maximum contact rating of auxiliary contacts of contactor according to UL Coil type of voltage of the control supply voltage 10000000 10000000 100000000 1000000		600 V
contacts typical Auxiliary contact number of NC contacts at contactor for auxiliary contacts number of NO contacts at contactor for auxiliary contacts number of total auxiliary contacts maximum contact rating of auxiliary contacts of contactor according to UL Coil type of voltage of the control supply voltage AC	operational current at AC at 600 V rated value	9 A
number of NC contacts at contactor for auxiliary contacts number of NO contacts at contactor for auxiliary contacts number of total auxiliary contacts maximum contact rating of auxiliary contacts of contactor according to UL Coil type of voltage of the control supply voltage O 10A@600VAC (A600), 5A@600VDC (P600)	· · · · · · · · · · · · · · · · · · ·	10000000
number of NO contacts at contactor for auxiliary contacts number of total auxiliary contacts maximum contact rating of auxiliary contacts of contactor according to UL Coil type of voltage of the control supply voltage 1 1 1 1 1 1 1 1 1 1 1 1 1	Auxiliary contact	
number of total auxiliary contacts maximum contact rating of auxiliary contacts of contactor according to UL Coil type of voltage of the control supply voltage 8 10A@600VAC (A600), 5A@600VDC (P600) 10A@600VAC (A600), 5A@600VDC (P600)	number of NC contacts at contactor for auxiliary contacts	0
contact rating of auxiliary contacts of contactor according to UL Coil type of voltage of the control supply voltage 10A@600VAC (A600), 5A@600VDC (P600) AC	number of NO contacts at contactor for auxiliary contacts	1
to UL Coil type of voltage of the control supply voltage AC	number of total auxiliary contacts maximum	8
type of voltage of the control supply voltage AC		10A@600VAC (A600), 5A@600VDC (P600)
7)	Coil	
control supply voltage	type of voltage of the control supply voltage	AC
	control supply voltage	

• at AC at 60 Hz rated value	220 480 V
holding power at AC minimum	8.6 W
apparent pick-up power of magnet coil at AC	218 VA
apparent holding power of magnet coil at AC	25 VA
operating range factor control supply voltage rated value of magnet coil	0.85 1.1
percental drop-out voltage of magnet coil related to the input voltage	50 %
ON-delay time	19 29 ms
OFF-delay time	10 24 ms
Overload relay	
product function	
overload protection	Yes
phase failure detection	Yes
asymmetry detection	Yes
ground fault detection	Yes
test function	Yes
external reset	No
reset function	Manual, automatic and remote
trip class	CLASS 5 / 10 / 20 (factory set) / 30
adjustable current response value current of the current- dependent overload release	0.25 1 A
tripping time at phase-loss maximum	3 s
relative repeat accuracy	1 %
product feature protective coating on printed-circuit board	Yes
number of NC contacts of auxiliary contacts of overload relay	1
number of NO contacts of auxiliary contacts of overload relay	1
operational current of auxiliary contacts of overload relay	
• at AC at 600 V	5 A
• at DC at 250 V	1 A
contact rating of auxiliary contacts of overload relay according to UL	5A@600VAC (B600), 1A@250VDC (R300)
insulation voltage (Ui)	
 with single-phase operation at AC rated value 	600 V
with multi-phase operation at AC rated value	300 V
Enclosure	
degree of protection NEMA rating	Open device (no enclosure)
design of the housing	NA
Mounting/wiring	
mounting position	Vertical
fastening method	Surface mounting and installation
type of electrical connection for supply voltage line-side	Screw-type terminals
tightening torque [lbf·in] for supply	20 20 lbf·in
type of connectable conductor cross-sections at line-side at AWG cables single or multi-stranded	1x(14 - 2 AWG)
temperature of the conductor for supply maximum permissible	75 °C
material of the conductor for supply	AL or CU
type of electrical connection for load-side outgoing feeder	Screw-type terminals
tightening torque [lbf·in] for load-side outgoing feeder	20 24 lbf·in
type of connectable conductor cross-sections at AWG cables for load-side outgoing feeder single or multi-stranded	2 x (14 - 10 AWG)
temperature of the conductor for load-side outgoing feeder maximum permissible	75 °C
material of the conductor for load-side outgoing feeder	CU
type of electrical connection of magnet coil	screw-type terminals
tightening torque [lbf·in] at magnet coil	5 12 lbf-in
type of connectable conductor cross-sections of magnet coil at AWG cables single or multi-stranded	2 x (16 - 12 AWG)
temperature of the conductor at magnet coil maximum	75 °C

permissible	
material of the conductor at magnet coil	CU
type of electrical connection for auxiliary contacts	screw-type terminals
tightening torque [lbf·in] at contactor for auxiliary contacts	10 15 lbf·in
type of connectable conductor cross-sections at contactor at AWG cables for auxiliary contacts single or multi-stranded	1 x (12 AWG), 2 x (16 - 14 AWG), 2 x (18 - 16 AWG)
temperature of the conductor at contactor for auxiliary contacts maximum permissible	75 °C
material of the conductor at contactor for auxiliary contacts	CU
type of electrical connection at overload relay for auxiliary contacts	screw-type terminals
tightening torque [lbf·in] at overload relay for auxiliary contacts	7 10 lbf·in
type of connectable conductor cross-sections at overload relay at AWG cables for auxiliary contacts single or multi-stranded	2 x (20 - 14 AWG)
temperature of the conductor at overload relay for auxiliary contacts maximum permissible	75 °C
material of the conductor at overload relay for auxiliary contacts	CU
Short-circuit current rating	
design of the fuse link for short-circuit protection of the main circuit required	10kA@600V (Class H or K); 100kA@600V (Class R or J)
design of the short-circuit trip	Thermal magnetic circuit breaker
breaking capacity maximum short-circuit current (Icu)	
• at 240 V	14 kA
• at 480 V	10 kA
• at 600 V	10 kA
certificate of suitability	NEMA ICS 2; UL 508; CSA 22.2, No.14
Further information	

Industrial Controls - Product Overview (Catalogs, Brochures,...)

www.usa.siemens.com/iccatalog

Industry Mall (Online ordering system)

https://mall.industry.siemens.com/mall/en/us/Catalog/product?mlfb=US2:14BUA32AC

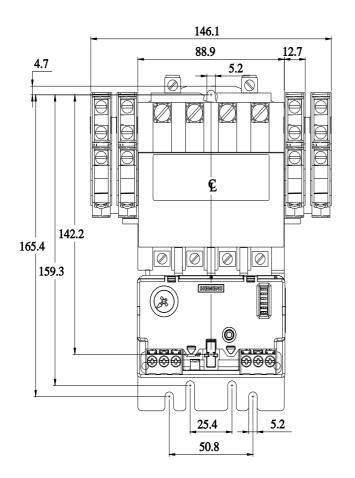
Service&Support (Manuals, Certificates, Characteristics, FAQs,...) https://support.industry.siemens.com/cs/US/en/ps/US2:14BUA32AC

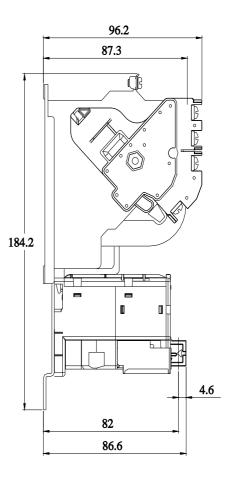
Image database (product images, 2D dimension drawings, 3D models, device circuit diagrams, EPLAN macros, ...)

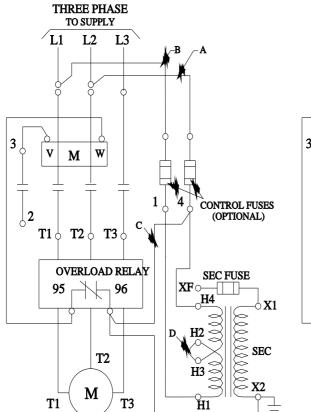
http://www.automation.siemens.com/bilddb/cax_de.aspx?mlfb=US2:14BUA32AC&lang=en

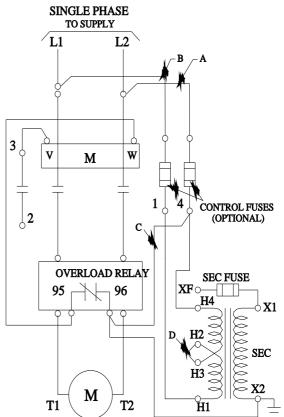
Certificates/approvals

https://support.industry.siemens.com/cs/US/en/ps/US2:14BUA32AC/certificate









last modified:

11/29/2021