

Technical Data Sheet



PEWAN042-20ELKF

Features

• 18 GHz to 26.5 GHz

Laboratory Use

· WR-42 Waveguide Band

Applications

- Antenna MeasurementsWireless Communication
- Microwave Radio Systems
 - Radome Testing
 - Automotive Antenna Test
- Solutions

2.92mm Female End Launch Connector

- Radar Cross Section
- Satellite Antenna Testing

Description

The PEWAN042-20ELKF standard gain horn antenna (also known as waveguide horn) from Pasternack is part of our comprehensive selection of waveguide antennas. This standard gain horn is mated with a WR-42 to 2.92mm Female End Launch waveguide to coaxial adapter and operates from 18 GHz to 26.5 GHz.

Our PEWAN042-20ELKF standard gain horn antenna has a nominal gain of 20 dBi with a Horizontal and Vertical HPBW (Half Power Beam Width) of 17.5 dB and 17.3 dB respectively. Pasternack's 2.92mm Female End Launch to WR-42 standard gain horns are available in 10, 15 and 20 dBi models with pyramidal shape and connectorized input.

Waveguide antennas, such as the PEWAN042-20ELKF are used in a wide variety of applications due to the high-power handling capability, low loss, high directivity, and near constant electrical performance. Our WR-42 waveguide antennas with 2.92mm Female End Launch interface is part of over 40,000 RF, microwave and millimeter wave components from Pasternack available worldwide and Ship same day.

Configuration

Design Coaxial Interface WR-42 Standard Gain Horn 2.92mm Female

20 dBi Nominal Gain

Electrical Specifications

Description	Minimum	Typical	Maximum	Units
Frequency Range	18		26.5	GHz
Naveguide Standard Gain Horn				
Gain		20		dBi
Horizontal Half Power Beam Width		17.5		Degrees
Vertical Half Power Beam Width		17.3		Degrees

Click the following link (or enter part number in "SEARCH" on website) to obtain additional part information including price, inventory and certifications: WR-42 Standard Gain Horn with 20 dBi gain, End Launch 2.92mm Female connector PEWAN042-20ELKF

Pasternack Enterprises, Inc. • P.O. Box 16759, Irvine, CA 92623 **Phone:** (866) 727-8376 or (949) 261-1920 • **Fax:** (949) 261-7451 Sales@Pasternack.com • Techsupport@Pasternack.com







PEWAN042-20ELKF

Mechanical Specifications Size

Length Width Height Weight

RF Connector Type Specification

Waveguide Interface Waveguide Size

Environmental Specifications

5.211 in [132.36 mm] 2.054 in [52.17 mm] 1.524 in [38.71 mm] 0.148 lbs [67.13 g]

2.92mm Female End Launch

WR-42

Compliance Certifications (see product page for current document)

Plotted and Other Data Notes:

Click the following link (or enter part number in "SEARCH" on website) to obtain additional part information including price, inventory and certifications: WR-42 Standard Gain Horn with 20 dBi gain, End Launch 2.92mm Female connector PEWAN042-20ELKF

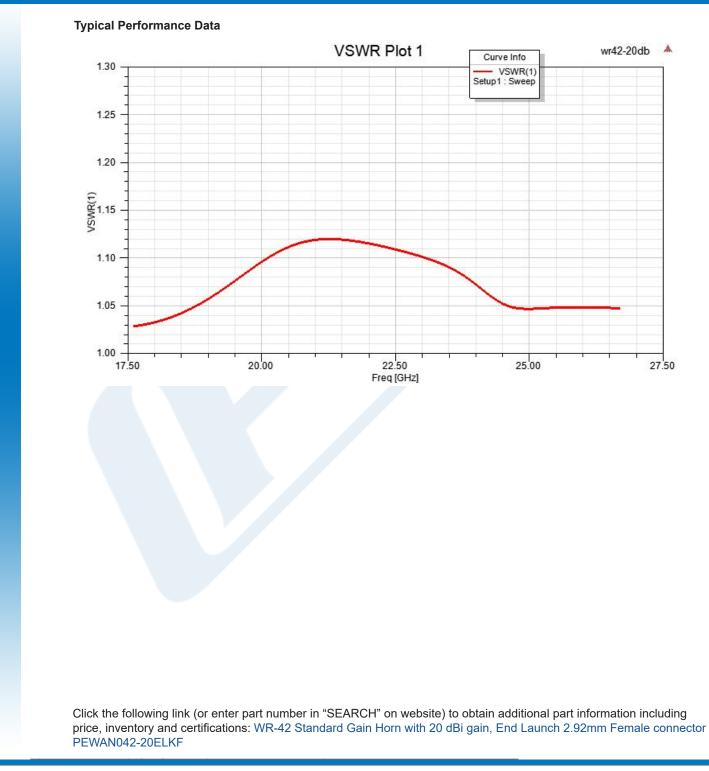
Pasternack Enterprises, Inc. • P.O. Box 16759, Irvine, CA 92623 **Phone:** (866) 727-8376 or (949) 261-1920 • **Fax:** (949) 261-7451 Sales@Pasternack.com • Techsupport@Pasternack.com

Sales@Fastemack.com + Techsupport@Fastemack.com



Technical Data Sheet

PEWAN042-20ELKF



Pasternack Enterprises, Inc. • P.O. Box 16759, Irvine, CA 92623 **Phone:** (866) 727-8376 or (949) 261-1920 • **Fax:** (949) 261-7451 Sales@Pasternack.com • Techsupport@Pasternack.com

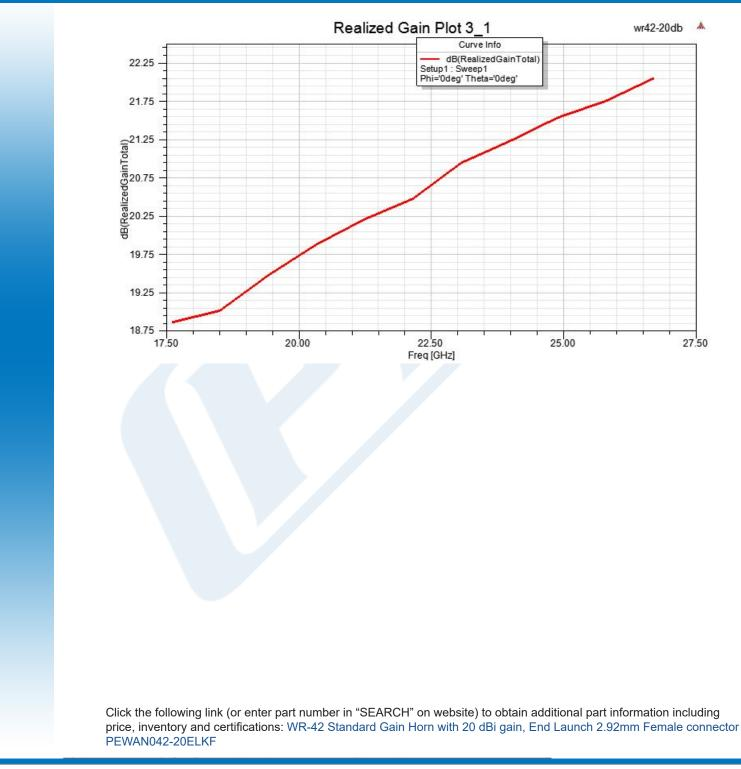
© 2020 Pasternack Enterprises All Rights Reserved





Technical Data Sheet

PEWAN042-20ELKF



Pasternack Enterprises, Inc. • P.O. Box 16759, Irvine, CA 92623 **Phone:** (866) 727-8376 or (949) 261-1920 • **Fax:** (949) 261-7451 Sales@Pasternack.com • Techsupport@Pasternack.com

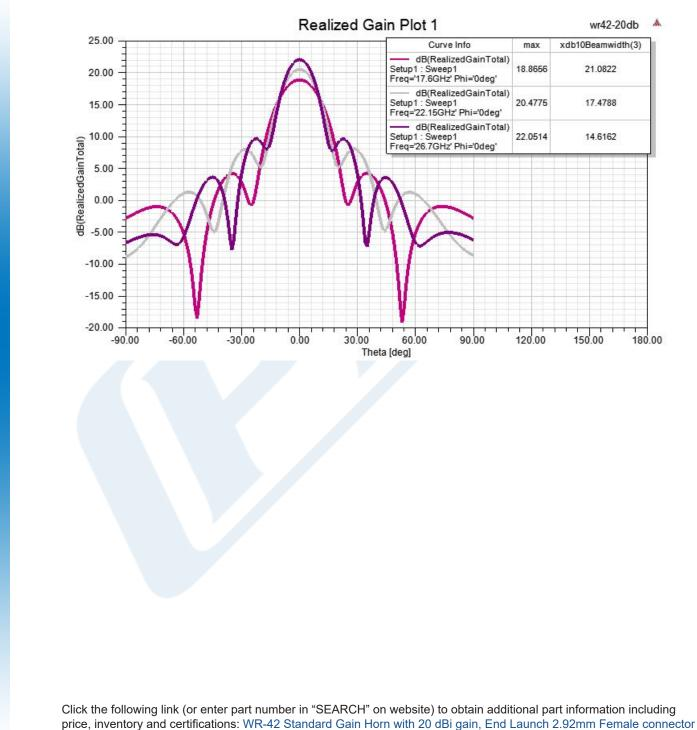
© 2020 Pasternack Enterprises All Rights Reserved





Technical Data Sheet

PEWAN042-20ELKF



PEWAN042-20ELKF

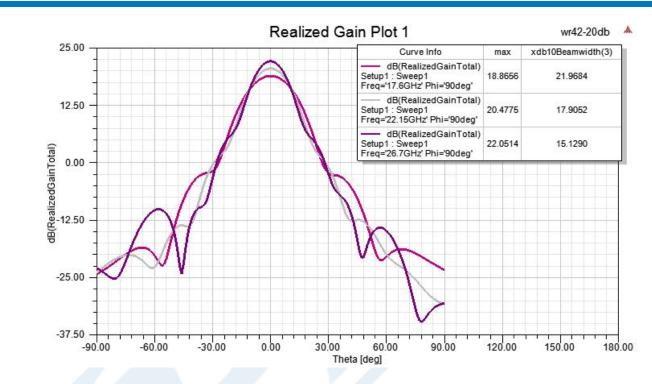
Pasternack Enterprises, Inc. • P.O. Box 16759, Irvine, CA 92623 **Phone:** (866) 727-8376 or (949) 261-1920 • **Fax:** (949) 261-7451 Sales@Pasternack.com • Techsupport@Pasternack.com





Technical Data Sheet

PEWAN042-20ELKF



WR-42 Standard Gain Horn with 20 dBi gain, End Launch 2.92mm Female connector from Pasternack Enterprises has same day shipment for domestic and International orders. Our RF, microwave and millimeter wave products maintain a 99.4% availability and are part of the broadest selection in the industry.

Click the following link (or enter part number in "SEARCH" on website) to obtain additional part information including price, inventory and certifications: WR-42 Standard Gain Horn with 20 dBi gain, End Launch 2.92mm Female connector PEWAN042-20ELKF

URL: https://www.pasternack.com/wr-42-waveguide-standard-gain-horn-antenna-20-dbi-2.92mm-pewan042-20elkf-p.aspx

The information contained in this document is accurate to the best of our knowledge and representative of the part described herein. It may be necessary to make modifications to the part and/or the documentation of the part, in order to implement improvements. Pasternack reserves the right to make such changes as required. Unless otherwise stated, all specifications are nominal. Pasternack does not make any representation or warranty regarding the suitability of the part described herein for any particular purpose, and Pasternack does not assume any liability arising out of the use of any part or documentation.

Pasternack Enterprises, Inc. • P.O. Box 16759, Irvine, CA 92623 **Phone:** (866) 727-8376 or (949) 261-1920 • **Fax:** (949) 261-7451 Sales@Pasternack.com • Techsupport@Pasternack.com

© 2020 Pasternack Enterprises All Rights Reserved

PEWAN042-20ELKF CAD Drawing WR-42 Standard Gain Horn with 20 dBi gain, End Launch 2.92mm Female connector

