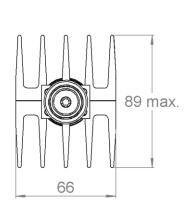
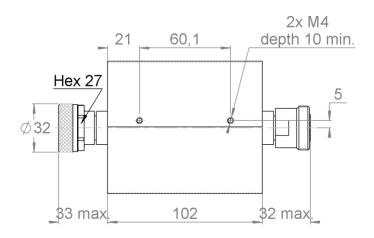


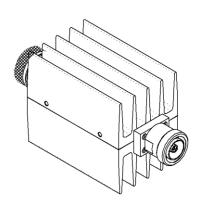


7-16 ATTENUATOR 3 DB 3 GHZ 100W

PAGE 1/2 ISSUE 10-10-18B SERIES ATTENUATOR PART NUMBER R420703110







All dimensions are in mm. Tolerances according ISO 2768 m-H



COMPONENTS	MATERIALS	PLATING (μm)
Body Male center contact	BRASS BERYLLIUM COPPER	BBR 3 GOLD 0.5 OVER NICKEL PHOSPHORUS 2
Female center contact	BERYLLIUM COPPER	GOLD 0.5 OVER NICKEL PHOSPHORUS 2
Outer contact	BRASS	BBR 0.5 OVER SILVER 5
Insulator	PTFE	
Gasket	SILICONE RUBBER	
Substrate	ALUMINA	
Resistor	THICK FILM	
Others parts	ALUMINIUM	BLACK PAINTING





7-16 ATTENUATOR 3 DB 3 GHZ 100W

PAGE 2/2	ISSUE 10-10-18B	SERIES ATTENUATOR	PART NUMBER R420703110
-----------------	-----------------	----------------------	-------------------------------

ELECTRICAL CHARACTERISTICS

Frequency (GHz)	DC - 1	1 - 2	2 - 3
V.S.W.R (≤)	1.10	1.25	1.30
Deviation(±dB)	1	1	1

Operating Frequency Range	DC - 3	GHz
Impedance	50	Ω
Nominal Attenuation	3	dB
Peak power at 25°C (1µs, 1‰)	5000	W
Average power at 25°C	100	W (Free Air Cooled)
		W (Conduction Cooled)

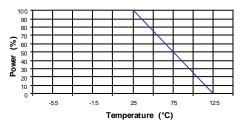
MECHANICAL CHARACTERISTICS

(Connectors	7-16	Male Female	IEC 169-4
١	Weight	870,4800	g	

ENVIRONMENTAL CHARACTERISTICS

Opera	ting temperature range	-55 /+125	°C	
Storag	ge temperature range	-55 /+125	°C	

Power derating Versus temperature



SPECIFICATION

OTHER CHARACTERISTICS