PD-23



OVERVIEW The Optilab PD-23 is a highly linear, 23 GHz bandwidth InGaAs PIN photodetector that is ideal for use in O/E front-ends requiring wide band frequency response. The coplanar waveguide photodiode design optimizes speed and sensitivity for the 1260 nm through 1610 nm wavelength range and assures a 23 GHz frequency response necessary for digital and analog applications. The front-illuminated mesa-structured PIN design allows a high input power level of up to 40 mW. The PD-23 is available in a standard 2-pin package with SMA RF connector output for ease of assembly and can be ordered with or without the external protective housing. Contact Optilab for more information.

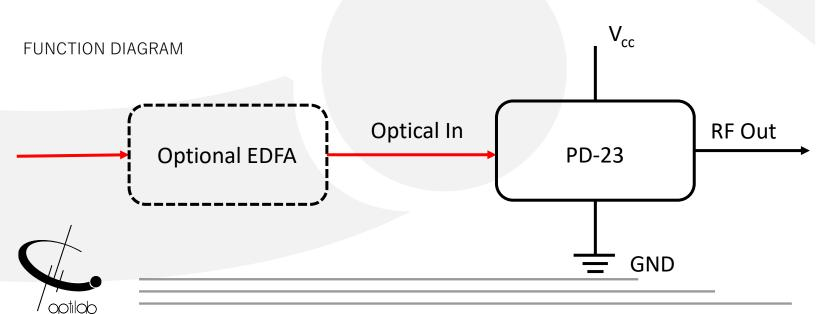
FEATURES • Bandwidth 60 KHz to 23 GHz, AC coupled

- DC to 23 GHz, DC coupled
- Highly linear to 40 mW+ input power
- High current handling up to 35 mA
- Flat frequency response, ± 1 dB
- Useful spectral range 850 nm 1650 nm
- Operating Temperature from -30 °C to +60 °C (TQ Version: -45 °C to +75 °C)

USE IN

- 23 GHz Analog RF over Fiber
 - Optically amplified photonics link
 - RZ and NRZ up to 20 Gb/s

- Coherent lightwave systems
- Front-End O/E converter for test instrument



PD-7
IDZ

3

1	Optimized Operating Wavelength	1260 nm to 1610 nm
SPECIFICATIONS	Useful Operating Wavelength	850 nm to 1650 nm
	Optical Input Level	40 mW max.
	S21 3 dB Bandwidth	19 GHz min., 21 GHz typ.
	S22 Characteristics	< -10 dB 🖲 12 GHz, < -6 dB 🗏 20 GHz
	Low Frequency Cut Off	60 KHz; DC for DC version
	Responsivity	0.9 A/W @ 1550 nm min., 1.0 A/W @ 1550 nm typ., 0.8A/W @ 1550nm min.(TQ ver.)
	Dark Current @ 25 °C, 5 V	10 nA typ., 100 nA max.
GENERAL	Optical Return Loss	-30.00 dB typ.
	Optical PDL @ 1550 nm	0.05 dB max.
	Optical Fiber	SMF-28
	Bias Voltage	5 V typ.
	Impedance	50 Ω
	Coupling	AC-Coupled, DC Coupled is available
		Standard: -30 °C to +60 °C
	Operating Temperature	Temperature Qualified: -45°C to +75°C
MECHANICAL	Storage Temperature	-65 °C to +75 °C
	Operating Humidity	85%
	Package Type	2-pin module with SMA Female RF connector
	Dimensions	30 mm x 20 mm x 14 mm
	Fiber Connector	FC/APC
	Optical Fiber	SMF-28 with 900 mm tube
ABSOLUTE MAXIMUM RATINGS	PIN Bias Voltage	+2.0 to +7 V
	Forward Current	35 mA
	Optical Input Power	40 mW
		0000

PD-23-X-YY

X:

OPTIONS

A, No Housing, default B, Legacy Housing **YY:**

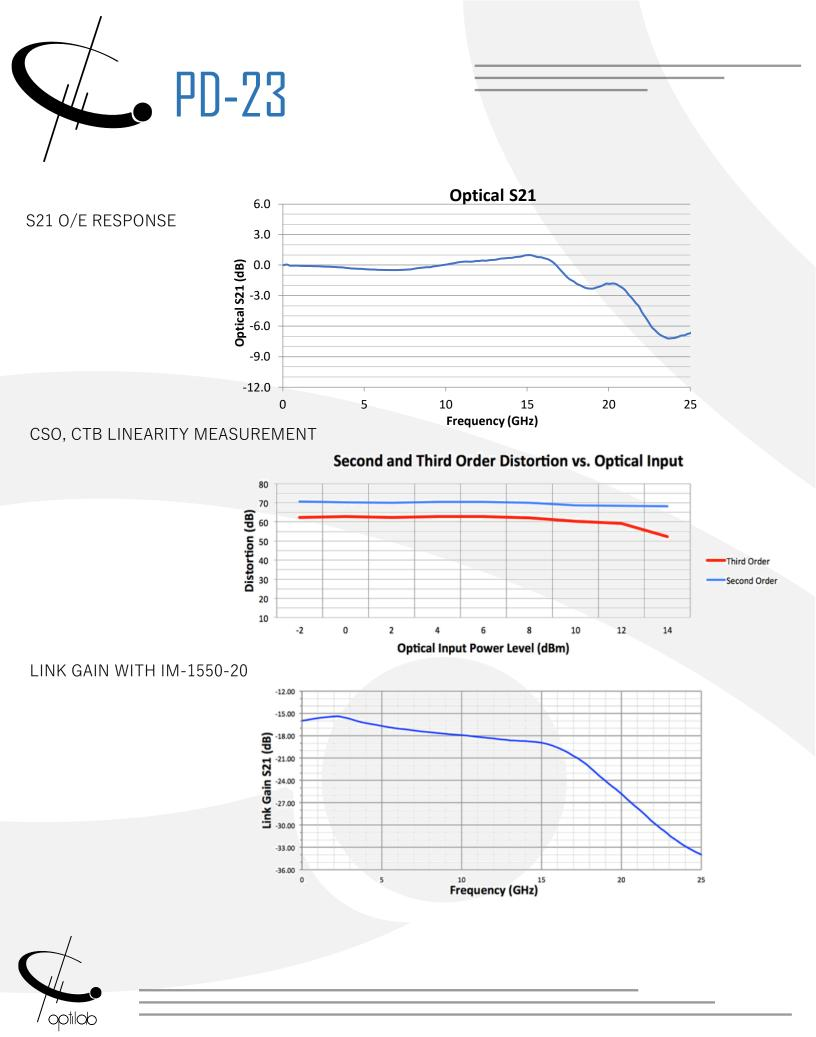
Lead Soldering Temp (10s)

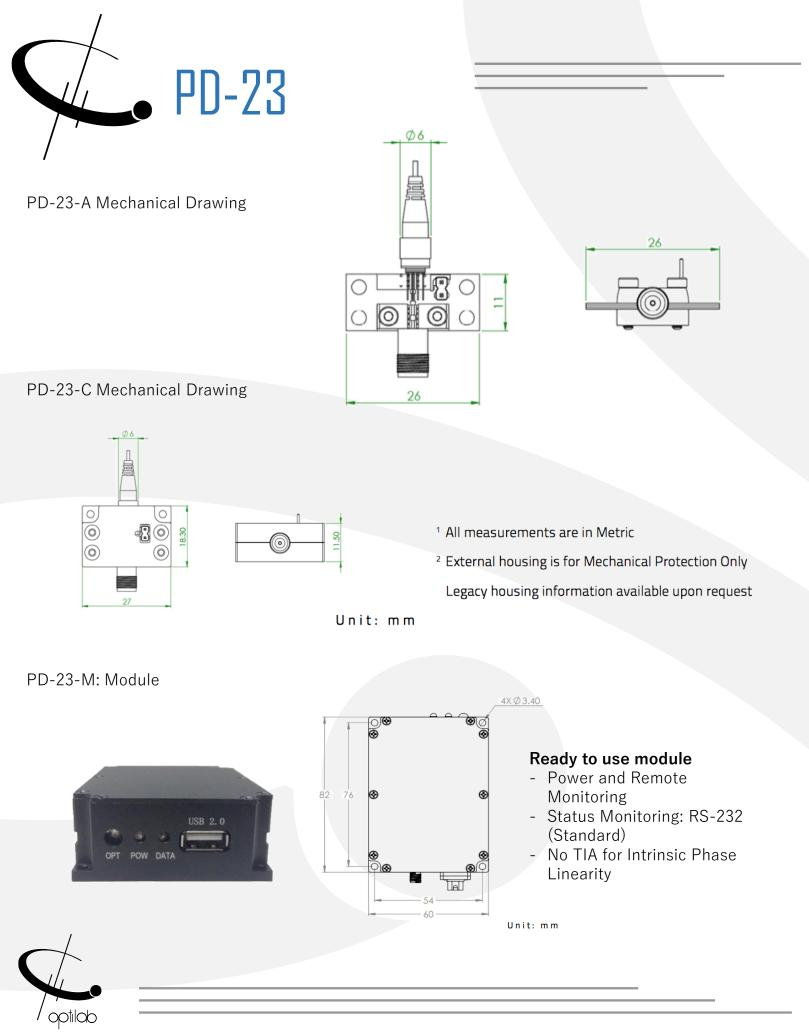
- C, External Housing
- DC, DC Version AC, AC Version

250 °C



Product specifications and description are subject to change without notice. © 2021 Optilab, LLC. PD-23. Nov 2021 Rev. 1.2





Product specifications and description are subject to change without notice. © 2021 Optilab, LLC. PD-23. Nov 2021 Rev. 1.2