# NEVO+600SL

## LOW NOISE INDUSTRIAL DATA SHEET



## AC/DC Modular Configurable PSU



450W
Powerful
5" x 3" x 1.61"
Small
600g
Light

# 600 Watts in the palm of your hand

Our innovative NEVO+600SL modular configurable power supply is the smallest in its class and the ultimate power solution for demanding industrial applications where size, power density and weight are vital factors. Weighing only 600 grams, the compact package of 5" x 3" x 1.61" delivers up to 450 Watts with a minimum of audible noise. Standard features include intelligent fan control providing optimised airflow for various load and temperature conditions, wide output voltage adjust, parallel and series connection of modules and an isolated 5V 1A bias supply. The low noise fan allows you to use this innovative power supply in even the quietest of environments.

#### MAIN FFATURES

• 450 Watts in 5" x 3" x 1.61"	<ul> <li>Up to 8 isolated outputs</li> </ul>	<ul> <li>Constant current or voltage operation</li> </ul>
<ul> <li>Low noise operation (~18dBA reduction from S version)</li> </ul>	User and field configurable	<ul> <li>Standard 5V 1A bias supply</li> </ul>
<ul> <li>Intelligent fan control</li> </ul>	<ul> <li>Parallel and series connection of modules</li> </ul>	<ul> <li>IEC60950 Ed. 2 &amp; IEC62368-1 Ed. 2</li> </ul>
Efficiency up to 89%	<ul> <li>Wide output voltage adjust range</li> </ul>	3 Year warranty
	<ul> <li>Remote current / voltage programming</li> </ul>	

#### **APPLICATIONS**

Test & Measurement equipment	<ul> <li>Laboratory &amp; Analysis equipment</li> </ul>	LED lighting
<ul> <li>Robotics</li> </ul>	<ul><li>Display</li></ul>	<ul> <li>Retrofit of legacy PSUs</li> </ul>
• Oil & Gas	<ul><li>Avionics</li></ul>	<ul><li>Lasers</li></ul>
<ul> <li>Telecommunications</li> </ul>		

#### CUSTOMER BENEFITS

COOTOTTLETTE		
Fast time to market	Proven technology	<ul> <li>Technology consolidation</li> </ul>
<ul> <li>24 hrs samples from distribution</li> </ul>	<ul> <li>Eliminates custom design costs</li> </ul>	<ul> <li>Supplier consolidation</li> </ul>
<ul> <li>Safety &amp; EMC certified</li> </ul>	<ul> <li>Field replaceable</li> </ul>	
<ul> <li>World class engineering support</li> </ul>	<ul> <li>Low cost of ownership</li> </ul>	

## **SPECIFICATIONS**

INPUT MODULE SPECIFICATIONS						
Parameter	Details	Min	Typical	Max	Units	
AC Input Voltage	Nominal range is 100V <sub>RMS</sub> to 240V <sub>RMS</sub>	85		264	$V_{RMS}$	
AC Input Frequency	Contact factory for 400Hz operation.	47	50/60	63	Hz	
DC Input Voltage	Not covered by safety approvals. Contact Vox Power.	120		370	$V_{DC}$	
Output Power Rating	De-rate linearly from 450Watts at 120V <sub>RMS</sub> to 338Watts at 85V <sub>RMS</sub>			450	Watts	
Input Current	450Watts output at 120 V <sub>RMS</sub> input			5	Amps	
Input Current Limit	Maintains power factor		8		Amps	
Inrush Current	265V <sub>RMS</sub> , 25°C (cold start)			20	Amps	
Fusing	Live line fused (5x20 Fast acting)			8	Amps	
Efficiency	See graphs		86	89	%	
No load Power consumption	All outputs fitted and disabled/enabled		21/28		Watts	
Power Factor	Typical value for 300 Watts output at 240Vrms input		0.96	0.99		
Holdup	450Watts output at 120V <sub>RMS</sub> input	17	20	21	mS	
UVP	Turn on under voltage protection	78		84	$V_{RMS}$	
Over temperature	Internally monitored.	115		125	°C	
Reliability (1)	Input module	·		1.207	FPMH	
	Fan			2.7	FPMH	
Warranty	ty Standard terms and conditions apply 3				Years	
Size 133.7 (L) x 77.7 (W) x 41.0 (H). See diagram for tolerance details					mm	
Weight	360 + 60 per output module				Grams	
Note 1.	30°C base & ambient, 100% load, SR332 Issue 2 Method I, Case 3, Ground, Fixed, Co	ontrolled	•			

GLOBAL SIGNALS SPECIFICATIONS						
Parameter	Details	Min	Typical	Max	Units	
Bias Voltage	Two isolated Bias Outputs available	4.8	5	5.2	Volts	
Bias Current	Hiccup type current limit	0		1	Amps	
AC_OK Voltage	Low output level High output level	0 3.5	0.2 4.5	1 5.2	Volts	
AC_OK Current		-10		20	mA	
Power Good Voltage	Low output level. internal $10k\Omega$ pull down. High output level. PNP open collector.	0 8	0 10	0 15	Volts	
Power Good Current	Open collector output. Current source only. All Slots.			20	mA	
Global Inhibit Voltage	Low input level High input level	0		1 15	Volts	
Global Inhibit Current	5k input impedance.	0.6		3	mA	
Inhibit Voltage	Low input level. All slots. High input level. All slots.	0 2.5		1 15	Volts	
Inhibit Current	10k input impedance. All slots.	0.25		1.5	mA	

	OUTPUT MODULE SPECIFICATION SUMMARY											
MODEL	Out Min.	put Volta <b>Nom.</b>	age Max.	Output Current	Rated Power	Peak Power	Load Reg.	Line Reg.	Cross Reg.	Ripple & Noise	FPMH (1)	Feature Set <sup>(2)</sup>
OP1	1.5V	5V	7.5V	25A	125W	187.5W	±50mV	±5mV	±10mV	50mV <sub>PP</sub>	0.5	ABCDEFG
OP2	4.5V	12V	15V	15A	150W	225W	±100mV	±12mV	±24mV	120mV <sub>PP</sub>	0.5	ABCDEFG
OP3	9V	24V	30V	7.5A	150W	225W	±150mV	±24mV	±48mV	240mV <sub>PP</sub>	0.5	ABCDEFG
OP4	18V	48V	58V	3.75A	150W	217.5W	±300mV	±48mV	±96mV	480mV <sub>PP</sub>	0.5	ABCDEFG
OP5	3.3V	12V	15V	5A	2x 75W	2x 75W	±50mV	±12mV	±24mV	240mV <sub>PP</sub>	0.75	AFG
OP8	23.2V	24V	24.7V	3.125A	2x 75W	2x 75W	±100mV	±24mV	±48mV	480mV <sub>PP</sub>	0.75	AFG
OPA2 <sup>(3)</sup>	4.5V	12V	15V	25A	300W	375W	±100mV	±12mV	±24mV	120mV <sub>PP</sub>	0.5	ABCDEFGH
OPA3 <sup>(3)</sup>	9V	24V	30V	15A	300W	450W	±150mV	±24mV	±48mV	240mV <sub>PP</sub>	0.5	ABCDEFGH

Note 1. Output module, 30°C base, 100% load, SR332 issue 2 Method I, Case 3, Ground, Fixed, Controlled

Note 2. A = Remote Sense, B = External Voltage control, C = External constant current control, D = Current output signal, E = Current share, F = Over Voltage protection, G = Over temperature protection, H = Dual Slot module

Note 3. Can only be used with NEVO+600 chassis with date codes from 2048 onwards. eg. 2048C080000 can use A2 or A3 module, 2047C089999 cannot use A2 or A3 module.

SAFETY SPECIFICATIONS						
Parameter	Details	Max	Units			
	Input to Output (2 MOPP). Do not perform test on assembled unit <sup>(1)</sup>	4000	$V_{AC}$			
Indiation Valence	Input to Chassis (1 MOPP)	1500	$V_{AC}$			
Isolation Voltages	Global signals (J2) to Output/Chassis	250	$V_{DC}$			
	Output to Output/Chassis (Standard modules)	250	$V_{DC}$			
Earth Leakage Current	Normal condition, 264Vac, 63Hz, 25°C	1500	uA			
Touch Leakage Current	Standard modules NC/SFC	20/200	uA			
Patient Leakage Current	Standard modules 264Vac, 63Hz, 25°C NC/SFC <sup>(2)</sup>		uA			
Note 1. Testing an assembled unit to 4000V <sub>AC</sub> may cause damage. Please refer to application note (APN-002) on Vox Power website or contact Vox Power representative.						
Note 2. Not Applicable						

INSTALLATION SPECIFICATIONS							
Parameter Details Parameter Details							
Equipment class	I	Flammability Rating	94V-2				
Overvoltage category	II	Ingress protection rating	IP10				
Material Group	IIIb (indoor use only)	ROHS compliance	2011/65/EU & 2015/863/EU				
Pollution degree	2	Intended usage environment	Industrial Equipment				

	ENVIRONMENTAL SPECIFICA <sup>-</sup>	TIONS				
Davamatav	Deteile	Non-Op	erational	Opera	ational	Haita
Parameter	Details	Min	Max	Min	Max	- Units
Air Temperature	Operational limits subject to appropriate de-ratings	-40	+85	-20	70	°C
Humidity	Relative, non-condensing	5	95	5	95	%
Altitude		-200	5000	-200	5000 <sup>(1)</sup>	m
Air Pressure		52	106	52	106	kPa
Noise Level	Variable. Measured 1m from fan intake.	-	-	18	42	dBA
Shock	3000 bumps at 10G (16ms) half sine wave	,	,	,		
Vibration 1.5G 10 to 200Hz sine wave, 20G for 15min in 3 axes random vibration						
Notes: 1.	Additional power derating may be necessary at high altitudes to ensure component	temperatures	remain within	specification	١.	

ELECTROMAGNETIC COMPLIANCE – EMISSIONS				
Phenomenon	Basic EMC Standard	Test Details		
Radiated emissions, electric field	EN55011/22, FCC	Class B compliant		
Conducted emissions	EN55011/22, FCC part 15, CISPR 22/11	Class B compliant		
Harmonic Distortion	IEC61000-3-2	Compliant		
Flicker & Fluctuation	IEC61000-3-3	Compliant		

EL	ELECTROMAGNETIC COMPLIANCE – IMMUNITY					
Phenomenon	Basic EMC Standard	Test Details				
Electrostatic discharge	IEC61000-4-2	Test level 4: 15kV air, 8kV contact				
Radiated RF EM fields	IEC61000-4-3	Test Level 3: (10V/m, 80MHz-2.7GHz) sine wave AM 80% 1kHz				
Proximity fields from RF wireless communications equipment	IEC61000-4-3	Test levels as per IEC60601-1-2:2014 Table 9				
Electrical Fast Transients/bursts	IEC61000-4-4	Test Level 3: (2kV Power, 1kV I/O) 5kHz(ed3) & 100kHz(ed4)				
Surges	IEC61000-4-5	Test Level 3: 1kV L-N, 2kV L-E				
Conducted disturbances induced by RF fields	IEC61000-4-6	Test Level 3: 10V, 0.15 to 80Mhz sine wave AM 80% 1kHz				
Power Frequency Magnetic Fields	IEC61000-4-8	Test level 4: 30A/m 50Hz				
Voltage Dips	IEC61000-4-11& SEMI-F47-0706 (2)	0% 10ms, 0% 20ms, 80% 1s, 80% 10s, 90% continuous (Criterion A) 70% 0.5s, 40% 0.2s (Criterion A at 240V and Criterion B at 100V)				
Voltage interruptions	IEC61000-4-11	0% 250/300 cycle as per IEC60601-1-2:2014 (Criterion B)				

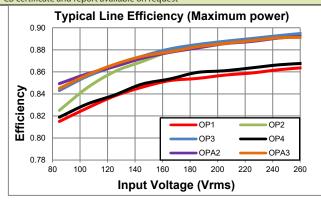
Voltage interruptions

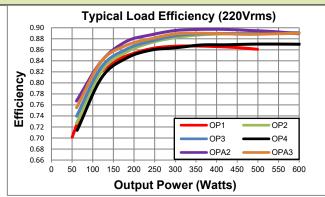
IEC61000-4-11

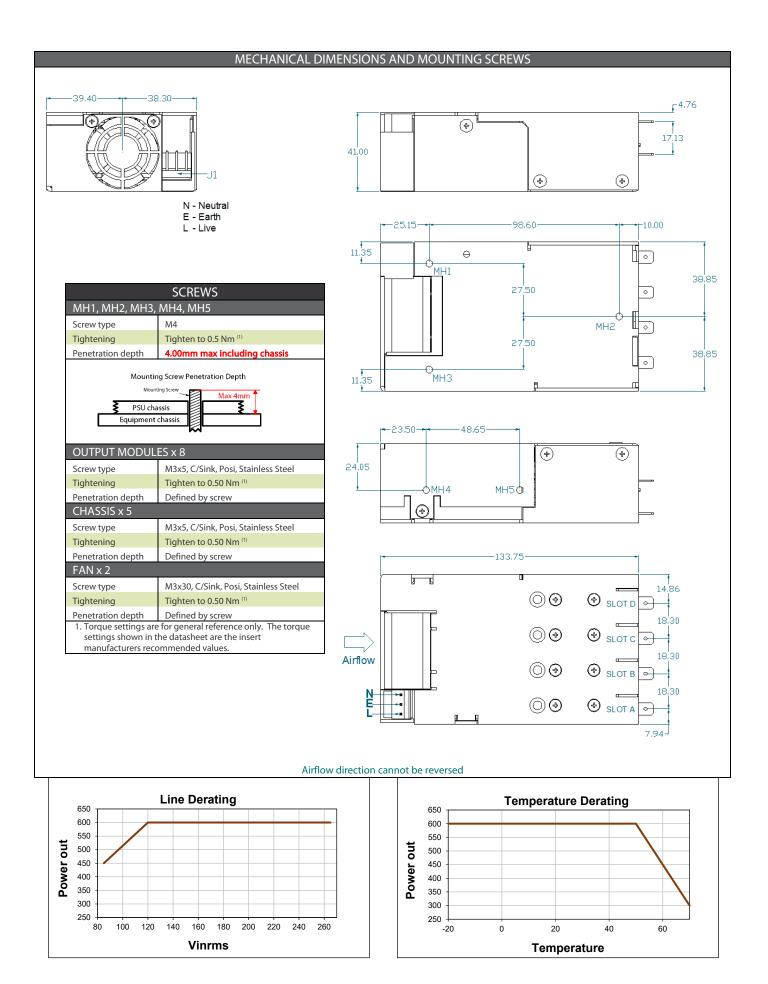
O% 250/300 cycle as per IEC60601-1-2:2014 (Criteric Notes:

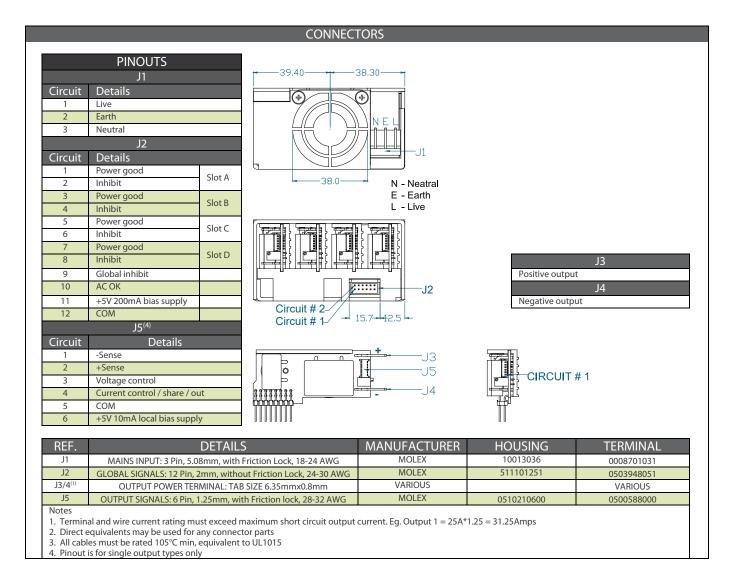
1. Criterion A = No degradation of performance or loss of function.
Criterion B = Temporary degradation of performance or loss of function is allowed, provided the function is self-recoverable.
Criterion C = Temporary loss of function is allowed but requires operator intervention to recover.
2. Tested at nominal range (100V to 240V). Line deratings applied where appropriate.

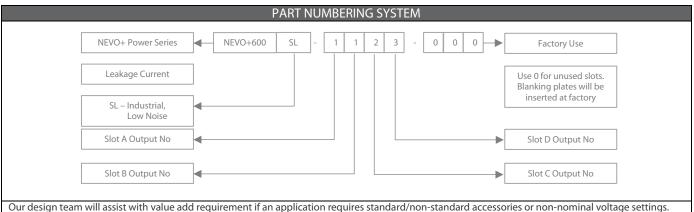
AGENCY APPROVALS				
Standard	Details	File		
IEC 60950-1:2005+AMD1:2009+AMD2:2013	2nd Edition. Information Technology Equipment - Safety - Part 1: General Requirements			
UL 60950-1:2007	2nd Edition. Information Technology Equipment - Safety - Part 1: General Requirements	UL: E316486		
CAN/CSA - C22.2 No. 60950-1-07 (R2012):2007+AMD1:2011+AMD2:2014	2nd Edition. Information Technology Equipment - Safety - Part 1: General Requirements			
IEC 62368-1:2014	2nd Edition. Audio/video, information and communication technology equipment - Part 1: Safety requirements			
UL 62368-1:2014	2nd Edition. Audio/video, information and communication technology equipment - Part 1: Safety requirements	UL: E316486		
CAN/CSA - C22.2 No. 62368-1-14	2nd Edition. Audio/video, information and communication technology equipment - Part 1: Safety requirements			
CE MARK	LVD 2014/35/EU, EMC 2014/30/EU			
CB certificate and report available on request				











Our design team will assist with value add requirement if an application requires standard/non-standard accessories or non-nominal voltage settings.

Once approved, the factory will issue a 3 or 4 digit code for your specific configuration which can be used for all future orders of the same configuration.

When ordering an input unit with no outputs inserted, simply order NEVO+600SL

All specifications are believed to be correct at time of publishing. Vox Power Ltd reserves the right to make changes to any of its products and to change or improve any part of the specification, electrical or mechanical design or manufacturing process without notice. Vox Power Ltd does not assume any liability arising out of the use or application of any of its products and of any information to the maximum extent permitted by law. No license, express or implied, by estoppel or otherwise, to any intellectual property rights is granted by this document or by any products of Vox Power Ltd. VOX POWER LTD DISCLAIMS ALL WARRANTIES AND REPRESENTATIONS OF ANY KIND WHETHER EXPRESS OR IMPLIED, INCLUDING, BUT NOT LIMITED TO, IMPLIED WARRANTIES OF SUITABILITY, FITNESS FOR PURPOSE, MERCHANTABILITY AND NONINFRINGEMENT.

Please consult your local distributor or Vox Power directly to ensure that you have the latest revision before using the product and refer to the latest relevant user manual for further information relating to the use of the product. Vox Power Ltd products are not intended for use in connection with life support systems, human implantations, nuclear facilities or systems, aircraft, spacecraft, military or naval missile, ground support or control equipment used for the purpose of guidance navigation or direction of any aircraft, spacecraft or military or naval missile or any other application where product failure could lead to loss of life or catastrophic property damage. The user will hold Vox Power Ltd harmless from any loss, cost or damage resulting from its breach of these provisions.