

## Features

- Halogen Free. "Green" Device (Note 1)
- AEC-Q101 Qualified
- Low Forward Voltage and Reverse Recovery Characteristics
- Epoxy Meets UL 94 V-0 Flammability Rating
- Moisture Sensitivity Level 1
- Lead Free Finish/RoHS Compliant ("P" Suffix Designates RoHS Compliant. See Ordering Information)

## **Maximum Ratings**

- Operating Junction Temperature Range: -55°C to +125°C
- Storage Temperature Range: -55°C to +150°C
- Thermal Resistance: 500°C/W Junction to Ambient

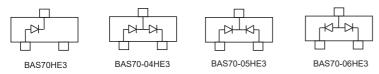
MCC Part Number	Device Marking	Maximum Recurrent Peak Reverse Voltage	Maximum DC Blocking Voltage
BAS70HE3	73	70V	70V
BAS70-04HE3	74	70V	70V
BAS70-05HE3	75	70V	70V
BAS70-06HE3	76	70V	70V

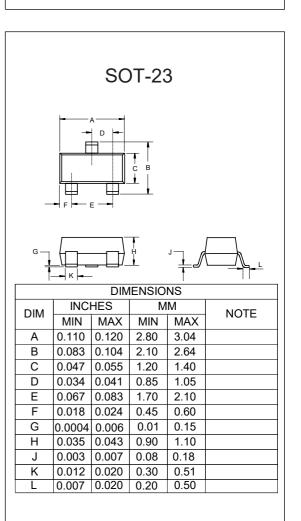
### Electrical Characteristics @ 25°C Unless Otherwise Specified

Average Forward Current	I <sub>F(AV)</sub>	70mA	25°C
Peak Forward Surge Current	I <sub>FSM</sub>	100mA	tp<1s, Ta=25°C
Power Dissipation	P <sub>d</sub>	200mW	T <sub>A</sub> = 25 °C
Maximum Forward Voltage	V <sub>F</sub>	410mV 1000mV	I <sub>F</sub> =1.0mA I <sub>F</sub> =15mA
DC Reverse Current At Rated DC Blocking Voltage	I <sub>R</sub>	10 nA(TYP) 200nA(MAX)	tp < 300µs,V <sub>R</sub> = 50V
Min Reverse Breakdown Voltage	$V_{BR}$	70V	I <sub>R</sub> =10μA
Typical Junction Capacitance	C <sub>T</sub>	2.0pF	Measured at 1.0MHz, V <sub>R</sub> =0.0V
Maximum Reverse Recovery Time	t <sub>rr</sub>	5.0ns	Irr=1mA, IR=IF=10mA RL=100Ω

Note: 1. Halogen free "Green" products are defined as those which contain <900ppm bromine, <900ppm chlorine (<1500ppm total Br + Cl) and <1000ppm antimony compounds.

#### **Internal Structure:**



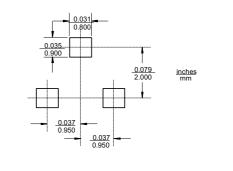


200mW,70V

**Schottky Barrier** 

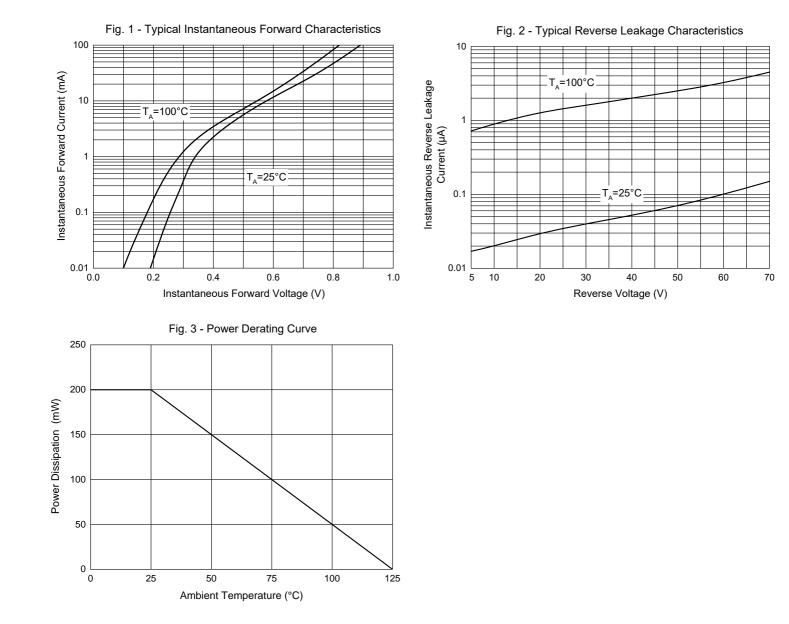
Diode

#### Suggested Solder Pad Layout





# **Curve Characteristics**







## **Ordering Information**

Device	Packing
Part Number-TP	Tape&Reel: 3Kpcs/Reel

### \*\*\*IMPORTANT NOTICE\*\*\*

*Micro Commercial Components Corp.* reserves the right to make changes without further notice to any product herein to make corrections, modifications, enhancements, improvements, or other changes. *Micro Commercial Components Corp*. does not assume any liability arising out of the application or use of any product described herein; neither does it convey any license under its patent rights, nor the rights of others. The user of products in such applications shall assume all risks of such use and will agree to hold *Micro Commercial Components Corp*. and all the companies whose products are represented on our website, harmless against all damages. *Micro Commercial Components Corp*. products are sold subject to the general terms and conditions of commercial sale, as published at

https://www.mccsemi.com/Home/TermsAndConditions.

### \*\*\*LIFE SUPPORT\*\*\*

MCC's products are not authorized for use as critical components in life support devices or systems without the express written approval of Micro Commercial Components Corporation.

### \*\*\*CUSTOMER AWARENESS\*\*\*

Counterfeiting of semiconductor parts is a growing problem in the industry. Micro Commercial Components (MCC) is taking strong measures to protect ourselves and our customers from the proliferation of counterfeit parts. MCC strongly encourages customers to purchase MCC parts either directly from MCC or from Authorized MCC Distributors who are listed by country on our web page cited below. Products customers buy either from MCC directly or from Authorized MCC Distributors are genuine parts, have full traceability, meet MCC's quality standards for handling and storage. **MCC will not provide any warranty coverage or other assistance for parts bought from Unauthorized Sources**. MCC is committed to combat this global problem and encourage our customers to do their part in stopping this practice by buying direct or from authorized distributors.