CODACA科达嘉

High Current Power Inductor CPEX3231A Series



1 Product Dimensions (mm)

Outline:

- Excellent DC bias capability to handle instantaneous peak current.
- Flat wire winding, achieve a low D.C. Resistance
- The inductance value and dc bias characteristic are little affected by temperature.
- Magnetically shielded structure, excellent resistance to electromagnetic interference
- Compact design saves PCB mounting area

Features:

- Core material:Composite
- Core and winding loss:
- www.codaca.com/DesignTool_Power-Inductor-Loss-Comparison.html
- Enviromental:RoHS compliant, halogen free
- Weight:150.44g
- Moisture Sensitivity:Level (MSL) 1
- (unlimited floor life at <30°C / 85% relative humidity)

12.6±0.5

(1)

(2)

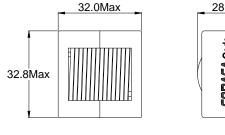
- Operating temperature range: -55°C~+150°C
- (including coil's self temperature rise).
- Storage temperature range: -40°C∼+125°C

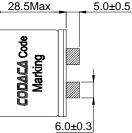
Application:

- PV inverter/Industrial control/New energy
- DC /DC converters/Motherboards/Filter
- High current switching regulators

A±0.5

B±0.2





Inductance	10.0µH	18.0µH	27.0µH	33.0µH
A(mm)	19.8	18.5	22.0	20.0
B(mm)	2.00	1.50	1.50	1.20

※ Date code will be changed by manufacture date

2 Electrical Characteristics

Part No.	Inductance (µH)※1	D.C.R. (mΩ)		lsat (A)※2	Irms (A) %3
	±20%	Typical	Max.	Typical	Typical
CPEX3231A-100MC	10.0	0.88	1.05	86.0	53.0
CPEX3231A-180MC	18.0	1.43	1.72	43.0	47.5
CPEX3231A-270MC	27.0	1.55	1.86	43.0	44.0
CPEX3231A-330MC	33.0	2.40	2.67	30.0	34.0

CODACA ELECTRONIC CO., LTD

TEL: +86 755 89585372 FAX: +8 http://www.codaca.com E-mail:

FAX: +86 755 89585280 E-mail: info@codaca.com

This product is not authorized for use in any application related to safety. Specification subject to change without notice. Please check web site for latest information.

	-	32.0	
	-	A	
32.8		+ - + - 2.8	7.0

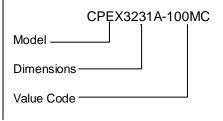
Typical Land pattern

Schematic

All data is tested on 25°C ambient temperature

 Inductance measure condition at 100kHz,0.1V
Isat:the actual value of DC current when the Inductance decrease 30% of its initial Value
Irms:The actual value of DC current when the Temperature rise is ΔT50°C(Ta=25°C)

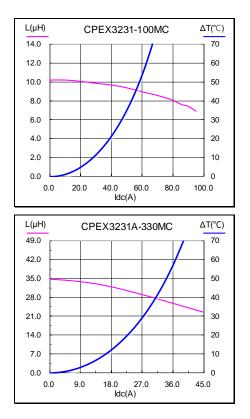
3 How to Order

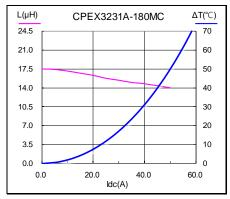


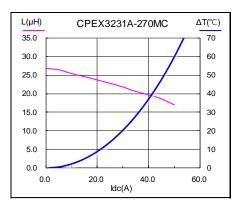
CODACA科达嘉

High Current Power Inductor CPEX3231A Series

4 Saturation Current vs Temperature Rise Current Curve







CODACA ELECTRONIC CO., LTD

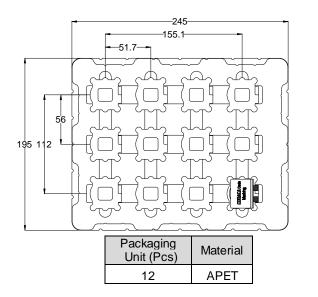
TEL: +86 755 89585372 FAX: +86 755 89585280 http://www.codaca.com E-mail: info@codaca.com

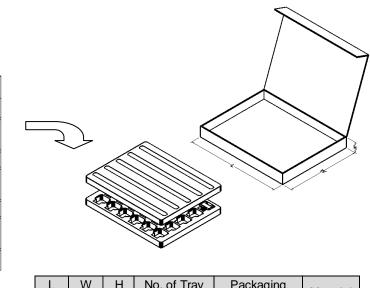


High Current Power Inductor CPEX3231A Series

5 Packing Specification

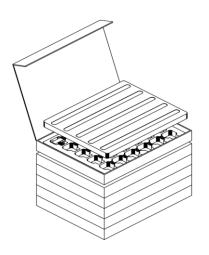
5.1 Plastic Tray Dimensions (mm)

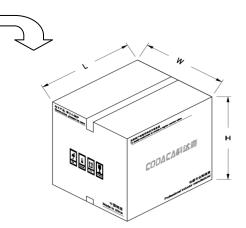




L typ	W typ	H typ	No. of Tray (Pcs)	Packaging Unit(Pcs)	Material
265	205	45	1	12	Paper

5.2 Packing(mm)





L typ	W typ	H typ	No. of Inner Carton	Packaging Unit(Pcs)	Material
275	232	261	5	60	Paper

-36-

= = :

= =

= =

CODACA ELECTRONIC CO., LTD

TEL: +86 755 89585372 FAX: +86 755 89585280 http://www.codaca.com E-mail: info@codaca.com

CODACA科达嘉

6 Notice of Use

- 6.1 Special remind: Circuit design, component placement, PCB size and thickness, cooling system and etc. all will affect the product temperature. Please verify the product temperature in the final application.
- 6.2 Product in packing storage condition:temperature 5~40°C, RH≤70%. If taking out for use, the remaining products should be sealed in plastic bags and preserved in accordance with the above conditions, to avoid oxidation of terminals (electrodes), affecting soldering status.
- 6.3 A storage of Codaca Electronic products for longer than 12 months is not recommended, Within other effects, the terminals may suffer degradation, resulting in bad solderability. Therefore, all products shall be used within the period of 12 months based on the day of shipment.
- 6.4 Do not keep products in unsuitable storage conditions, such as areas susceptible to high temperatures, high humidity, dust or corrosion.
- 6.5 Always handle products with care.
- 6.6 Don't touch electrodes directly with bare hands as oil secretions may inhibit soldering. Always ensure optimum conditions for soldering.
- 6.7 When this product will be used on a similar or new project to the original one, sometimes it might be unable to satisfy the specifications due to different condition of usage.
- 6.8 This inductor itself does not have any protective function in abnormal condition, such as overload, short-circuit, open-circuit conditions, etc. Therefore, it shall be confirmed that there is no risk of smoke, fire, dielectric withstand voltage, insulation resistance, etc., or use in abnormal conditions protective devicesor protection circuit in the end product.
- 6.9 Hi-Pot test with higher voltage than spec value will damage insulating material and shorten its life.
- 6.10 If using in potting compound, the magnet wire coating might be damaged, please consult with us.
- 6.11 Refrain from rinsing coils. If necessary, please consult with us.
- *6.12Codaca Electronic products without "V" prefix are qualified for industrial product requirement, and with "V" prefix are qualified for AEC-Q200, but it doesn't mean that Codaca Electronic products can absolutely meet specific industry norms and quality test standards in automotive electronics or more strict application fields. Codaca Electronic will be exempted from being responsible for the consequences of using Codaca products in automotive electronic velocity when without being aware of it.

CODACA ELECTRONIC CO., LTD

TEL: +86 755 89585372 FAX: +86 755 89585280 http://www.codaca.com E-mail: info@codaca.com