

TMR2503

Z-axis TMR linear sensor

General Description

The TMR2503 linear sensor utilizes a unique push-pull Wheatstone bridge composed of four unshielded TMR sensor elements. The unique bridge design provides a high sensitivity differential output that is linearly proportional to a magnetic field applied perpendicular to the surface of the sensor package, and it provides superior temperature compensation of the output. The TMR2503 is available in the TO94(P/N TMR2503T),SSIP4(P/N TMR2503B), or SOT23-5(P/N TMR2503S) packages.

Features and Benefits

- Tunneling Magneto resistance (TMR) Technology
- High Sensitivity
- Large Dynamic Range
- Low Power Consumption
- Excellent Thermal Stability
- Very Low Hysteresis
- Compatible with wide Range of Supply Voltages

Applications

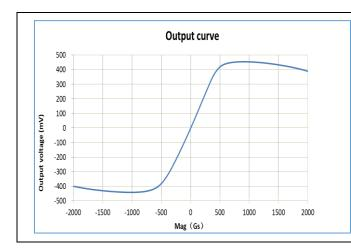
- Magnetic Field Sensing
- Current Sensors
- Motor and Fan Drivers
- Position and Displacement Sensors

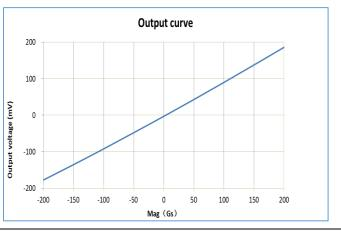


TMR2503S, TMR2503B, TMR2503T

Transfer Curve

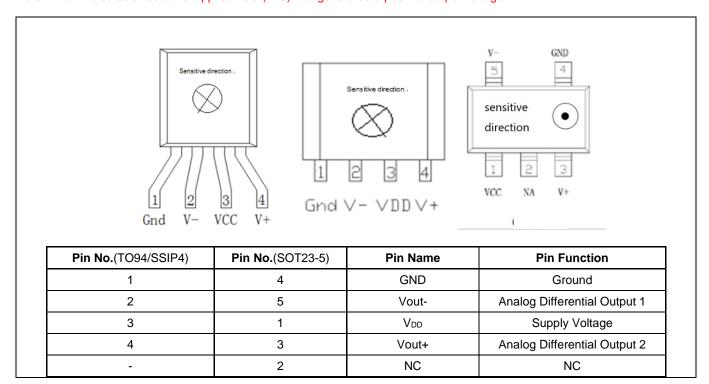
The following figure shows the response of the TMR2503 to an applied magnetic field in the range of ±2000 Oe and +/-200Oe when the TMR2503 is biased at 1V.





Pin Configuration

Note: Arrow indicates direction of applied field (N-S) that generates a positive output voltage.



Absolute Maximum Ratings

Parameter	Symbol	Limit	Unit
Supply Voltage	V _{DD}	7	V
Reverse Supply Voltage	V_{RDD}	-7	V
Max Exposed Field	H _E	4000	Oe ⁽¹⁾
ESD Voltage	V_{ESD}	4000	V
Operating Temperature	T _A	-55~150	°C
Storage Temperature	T _{stg}	-70 ~165	°C

Specification (Vcc=1.0V, T_A=25°C, Differential Output)

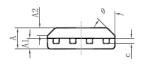
Parameter	Symbol	Conditions	Min	Тур	Max	Unit
Supply Voltage	V_{DD}	Operating		1	7	V
Supply Current	Icc	Output Open		1.1 ⁽²⁾		mA
Resistance	R			0.9(2,3)		KOhm
Sensitivity	SEN	Fit @ ±50 Oe		1.0		mV/V/Oe
Saturation Field	H _{sat}		-700		+700	Oe
Non-Linearity	NONL	Fit @ ±50 Oe		0.5		%FS
Offset Voltage	Voffset		-20		20	mV/V
Hysteresis	Hys	Fit @ ±50 Oe			1	Oe
Temperature Coefficient of Resistance	TCR	H = 0 Oe		-300		PPM/°C
Temperature Coefficient of Offset	TCO	-55°C~150°C		-0.015		mV/V/°C
Temperature Coefficient of Sensitivity	TCS	-55°C~150°C		300		PPM/°C

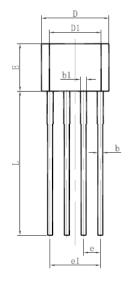
Notes:

- (1) 1 Oe (Oersted) = 1 Gauss in air = 0.1 millitesla = 79.8 A/m.
- (2) Icc= Vcc/ R.
- (3) Custom resistance may be available upon request.

Package Information

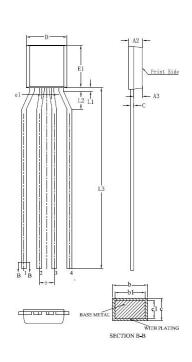
TO94 (P/N TMR2503T) package drawing:



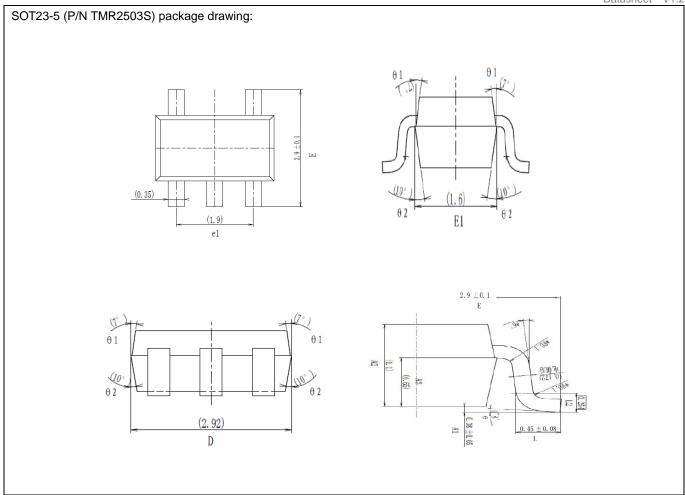


Symbol	Dimensions In Millimeters		Dimensions In Inches		
Symbol	Min	Max	Min	Max	
Α	1.400	1.800	0.055	0.071	
A1	0.700	0.900	0.028	0.035	
A2	0.500	0.700	0.020	0.028	
b	0.360	0.500	0.014	0.020	
b1	0.380	0.550	0.015	0.022	
С	0.360	0.510	0.014	0.020	
D	4.980	5.280	0.196	0.208	
D1	3.780	4.080	0.149	0.161	
E	3.450	3.750	0.136	0.148	
е	1.270 TYP		0.050 TYP		
e1	3.710	3.910	0.146	0.154	
L	14.900	15.300	0.587	0.602	
θ	45° TYP		45° TYP		

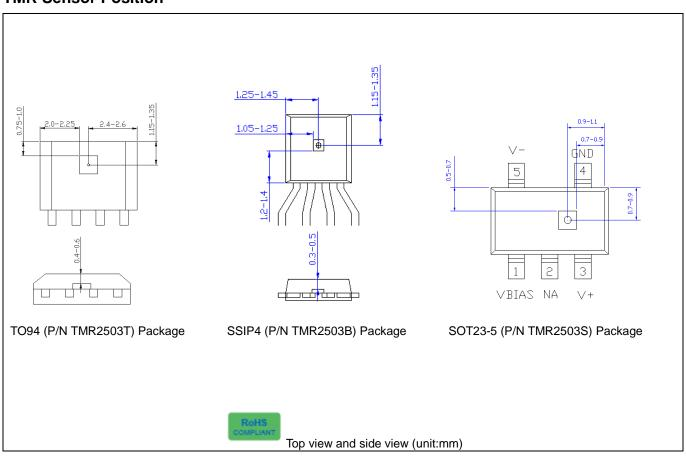
SSIP4 (P/N TMR2503B) package drawing:



SYMBOL	MILLIMETER			
31 MBOL	MIN	NOM	MAX	
A2	0.80	0.90	1.00	
A3	0.55	0.60	0.65	
b	0.28		0.38	
b 1	0.27	0.30	0.33	
c	0.20	772 <u>—2</u> 6	0.26	
c1	0.19	0.20	0.21	
D	2.85	2.90	2.95	
E1	2.70	2.80	2.90	
L1	0.20	0.25	0.30	
L.2	1.10	1.20	1.30	
L3	11.80	12.00	12.20	
e	1.00BSC			
e1	0.64BSC			



TMR Sensor Position







MultiDimension Technology Co., Ltd.

Address: No.7 Guangdong Road, Zhangjiagang Free Trade Zone, Jiangsu, 215634, China

Web: www.dowaytech.com/en Email: info@dowaytech.com

The information provided herein by MultiDimension Technology Co., Ltd. (hereinafter MultiDimension) is believed to be accurate and reliable. Publication neither conveys nor implies any license under patent or other industrial or intellectual property rights. MultiDimension reserves the right to make changes to product specifications for the purpose of improving product quality, reliability, and functionality. MultiDimension does not assume any liability arising out of the application and use of its products. MultiDimension's customers using or selling this product for use in appliances, devices, or systems where malfunction can reasonably be expected to result in personal injury do so at their own risk and agree to fully indemnify MultiDimension for any damages resulting from such applications.