


Vishay Semiconductors

Small Signal Switching Diode



DESIGN SUPPORT TOOLS click logo to get started



MECHANICAL DATA

Case: SOT-23

Weight: approx. 8.8 mg
Packaging codes / options:

18/10K per 13" reel (8 mm tape), 10K/box 08/3K per 7" reel (8 mm tape), 15K/box

FEATURES

- Silicon epitaxial planar diode
- Fast switching diode in case SOT-23, especially suited for automatic insertion



- AEC-Q101 qualified available
- Base P/N-E3 RoHS-compliant, commercial grade
- ROHS COMPLIANT
- Base P/N-HE3 RoHS-compliant, AEC-Q101 qualified
- Material categorization: for definitions of compliance please see <u>www.vishay.com/doc?99912</u>

PARTS TABLE						
PART	ORDERING CODE	CIRCUIT CONFIGURATION	TYPE MARKING	REMARKS		
MMBD6050	MMBD6050-E3-08 or MMBD6050-E3-18	Single	5AM	Tape and reel		
	MMBD6050-HE3-08 or MMBD6050-HE3-18	Single	SAIVI			

ABSOLUTE MAXIMUM RATINGS (T _{amb} = 25 °C, unless otherwise specified)					
PARAMETER	TEST CONDITION	SYMBOL	VALUE	UNIT	
Continuous reverse voltage		V_R	70	V	
Forward current		I _F	200	mA	
Peak forward surge current		I _{FSM}	500	mA	
Maximum navvar dissination on ED 5 haard (1)		P _{tot}	225	mW	
Maximum power dissipation on FR-5 board ⁽¹⁾	Derate above 25 °C	P _{tot}	1.8	mW/°C	
Maximum power dissipation on alumina		P _{tot}	300	mW	
substrate (2)	Derate above 25 °C	P _{tot}	2.4	mW/°C	

Notes

- (1) FR-5 = 1.0" x 0.75" x 0.062"
- (2) Alumina = 0.4" x 0.3" x 0.024" 99.5 % alumina

THERMAL CHARACTERISTICS (T _{amb} = 25 °C, unless otherwise specified)					
PARAMETER	TEST CONDITION	SYMBOL	VALUE	UNIT	
Thermal resistance FR-5		R _{thJA}	556	°C/W	
Junction to ambient alumina		R _{thJA}	417	°C/W	
Maximum junction temperature		T _j	150	°C	
Storage temperature range		T _{stg}	-55 to +150	°C	
Operating temperature range		T _{op}	-55 to +150	°C	



www.vishay.com

Vishay Semiconductors

ELECTRICAL CHARACTERISTICS (T _{amb} = 25 °C, unless otherwise specified)							
PARAMETER	TEST CONDITION	SYMBOL	MIN.	TYP.	MAX.	UNIT	
Reverse breakdown voltage	I _R = 100 μA	V _(BR)	70			V	
Forward voltage	I _F = 1 mA	V _F	0.55		0.7	V	
Forward voltage	I _F = 100 mA	V _F	0.85		1.1	V	
Reverse leakage current	V _R = 50 V	I _R			100	nA	
Reverse recovery time	$I_F = I_R = 10 \text{ mA}, i_R = 1 \text{ mA}$	t _{rr}			4	ns	
Diode capacitance	$V_R = 0$	C _D			2.5	pF	

TYPICAL CHARACTERISTICS (T_{amb} = 25 °C, unless otherwise specified)

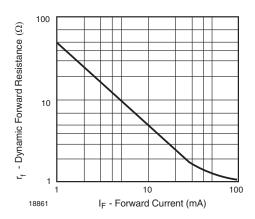


Fig. 1 - Dynamic Forward Resistance vs. Forward Current

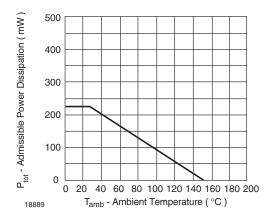


Fig. 2 - Admissible Power Dissipation vs. Ambient Temperature

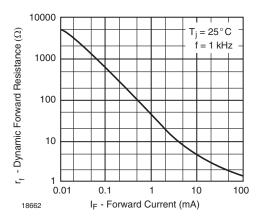


Fig. 3 - Dynamic Forward Resistance vs. Forward Current

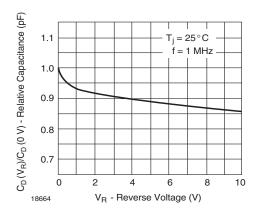


Fig. 4 - Relative Capacitance vs. Reverse Voltage



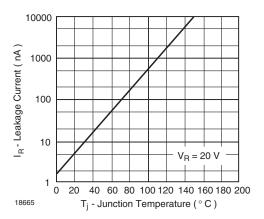


Fig. 5 - Leakage Current vs. Junction Temperature

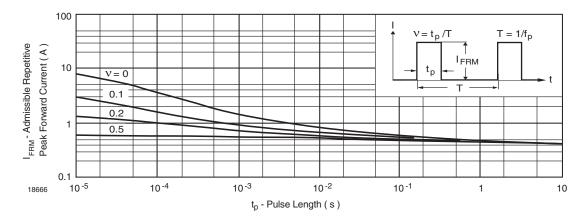
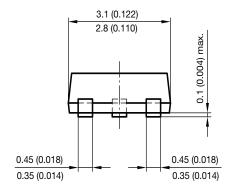
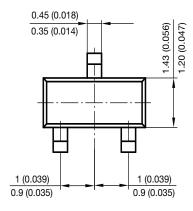


Fig. 6 - Admissible Repetitive Peak Forward Current vs. Pulse Duration

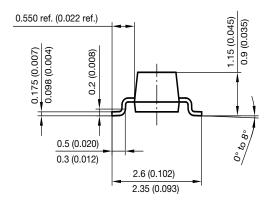
Vishay Semiconductors

PACKAGE DIMENSIONS in millimeters (inches): SOT-23

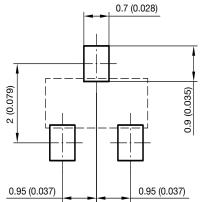




Document no.: 6.541-5014.01-4 Rev. 8 - Date: 23.Sept.2009 17418



Foot print recommendation:





Legal Disclaimer Notice

Vishay

Disclaimer

ALL PRODUCT, PRODUCT SPECIFICATIONS AND DATA ARE SUBJECT TO CHANGE WITHOUT NOTICE TO IMPROVE RELIABILITY, FUNCTION OR DESIGN OR OTHERWISE.

Vishay Intertechnology, Inc., its affiliates, agents, and employees, and all persons acting on its or their behalf (collectively, "Vishay"), disclaim any and all liability for any errors, inaccuracies or incompleteness contained in any datasheet or in any other disclosure relating to any product.

Vishay makes no warranty, representation or guarantee regarding the suitability of the products for any particular purpose or the continuing production of any product. To the maximum extent permitted by applicable law, Vishay disclaims (i) any and all liability arising out of the application or use of any product, (ii) any and all liability, including without limitation special, consequential or incidental damages, and (iii) any and all implied warranties, including warranties of fitness for particular purpose, non-infringement and merchantability.

Statements regarding the suitability of products for certain types of applications are based on Vishay's knowledge of typical requirements that are often placed on Vishay products in generic applications. Such statements are not binding statements about the suitability of products for a particular application. It is the customer's responsibility to validate that a particular product with the properties described in the product specification is suitable for use in a particular application. Parameters provided in datasheets and / or specifications may vary in different applications and performance may vary over time. All operating parameters, including typical parameters, must be validated for each customer application by the customer's technical experts. Product specifications do not expand or otherwise modify Vishay's terms and conditions of purchase, including but not limited to the warranty expressed therein.

Hyperlinks included in this datasheet may direct users to third-party websites. These links are provided as a convenience and for informational purposes only. Inclusion of these hyperlinks does not constitute an endorsement or an approval by Vishay of any of the products, services or opinions of the corporation, organization or individual associated with the third-party website. Vishay disclaims any and all liability and bears no responsibility for the accuracy, legality or content of the third-party website or for that of subsequent links.

Except as expressly indicated in writing, Vishay products are not designed for use in medical, life-saving, or life-sustaining applications or for any other application in which the failure of the Vishay product could result in personal injury or death. Customers using or selling Vishay products not expressly indicated for use in such applications do so at their own risk. Please contact authorized Vishay personnel to obtain written terms and conditions regarding products designed for such applications.

No license, express or implied, by estoppel or otherwise, to any intellectual property rights is granted by this document or by any conduct of Vishay. Product names and markings noted herein may be trademarks of their respective owners.