

#### MTA 156

TE Internal #: 647290-1

Rectangular Power Connectors, Header, Plug, Wire-to-Board, 3 Position, 3.96 mm [.156 in] Centerline, Printed Circuit Board, UL 94V-

0, MTA 156


View on TE.com >



Connectors > Power Connectors > Rectangular Power > Rectangular Power Connectors











Rectangular Power Connector Type: Header

Connector & Housing Type: Plug
Connector System: Wire-to-Board

Number of Positions: 3

Centerline (Pitch): 3.96 mm [ .156 in ]

### **Features**

## **Product Type Features**

Header Type	Unshrouded
Rectangular Power Connector Type	Header
Connector & Housing Type	Plug
Connector System	Wire-to-Board
Sealable	No
Connector & Contact Terminates To	Printed Circuit Board
Configuration Features	
Number of Positions	3
PCB Mount Orientation	Vertical
Number of Power Positions	3
Number of Rows	1

600 VAC

### **Contact Features**

Operating Voltage



Mating Post Length	10.16 mm[.4 in]
PCB Contact Termination Area Plating Material Thickness	2.54 μm[100 μin]
Contact Layout	Inline
Contact Mating Area Plating Material	Tin
Contact Base Material	Copper Alloy
Contact Current Rating (Max)	7 A
Contact Retention Within Housing	Without
Contact Type	Pin
PCB Contact Termination Area Plating Material	Tin
Contact Mating Area Plating Material Thickness	100 μm[2.54 μin]
Termination Features	
Termination Post & Tail Length	3.17 mm[.125 in]
Termination Method to Printed Circuit Board	Through Hole - Solder
Mechanical Attachment	
Strain Relief	Without
Mating Retention	Without
Mating Alignment	Without
PCB Mount Alignment	Without
Panel Mount Feature	Without
PCB Mount Retention	Without
Connector Mounting Type	Board Mount
Housing Features	
Centerline (Pitch)	3.96 mm[.156 in]
Housing Color	Natural
Housing Material	Polyester - GF
Dimensions	
Connector Height	3.17 mm[.125 in]
PCB Thickness (Recommended)	.06 mm[1.6 in]
Product Width	6.35 mm[.25 in]
Product Length	11.89 mm[.468 in]
Usage Conditions	
Operating Temperature Range	-55 – 105 °C[-67 – 221 °F]



#### **Operation/Application**

Circuit Application	Power
Industry Standards	
UL Flammability Rating	UL 94V-0
Glow Wire Rating	Standard Part - Not Glow Wire
Packaging Features	
Packaging Quantity	2000
Packaging Method	Package

## **Product Compliance**

For compliance documentation, visit the product page on TE.com>

EU RoHS Directive 2011/65/EU	Compliant
EU ELV Directive 2000/53/EC	Compliant
China RoHS 2 Directive MIIT Order No 32, 2016	No Restricted Materials Above Threshold
EU REACH Regulation (EC) No. 1907/2006	Current ECHA Candidate List: JUNE 2023 (235) Candidate List Declared Against: JUNE 2023 (235) Does not contain REACH SVHC
Halogen Content	Not Low Halogen - contains Br or Cl > 900 ppm.
Solder Process Capability	Wave solder capable to 265°C

#### Product Compliance Disclaimer

This information is provided based on reasonable inquiry of our suppliers and represents our current actual knowledge based on the information they provided. This information is subject to change. The part numbers that TE has identified as EU RoHS compliant have a maximum concentration of 0.1% by weight in homogenous materials for lead, hexavalent chromium, mercury, PBB, PBDE, DBP, BBP, DEHP, DIBP, and 0.01% for cadmium, or qualify for an exemption to these limits as defined in the Annexes of Directive 2011/65/EU (RoHS2). Finished electrical and electronic equipment products will be CE marked as required by Directive 2011/65/EU. Components may not be CE marked. Additionally, the part numbers that TE has identified as EU ELV compliant have a maximum concentration of 0.1% by weight in homogenous materials for lead, hexavalent chromium, and mercury, and 0.01% for cadmium, or qualify for an exemption to these limits as defined in the Annexes of Directive 2000/53/EC (ELV). Regarding the REACH Regulation, the information TE provides on SVHC in articles for this part number is based on the latest European Chemicals Agency (ECHA) 'Guidance on requirements for substances in articles' posted at this URL: https://echa.europa.eu/guidance-documents/guidance-on-reach

# Compatible Parts





TE Part # CAT-103156-WBHSM Receptacle Housing: Wire-to-Board, with Mating Alignment, SL156



03P MTA156 HDR ASSY FL/ST LF

TE Part # 1-640383-0

10P MTA156 HDR ASSY STR SQ SN



03P MTA156 FD-THRU COVER



TE Part # 640551-3 03P MTA156 COVER



TE Part # 640383-3 03P MTA156 HDR ASSY STR SQ SN



TE Part # 641991-5 07P MTA156 HDT SQ W/O#1,4,6



TE Part # 643067-3 03P MTA156 MOLDED COVER



TE Part # 644168-1 09P MTA156 HDR W/LCK W/O#7



TE Part # 640643-3 03P MTA156 COVER F/T



TE Part # 1-640383-1 11P MTA156 HDR ASSY STR SQ SN



TE Part # 1744168-2 06P MTA156 HDR ASSY STR W/O2





TE Part # 641318-3 06CIR MTA156 R/A HDR ASY W/O#3



TE Part # 644712-1 03P MTA156 HDR ASSY STR W/O#2



07P MTA156 HDR ASSY STR W/O#6

Also in the Series MTA 156





Insertion & Extraction Tools(1)




PCB Connector Keying(2)



PCB Connector Mounting(1)







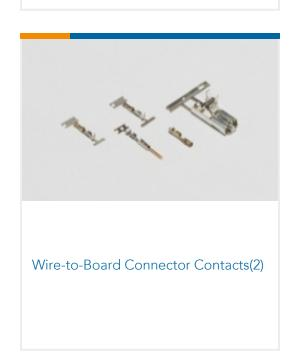


Power Contacts(2)



Rectangular Power Connectors(694)





# Customers Also Bought



## **Documents**

**Product Drawings** 

03P MTA156 HDR STR SN OMIT # 3

English

**CAD Files** 

3D PDF

3D

**Customer View Model** 

ENG\_CVM\_CVM\_647290-1\_D\_c-647290-1-d.2d\_dxf.zip

English

**Customer View Model** 

ENG\_CVM\_CVM\_647290-1\_D\_c-647290-1-d.3d\_igs.zip

English

**Customer View Model** 

ENG\_CVM\_CVM\_647290-1\_D\_c-647290-1-d.3d\_stp.zip

English

By downloading the CAD file I accept and agree to the **Terms and Conditions** of use.

Rectangular Power Connectors, Header, Plug, Wire-to-Board, 3 Position, 3.96 mm [. 156 in] Centerline, Printed Circuit Board, UL 94V-0, MTA 156



**Product Specifications** 

**Product Specification** 

English

Agency Approvals

Agency Approval Document

English