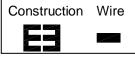
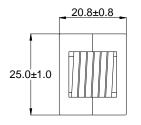
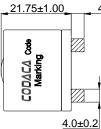
High Current Power Inductor CPRX2520L Series





1 Product Dimensions (mm)





4.0	<u>±1.0</u>		<u>B±</u>	0.8	
	15.5±0.8		9	C	2
Ļ	15.5±0.8				
	¥		>		
0.2		A±	0.4		

Inductance	1.2µH	2.2µH	3.3µH	4.7µH	6.8µH	8.2µH	10.0µH
A(mm)	3.20	2.50	2.00	1.80	1.60	1.40	1.10
B(mm)	10.80	10.85	11.35	11.55	12.30	12.50	10.85
C(mm)	4.20	3.50	3.00	2.80	2.60	2.40	2.00

* Date code will be changed by manufacture date.

2 Electrical Characteristics

Part No.	Inductance (µH)※1	D.C.R. (mΩ)		Isat (A)※2	Irms (A)※3
	±20%	Typical	Max	Typical	Typical
CPRX2520L-1R2MC	1.20	0.25	0.30	150.0	80.0
CPRX2520L-2R2MC	2.20	0.38	0.42	110.0	75.0
CPRX2520L-3R3MC	3.30	0.63	0.70	90.0	65.0
CPRX2520L-4R7MC	4.70	0.80	0.95	70.0	62.0
CPRX2520L-6R8MC	6.80	1.00	1.15	60.0	53.0
CPRX2520L-8R2MC	8.20	1.35	1.50	50.0	47.0
CPRX2520L-100MC	10.0	1.85	2.00	45.0	44.0

深圳市科达嘉电子有限公司 SHENZHEN CODACA ELECTRONIC CO., LTD

This product is not authorized for use in any application related to safety. Specification subject to change without notice. Please check website for latest information.

Outline:

- Excellent DC bias capability to handle instantaneous peak current.
- Flat wire winding, achieving very low DC resistance.
- The inductance value and dc bias characteristic are little affected by temperature.
- Magnetically shielded structure, excellent resistance to electromagnetic interference.

Features:

- Core material: Composite.
- Core and winding loss:
- www.codaca.com/DesignTool_Power-Inductor-Loss-Comparison. html
- Environmental: RoHS compliant, halogen free.
- Weight: 54.5g
- Moisture Sensitivity: Level (MSL) 1
- (Unlimited floor life at <30°C / 85% relative humidity)
- Operating temperature range: -55℃~+150℃
- (Including coil's temperature rise).
- Storage temperature range: -40°C~+125°C

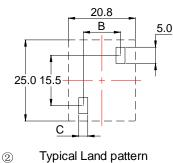
Application:

PV inverter/Industrial control/New energy

mm

(1)

- DC /DC converters/Motherboards/Filter
- High current switching regulators

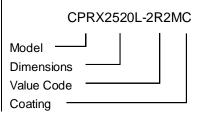


Typical Land pattern Schematic.

All data is tested on 25°C ambient temperature

- 1. Inductance measure condition at 100kHz,0.25V.
- 2. Isat: the actual value of DC current when the Inductance decrease 30% of its initial Value.
- 3. Irms: The actual value of DC current when the Temperature rise is $\Delta T50^{\circ}C(Ta=25^{\circ}C)$

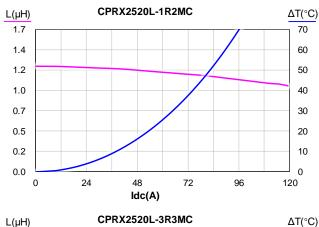
3 How to Order

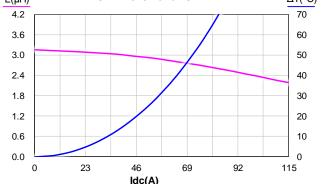


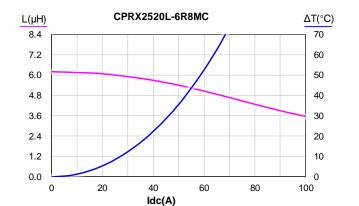
TEL: +86 755 89585372 FAX: +86 755 89585280 http://www.codaca.com E-mail: info@codaca.com

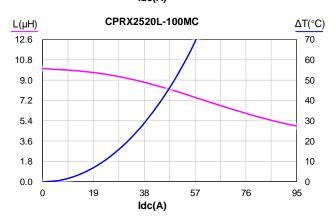
High Current Power Inductor CPRX2520L Series

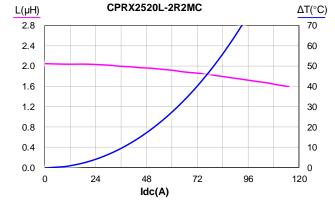
4 Saturation Current vs Temperature Rise Current Curve

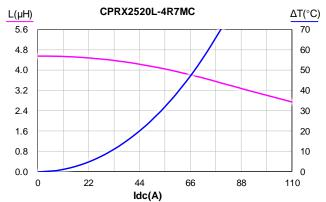


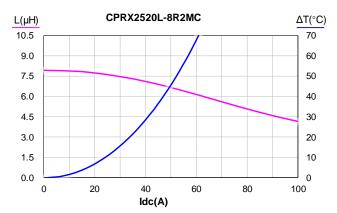










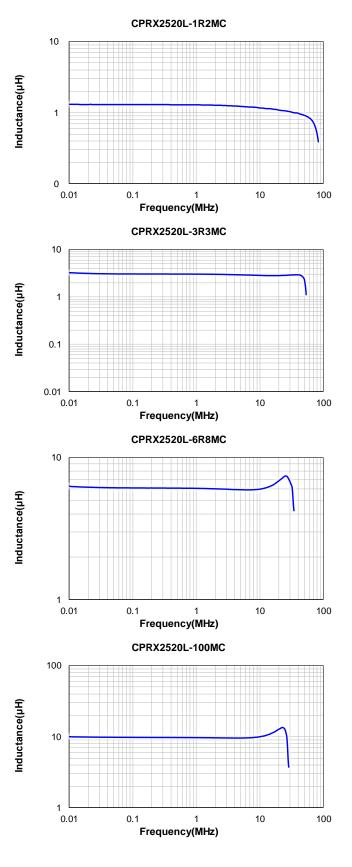


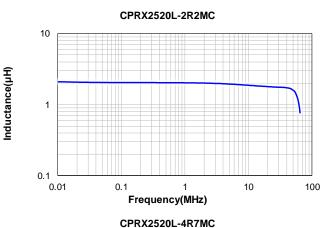
深圳市科达嘉电子有限公司 SHENZHEN CODACA ELECTRONIC CO., LTD


TEL: +86 755 89585372 FAX: +86 755 89585280 http://www.codaca.com E-mail: info@codaca.com

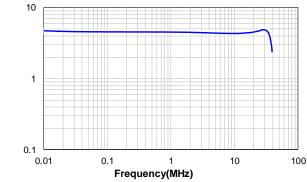
High Current Power Inductor CPRX2520L Series

5 L vs Frequency



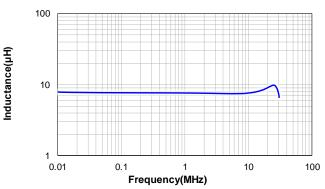






Inductance(µH)

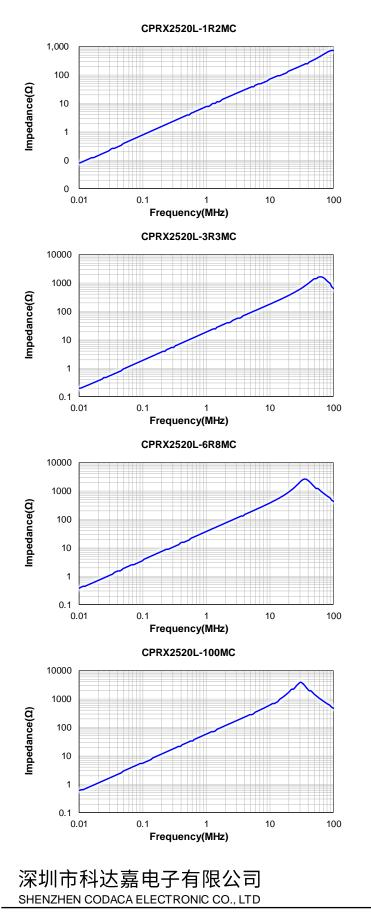
CPRX2520L-8R2MC



深圳市科达嘉电子有限公司 SHENZHEN CODACA ELECTRONIC CO., LTD

High Current Power Inductor CPRX2520L Series

6 Impedance vs Frequency



Frequency(MHz) CPRX2520L-8R2MC

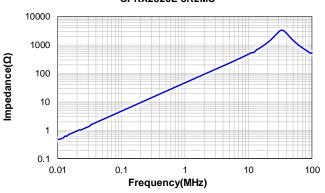
1

10

0.1

0.1

0.01



TEL: +86 755 89585372 FAX: +86 755 89585280 http://www.codaca.com E-mail: info@codaca.com

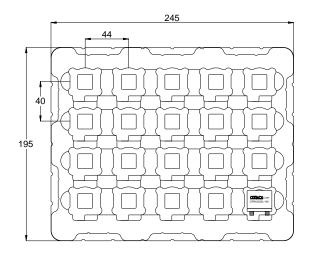
This product is not authorized for use in any application related to safety. Specification subject to change without notice. Please check website for latest information. 100

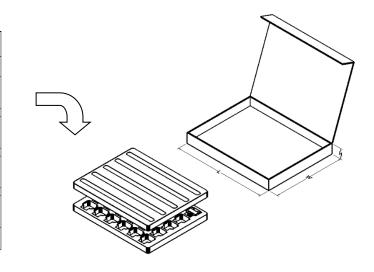


High Current Power Inductor CPRX2520L Series

7 Packing Specification

7.1 Plastic Tray Dimensions (mm)

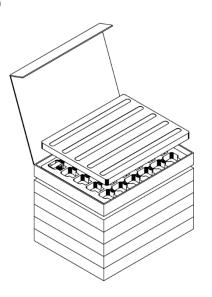


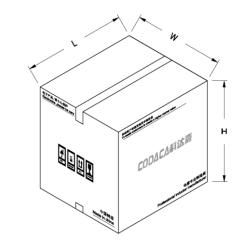


Packaging Unit (Pcs)	Material	
20	APET	

L typ	W typ	H typ	No. of Tray (Pcs)	Packaging Unit(Pcs)	Material
265	205	30	1	20	Paper

7.2 Packing(mm)





L typ	W typ	H typ	No. of Inner Carton	Packaging Unit(Pcs)	Material
275	232	261	7	140	Paper

26.5

深圳市科达嘉电子有限公司 SHENZHEN CODACA ELECTRONIC CO., LTD

 TEL: +86 755 89585372
 FAX: +86 755 89585280

 http://www.codaca.com
 E-mail: info@codaca.com

8 Notice of Use

- 8.1 Special remind:Circuit design, component placement, PCB size and thickness, cooling system and etc. all will affect the product temperature. Please verify the product temperature in the final application.
- 8.2 Product in packing storage condition:temperature 5~40°C, RH≤70%.
 If taking out for use, the remaining products should be sealed in plastic bags and preserved in accordance with the above conditions, to avoid oxidation of terminals (electrodes), affecting soldering status.
- 8.3 A storage of Codaca Electronic products for longer than 12 months is not recommended, Within other effects, the terminals may suffer degradation, resulting in bad solderability. Therefore, all products shall be used within the period of 12 months based on the day of shipment.
- 8.4 Do not keep products in unsuitable storage conditions, such as areas susceptible to high temperatures, high humidity, dust or corrosion.
- 8.5 Always handle products with care.
- 8.6 Don't touch electrodes directly with bare hands as oil secretions may inhibit soldering. Always ensure optimum conditions for soldering.
- 8.7 When this product will be used on a similar or new project to the original one, sometimes it might be unable to satisfy the specifications due to different condition of usage.
- 8.8 This inductor itself does not have any protective function in abnormal condition, such as overload, short-circuit, open-circuit conditions, etc. Therefore, it shall be confirmed that there is no risk of smoke, fire, dielectric withstand voltage, insulation resistance, etc., or use in abnormal conditions protective devicesor protection circuit in the end product.
- 8.9 Hi-Pot test with higher voltage than spec value will damage insulating material and shorten its life.
- 8.10 If using in potting compound, the magnet wire coating might be damaged, please consult with us.
- 8.11 Refrain from rinsing coils. If necessary, please consult with us.
- *8.12Codaca Electronic products without "V" prefix are qualified for industrial product requirement, and with "V" prefix are qualified for AEC-Q200, but it doesn't mean that Codaca Electronic products can absolutely meet specific industry norms and quality test standards in automotive electronics or more strict application fields. Codaca Electronic will be exempted from being responsible for the consequences of using Codaca products in automotive electronic view electronic or higher application field related to safety when without being aware of it.



TEL: +86 755 89585372 FAX: +86 755 89585280 http://www.codaca.com E-mail: info@codaca.com