

W

E502650

Features

- Halogen Free Available Upon Request By Adding Suffix "-HF"
- Lead Free Finish/RoHS Compliant (Note1) ("P"Suffix Designates Compliant. See Ordering Information)
- Low Forward Voltage Drop and High Current Capability
- Epoxy Meets UL 94 V-0 Flammability Rating

Maximum Ratings

- Operating Junction Temperature Range: -55°C to +150°C
- Storage Temperature Range: -55°C to +150°C
- Typical Thermal Resistance: 3°C/W Junction to Case(Note2)

Mechanical Data

• Mounting Torque: 0.5 in-lbs Maximum

MCC Part Number	Device Marking	Maximum Recurrent Peak Reverse Voltage	Maximum RMS Voltage	Maximum DC Blocking Voltage
KBJ4005G	KBJ4005G	50V	35V	50V
KBJ401G	KBJ401G	100V	70V	100V
KBJ402G	KBJ402G	200V	140V	200V
KBJ404G	KBJ404G	400V	280V	400V
KBJ406G	KBJ406G	600V	420V	600V
KBJ408G	KBJ408G	800V	560V	800V
KBJ410G	KBJ410G	1000V	700V	1000V

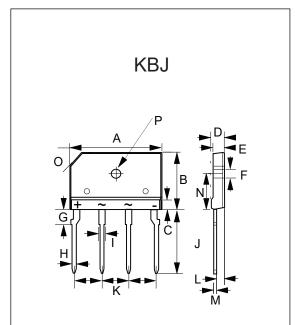
Electrical Characteristics @ 25°C Unless Otherwise Specified

Average Forward Current	I _{F(AV)}	4.0A	T _C = 110°C			
Peak Forward Surge Current	I _{FSM}	150A	8.3ms, Half Sine			
Maximum Forward Voltage Drop Per Element	V _F	1.0V	I _{FM} = 2.0A Per Element; T _J = 25°C (Note 3)			
Maximum DC Reverse Current at Rated DC Blocking Voltage	I _R	5μΑ 500μΑ	T _J = 25°C T _J = 125°C			
I ² t Rating for Fusing	I²t	93A ² S	t<8.3ms			
Typical Junction Capacitance	СЈ	50pF	Measured at 1.0MHz, V _R =4.0V			
Dielectric Strength	V _{dis}	2KV	Terminals to Case, AC 1 Minute			

Note: 1. High Temperature Solder Exemption Applied, See EU Directive Annex 7a.

- 2. Device mounted on 75mm x 45mm x 5.5mm Aluminum Plate Heatsink.
- 3. Pulse Test: Pulse Width 300usec, Duty Cycle 1%

4 Amp Glass Passivated Bridge Rectifiers 50 to 1000 Volts



DIMENSIONS					
DIM -	INCHES		MM		NOTE
	MIN	MAX	MIN	MAX	NOTE
Α	0.976	0.992	24.80	25.20	
В	0.579	0.602	14.70	15.30	
С	0.154	0.161	3.90	4.10	
D	0.173	0.189	4.40	4.80	
Е	0.134	0.150	3.40	3.80	
F	0.122	0.134	3.10	3.40	Ф
G	0.130	0.146	3.30	3.70	
Н	0.035	0.043	0.90	1.10	
I	0.059	0.075	1.50	1.90	
J	0.669	0.709	17.00	18.00	
K	0.287	0.303	7.30	7.70	
L	0.098	0.114	2.50	2.90	
M	0.024	0.031	0.60	0.80	
N	0.366	0.413	9.30	10.50	
0	0.118 X 45°		3.0 X 45°		
Р	0.122	0.134	3.10	3.40	Ф



Curve Characteristics

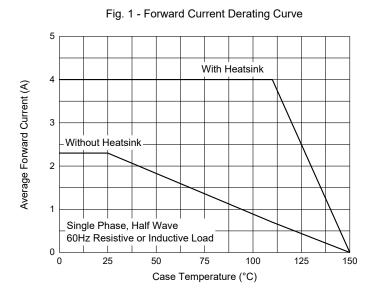
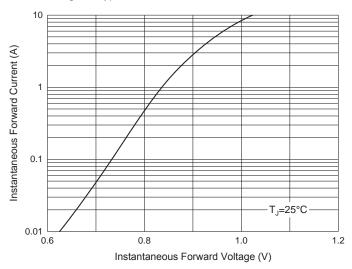


Fig. 3 - Typical Instantaneous Forward Characteristics



150 120 120 120 120 60 30 0 5 10 15 20 25 30

Reverse Voltage (V)

Fig. 5 - Typical Junction Capacitance

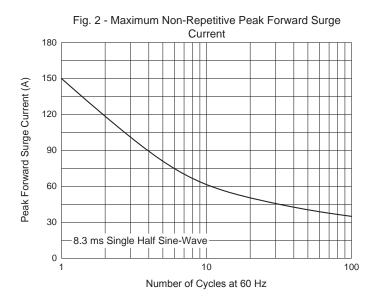
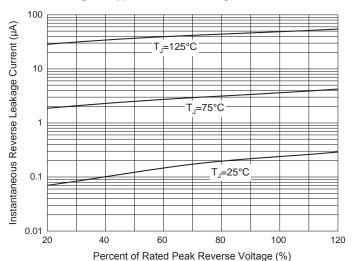


Fig. 4 - Typical Reverse Leakage Characteristics





Ordering Information

Device	Packing	
Part Number-BP	Bulk:20pcs/Tube,1Kpcs/Box,2Kpcs/Carton	

Note: Adding "-HF" Suffix For Halogen Free, eg. Part Number-BP-HF

IMPORTANT NOTICE

Micro Commercial Components Corp. reserves the right to make changes without further notice to any product herein to make corrections, modifications, enhancements, improvements, or other changes. **Micro Commercial Components Corp**. does not assume any liability arising out of the application or use of any product described herein; neither does it convey any license under its patent rights, nor the rights of others. The user of products in such applications shall assume all risks of such use and will agree to hold **Micro Commercial Components Corp**, and all the companies whose products are represented on our website, harmless against all damages. **Micro Commercial Components Corp**, products are sold subject to the general terms and conditions of commercial sale, as published at

https://www.mccsemi.com/Home/TermsAndConditions.

LIFE SUPPORT

MCC's products are not authorized for use as critical components in life support devices or systems without the express written approval of Micro Commercial Components Corporation.

CUSTOMER AWARENESS

Counterfeiting of semiconductor parts is a growing problem in the industry. Micro Commercial Components (MCC) is taking strong measures to protect ourselves and our customers from the proliferation of counterfeit parts. MCC strongly encourages customers to purchase MCC parts either directly from MCC or from Authorized MCC Distributors who are listed by country on our web page cited below. Products customers buy either from MCC directly or from Authorized MCC Distributors are genuine parts, have full traceability, meet MCC's quality standards for handling and storage. MCC will not provide any warranty coverage or other assistance for parts bought from Unauthorized Sources. MCC is committed to combat this global problem and encourage our customers to do their part in stopping this practice by buying direct or from authorized distributors.

Rev.3-6-05182022 3/3 MCCSEMI.COM