

DATASHEET

0805 Package Infrared LED with flat top view lens IR17-21C/TR8



Features

- High reliability
- Small double-end package
- Peak wavelength λp=940nm
- Package in 8mm tape on 7" diameter reel
- Low forward voltage
- Pb free
- The product itself will remain within RoHS compliant version.
- Compliance with EU REACH
- Compliance Halogen Free .(Br <900 ppm ,Cl <900 ppm , Br+Cl < 1500 ppm).

Descriptions

- IR17-21C/TR8 is an infrared emitting diode in miniature SMD package which is molded in a water clear epoxy with flat top view lens.
- The device is spectrally matched with silicon photodiode and phototransistor.

Applications

- PCB mounted infrared sensor
- Infrared remote control units with high power requirement
- Smoke detector
- Infrared applied system

Device Selection Guide

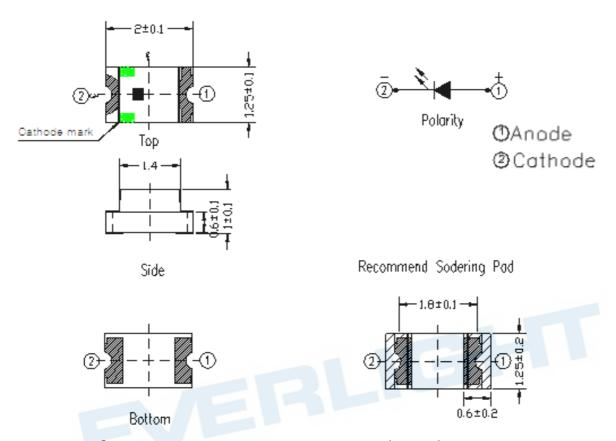
Part Category	Chip Material	Resin Color
IR	GaAlAs	Water Clear

Rev:9

Copyright © 2018, Everlight All Rights Reserved. Release Date : 2020/2/12.



Package Dimensions



Suggested pad dimension is just for reference only. Please modify the pad dimension based on individual need.

Notes: 1.All dimensions are in millimeters

- 2.Tolerances unless dimensions ± 0.1mm
- 3.Suggested pad dimension is just for reference only Please modify the pad dimension based on individual need

Absolute Maximum Ratings (Ta=25°C)

Parameter	Symbol	Rating	Units
Continuous Forward Current	lF	65	mA
Reverse Voltage	V_{R}	5	V
Operating Temperature	Topr	-40 ~ +85	$^{\circ}\!\mathbb{C}$
Storage Temperature	T _{stg}	-40 ~ +85	$^{\circ}\!\mathbb{C}$
Soldering Temperature*1	T _{sol}	260	$^{\circ}\!\mathbb{C}$
Power Dissipation at (or below) 25°C Free Air Temperature	P _d	130	mW

Notes: *1: Soldering time ≤ 5 seconds

Electro-Optical Characteristics (Ta=25°C)

2100ti 0 Optiodi Gildi dotto i ottoo (14-20 0)						
Parameter	Symbol	Condition Min. T		Тур.	Max.	Units
Radiant Intensity	le	I _F =20mA	0.22	-	4.25	mW/sr
Peak Wavelength	λр	I _F =20mA		940		nm
Spectral Bandwidth	Δλ	I _F =20mA		45		nm
Forward Voltage	VF	I _F =20mA	1.0		1.5	V
Reverse Current	I _R	V _R =5V			10	μA
View Angle	2θ1/2	I _F =20mA		120		deg

Reverse Light Current Specifications for Bin Grading

Rank	Condition	Min	Max	Unit	
Е		0.22	0.56		
F*		0.56	0.75	mW/sr	
F		0.75	1.25		
G	IF=20mA	1.25	2.25		
Н		2.25	3.25		
J		3.25	4.25		

Notes: Tolerance of Luminous Intensity: ±11%

狀態:Approved(正式發行)

Typical Electro-Optical Characteristics Curves

Fig.1 Forward Current vs.

Ambient Temperature

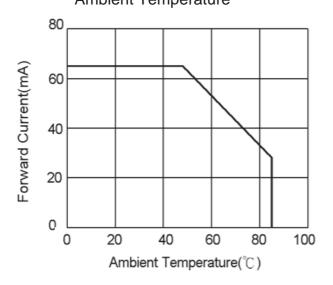
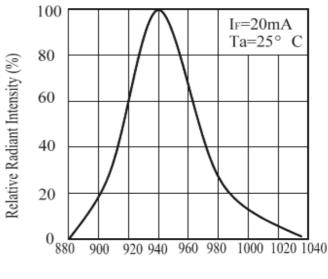


Fig.2 Spectral Distribution



Wavelength A (nm)

Fig. 3 Radiant Intensity vs.

Forward Current

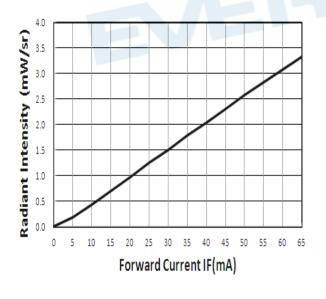
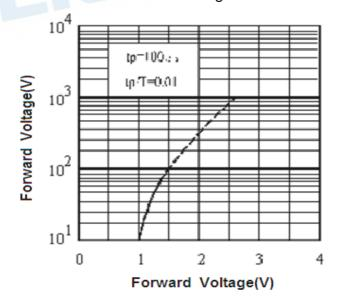


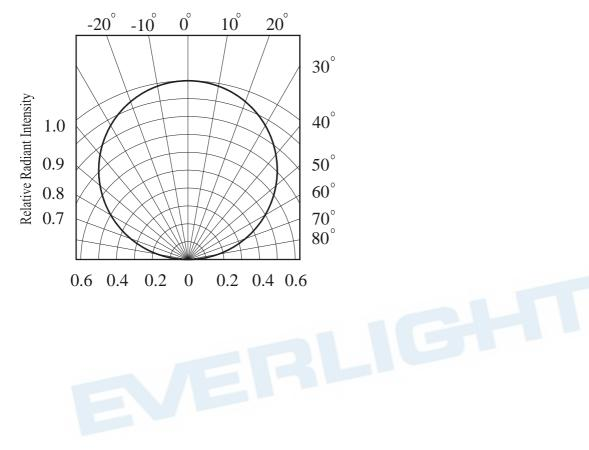
Fig.4 Forward Current vs
Forward Voltage





Typical Electro-Optical Characteristics Curves

Fig.5 Relative Radiant Intensity vs. Angular Displacement



狀態:Approved(正式發行)

Rev:9

Copyright © 2018, Everlight All Rights Reserved. Release Date : 2020/2/12.



Precautions For Use

1. Over-current-proof

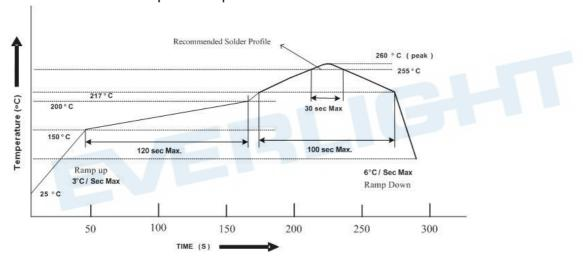
Customer must apply resistors for protection, otherwise slight voltage shift will cause big current change (Burn out will happen).

2. Storage

- 2.1 Do not open moisture proof bag before the products are ready to use.
- 2.2 After opening the package: The LEDs should be kept at 30℃ or less and 60%RH or less.
- 2.3 The LEDs should be used within 168 hours (7days) after opening the package.
- 2.4 If the moisture absorbent material (silica gel) has faded away or the LEDs have exceeded the storage time, baking treatment should be performed using the following conditions. Baking treatment : 60±5°C for 24 hours.

3. Soldering Condition

3.1 Pb-free solder temperature profile



- 3.2 Reflow soldering should not be done more than two times.
- 3.3 When soldering, do not put stress on the LEDs during heating.
- 3.4 After soldering, do not warp the circuit board.

狀態:Approved(正式發行)

Rev₉

Copyright © 2018, Everlight All Rights Reserved. Release Date : 2020/2/12.

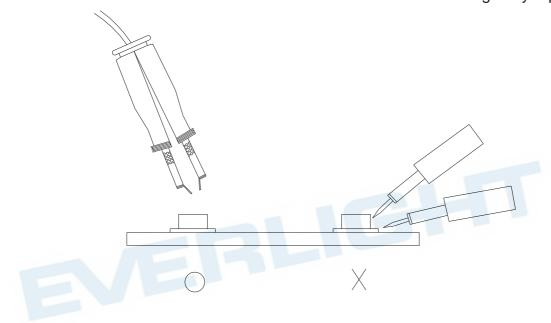


4. Soldering Iron

Each terminal is to go to the tip of soldering iron temperature less than 350°C for 3 seconds within once in less than the soldering iron capacity 25W. Leave two seconds and more intervals, and do soldering of each terminal. Be careful because the damage of the product is often started at the time of the hand solder.

5.Repairing

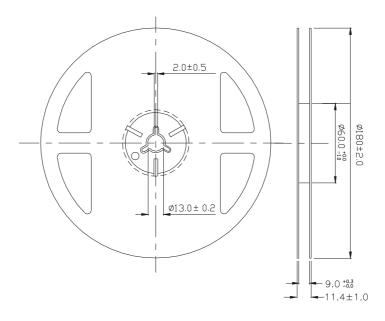
Repair should not be done after the LEDs have been soldered. When repairing is unavoidable, a double-head soldering iron should be used (as below figure). It should be confirmed beforehand whether the characteristics of the LEDs will or will not be damaged by repairing.



Copyright © 2018, Everlight All Rights Reserved. Release Date : 2020/2/12.

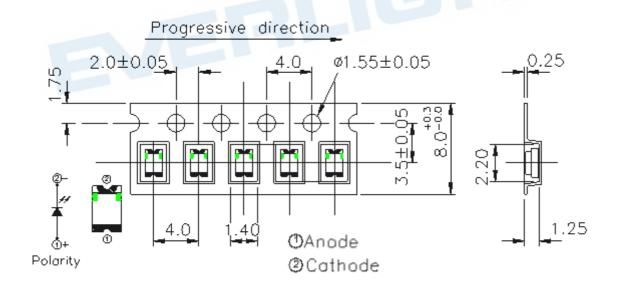
Rev:9

Package Dimensions



Note: The tolerances unless mentioned are ±0.1mm, Unit: mm


Carrier Taping Dimensions: (Quantity: 4000PCS/Reel)



Note: The tolerances unless mentioned are \pm 0.1mm, Unit: mm



Label Form Specification



CPN: Customer's Production Number

P/N: Production Number

LOT No: Lot Number QTY: Packing Quantity HUE: Peak Wavelength

CAT: Ranks

REF: Reference MSL-X: MSL Level

Made In: Manufacture place

DISCLAIMER

- EVERLIGHT reserves the right(s) on the adjustment of product material mix for the specification.
- 2. The product meets EVERLIGHT published specification for a period of twelve (12) months from date of shipment.
- The graphs shown in this datasheet are representing typical data only and do not show guaranteed values.
- 4. When using this product, please observe the absolute maximum ratings and the instructions for using outlined in these specification sheets. EVERLIGHT assumes no responsibility for any damage resulting from the use of the product which does not comply with the absolute maximum ratings and the instructions included in these specification sheets.
- 5. These specification sheets include materials protected under copyright of EVERLIGHT. Reproduction in any form is prohibited without obtaining EVERLIGHT's prior consent.
- 6. This product is not intended to be used for military, aircraft, automotive, medical, life sustaining or life saving applications or any other application which can result in human injury or death. Please contact authorized Everlight sales agent for special application request.

 ${\it EVERLIGHT\ ELECTRONICS\ CO.,\ LTD.}$

Office: No. 6-8, Zhonghua Rd., Shulin Dist.,

Copyright © 2018, Everlight All Rights Reserved. Release Date : 2020/2/12.

New Taipei City 23860, Taiwan

Tel: 886-2-2685-6688

Fax: 886-2685-2699 , 6897

http://www.everlight.com

Rev₉