# SPECIFICATION FOR APPROVAL 承 认 书

Description	•	Magnetic Buzzer
	•	IVIAGIIOLIO DALLOI

Vender's Part No. : **HYG-9605B** 

Customer's. Part No. :

Serial No. : FDM-2004

Version No. : 1.1

CUSTOMER'S APPROVED SIGNATURE			

Xinhua Huayu Electronic CO.,LTD. 兴 化 市 华 宇 电 子 有 限 公 司

江苏省兴化市陈堡镇人民路1号

TEL: 13625199874 FAX: +86-523-83723118 E-Mail: 391245375@qq.com Http://www.js-huayu.com

Approved By	Checked By	Made By
钱万进	易申	吕 玲

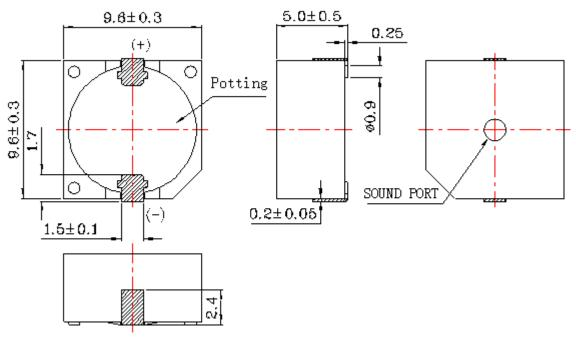
# A. SCOPE

This specification applies magnetic buzzer, HYG-9605B 3V

## **B. SPECIFICATION**

No.	ltem	Unit	Specification	Condition
1	Oscillation Frequency	KHz	$2.7 \pm 0.3$	
2	Operating Voltage	VDC	2~5	
3	Rated Voltage	VDC	3	
4	Current Consumption	mA	MAX. 30	at Rated Voltage
5	Sound Pressure Level	dB	MIN. 80	at 10cm at Rated Voltage
6	Tone Nature		Single	
7	Operating Temperature	°C	-20 ~ +70	
8	Storage Temperature	°C	-30 ~ +85	
9	Dimension	mm	9.6x 9.6x H5.0	See appearance drawing
10	Weight (MAX)	gram	1.5	
11	Housing Material		PPS(Black)	
12	Leading Pin		Plated Brass(Au)	See appearance drawing
13	Environmental Protection Regulation		RoHS	

# C. APPEARANCE DRAWING



Tol : ± 0.3 Unit: mm

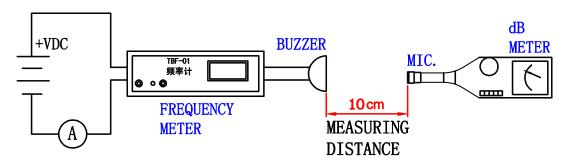
### **D.TESTING METHOD**

### **Standard Measurement conditions**

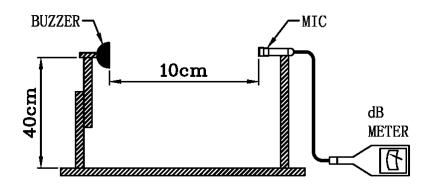
Temperature:25±2°C Humidity:45-65%

## **Acoustic Characteristics:**

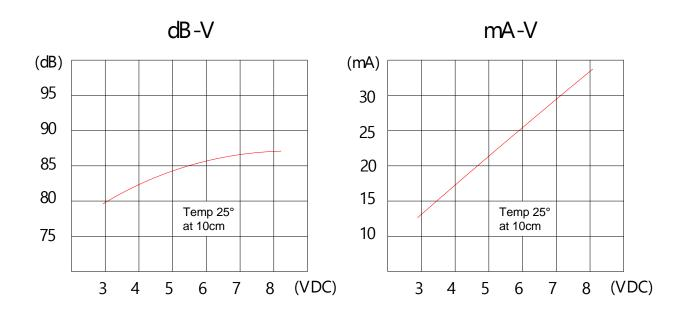
The oscillation frequency, current consumption and sound pressure are measured by the measuring instruments shown below



In the measuring test, buzzer is placed as follows:



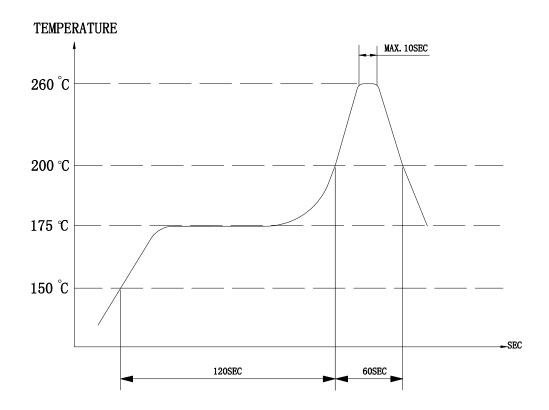
### E. VOLTAGE / CURRENT / SOUND PRESSURE CHARACTERISTICS



# **F. Soldering Condition**

(1)Recommendable reflow soldering condition is as follows (Reflow soldering is twice)

Note: It is requested that reflow soldering should be executed after heat of product goes down to normal.



Heat resistant line

(Used when heat resistant reliability test is performed)

(2)Manual soldering

Manual soldering temperature 350 °C within 5 sec.

## **G. RELIABILITY TEST**

NO.	ITEM	TEST CONDITION AND REQUIREMENT			
1	High Temperature Test (Storage)	After being placed in a chamber with 85 2°C for 96 hours and then being placed in normal condition for 2 hours.			
		Allowable variation of SPL after test: 10dB.			
2	Low Temperature Test (Storage)	After being Placed in a chamber with -30 2 °C for 96 hours and then being placed in normal condition for 2 hours.			
	(8-)	Allowable variation of SPL after test: 10dB.			
3	Humidity Test	After being Placed in a chamber with 90-95% R.H. at 40 2 °C for 96 hours and then being placed in normal condition for 2 hours.			
		Allowable variation of SPL after test: 10dB.			
		The part shall be subjected to 5 cycles. One cycle shall be consist of:			
4	Temperature Cycle Test	+70°C  +25°C  +25°C  -20°C  0.5hr  0.5  0.5  0.5  0.5  0.5  0.5  Allowable variation of SPL after test: 10dB.			
5	Drop Test	Drop on a hard wood board of 4cm thick, any directions ,6 times, at the height of 75cm.			
6	Vibration Test	Allowable variation of SPL after test: 10dB.  After being applied vibration of amplitude of 1.5mm with 10 to 55 Hz band of vibration frequency to each of 3 perpendicular directions for 2 hours.  Allowable variation of SPL after test: 10dB.			
7	Solderability Test	Lead terminals are immersed in rosin for 5 seconds and then immersed in solder bath of +300 5 °C for 3 1 seconds .  90% min. lead terminals shall be wet with solder (Except the edge of terminals).			
8	Terminal Strength Pulling Test	The force of 9.8N(1.0kg) is applied to each terminal in axial direction for 10 seconds.  No visible damage and cutting off.			
TEST CONDITION					

#### TEST CONDITION.

 Standard Test Condition
 : a) Temperature: +5 ~ +35 ℃
 b) Humidity: 45-85%
 c) Pressure: 860-1060mbar

 一般测试条件
 : a) 温度: +5 ~ +35 ℃
 b) 湿度: 45-85%
 c) 气压: 860-1060mbar

 Judgment Test Condition
 : a) Temperature: +25 ± 2 ℃
 b) Humidity: 60-70%
 c) Pressure: 860-1060mbar

 争议时测试条件
 : a) 温度: +25 ± 2 ℃
 b) 湿度: 60-70%
 c) 气压: 860-1060mbar

# H. PACKING STANDARD

