MESSRS:

SPECIFICATION FOR APPROVAL

承 认 书

DESCRIPTION : BUZZER

PART NO. : HYG-9045A

USER'S PART NO. :

DATE : 2022. 06. 25

CUSTOMER APPROVED :

Approved By	Checked By	Made By
	易申	吕 玲

JIANGSU HUAYU ELECTRONICS CO., LTD 兴化市华宇电子有限公司

地址: 江苏省兴化市陈堡工业区

电话: 13625199874 传真: 0523-83723118

网址: www.js-huayu.com 邮箱: 391245375@qq.com

Φ9*4. 5-3V

DATE:

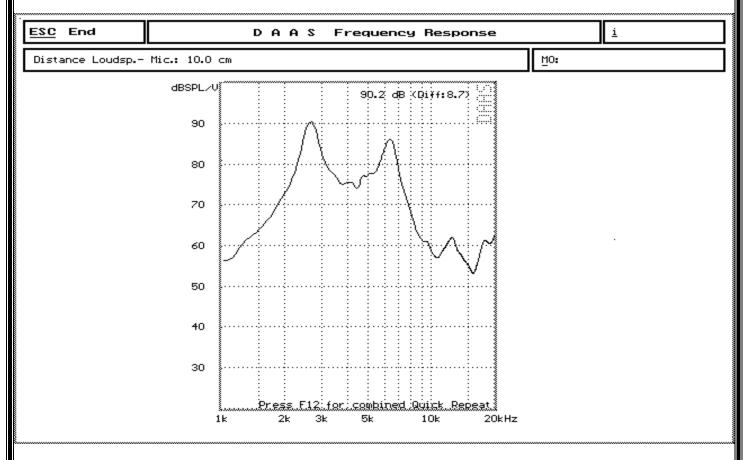
1. Electrical Characteristics

VER .:0

Oscillation Frequency (Hz)	2700	
Operating Voltage (Vp-p)	2.0 ~4.0	
Rated Voltage (Vp-p)	3.0	
Current Consumption (mA/max.)	80 at Rated Voltage	
Sound Pressure Level (dB/min.)	85 at 10cm at Rated Voltage	
Coil Resistance (Ω)	16 ±3	
Operating Temperature (°C)	-30 ~ +70	
Storage Temperature (°C)	-40 ~ +85	

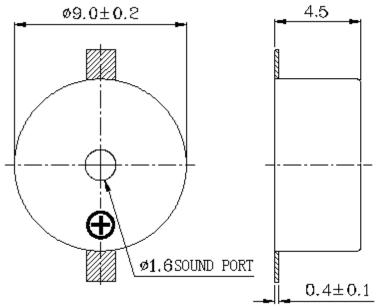
PS: Vp-p = 1/2duty, square wave

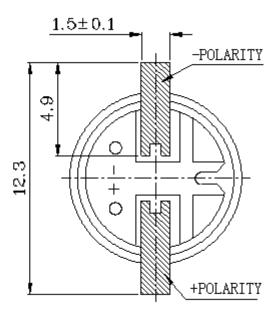
2. Typical Frequency Response Curve



3.Dimensions and Material

3-1 Shape



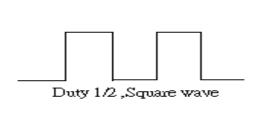


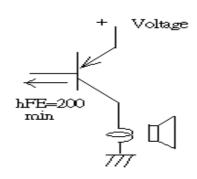
Unit: mm Tol: ± 0.3

3-2 Material

Housing	PPS plastic resin (Color : Black)
Leading Pin	Plated Brass
Weight (Gram)	0.8

4.Recommend Driving Circuit





The base current Ib should high enough so that it saturates the collector current of the transistor with the CB load.

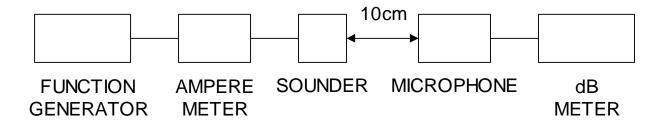
5. TESTING METHOD

· Standard Measurement conditions

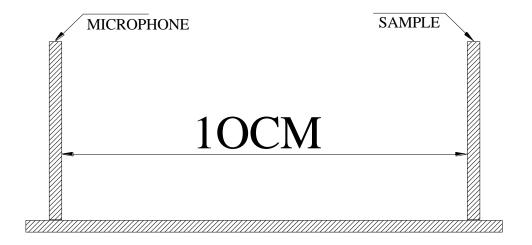
Temperature:25±2 °C Humidity:45-60%

· Acoustic Characteristics

The oscillation frequency, current consumption and sound pressure are measured by the measuring instruments shown below.



In the measuring test, buzzers is placed as follows:



6. RELIABILITY

ITEMS	METHOD OF TEST AND MEASUREMENTS	PERFORMANCE
Coldness withstanding	After 98 hours of being exposed to -30 $^{\circ}$	No abnormality shall exist
	environment, should be returned to normal	
	environment for 2 hours, then re-proceed to test.	
Hotness withstanding	After 98 hours of being exposed to +80 $^{\circ}$	No abnormality shall exist
	environment, should be returned to normal	
	environment for 2 hours, then re-proceed to test.	
Humidity withstanding	After 98 hours of being exposed to 40 $^{\circ}$ C 95%RH	No abnormality shall exist
	environment in actual operation, should be	
	returned to normal environment for 2 hours, then	
	re-proceed to test.	
Durability	Testing after 1,000 hours actual continuous	No abnormality
	operation. (at standard measurement conditions)	shall exist
Drop	A natural drop from 75cm high down to the	No abnormality
withstanding	ground.	shall exist
Vibration	Vibration of 2,000 cycles per minute, 2mm	No abnormality
withstanding	amplitude, applied in X, Y and Z directions for 30	shall exist
	minutes each.	

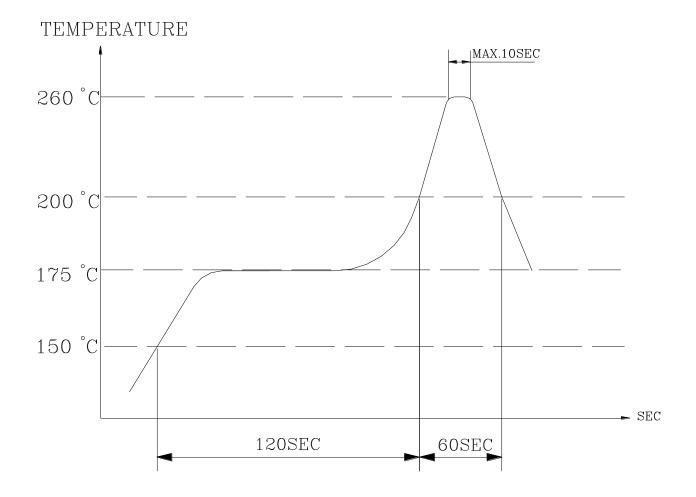
7. PACKAGE METHOD

- <1 > One inner box consists of 100pcs.
- < 2 > 50 inner boxes are packed in a carton box. (L*W*H=490*410*265mm) (5000pcs of $\Phi9*4.3-3V$ are packed in a carton box.)

8. Soldering Condition

(1) Recommendable reflow soldering condition is as follows (Reflow soldering is twice)

Note: It is requested that reflow soldering should be executed after heat of product goes down to normal.



Heat resistant line (Used when heat resistant reliablity test is performed)

(2) Manual soldering Manual soldering temperature 350 °C within 10 sec.