

Bi-directional TVS Diodes Array

SOT-23 Plastic-Encapsulate ESD Protection Diodes

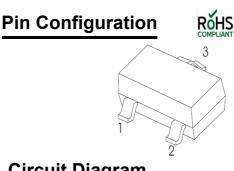
DESCRIPTION

The SMxxOC Series is designed for applications requiring transient overvoltage protection capability. They are intended for use in voltage and ESD sensitive equipment such as computers, printers, business machines, communication systems, medical equipment and other applications. These devices are ideal for situations where board space is at a premium.

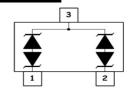
This series has been specifically designed to protect sensitive components which are connected to power, data and transmission lines from overvoltage caused by ESD(electrostatic discharge), CDE (Cable Discharge Events), and EFT (electrical fast transients).

Features

- ♦ 130 Watts Peak Pulse Power per (8/20µs)
- ◆ IEC61000-4-2 (ESD) ±15kV (air), ±8kV (contact)
- ◆ IEC61000-4-4 (EFT) 40A (5/50ns)
- Protects two bidirectional line
- Low clamping voltage
- Low leakage current
- Working voltages : 5.0V, 12V
- Meets MSL 1 Requirements



Circuit Diagram



Mechanical Characteristics

- ♦ Package: SOT-23
- ♦ Flammability Rating: UL 94V-0
- Terminal: Matte tin plated.
- High temperature soldering guaranted: 260°C/10s
- Packaging: Tape and Reel

Applications

- Cell Phone Handsets and Accessories
- Microprocessor based equipment
- Personal Digital Assistants (PDA's)
- Notebooks, Desktops, and Servers
- Portable Instrumentation
- Networking and Telecom
- Serial and Parallel Ports
- Quick charger

Absolute Maximum Ratings (T_A=25°C unless otherwise specified)

| Parameter | Symbol | Value | Unit |
|--|------------------|--------------|------|
| ESD per IEC 61000-4-2 (Air) ESD per IEC 61000-4-2 (Contact) | Vesd | ± 30 ± 20 | KV |
| Peak Pulse Power(tp=8/20us waveform) | P _{PP} | 130 | W |
| Operating Temperature | T _{OPT} | −55 to +150 | °C |
| Storage Temperature | Тѕтс | −55 to +150 | °C |
| Lead Solder Temperature – Maximum (10 Second Duration) | TL | 260(10 sec.) | °C |

The above data are for reference only.



SMxxOC Series

Bi-directional TVS Diodes Array

Electrical Characteristics (TA=25°C unless otherwise specified)

| PART NUMBER | DEVICE MARKING | V _{RWM} (V) (max.) | V _B (V) (min.) | I _⊤ (mA) | V _C @1A (V) (max.) | V, (V (max.) | | Ι _R (μΑ) (max.) | C _T (pF) (max.) |
|----------------|-------------------|-----------------------------------|---------------------------------|------------------------|-------------------------------------|--------------------|---|----------------------------------|----------------------------------|
| SM05OC | CO05 | 5.0 | 5.6 | 1 | 8.5 | 16.0 | 8 | 1 | 15 |
| SM12OC | CO12 | 12.0 | 13.3 | 1 | 19 | 26.0 | 5 | 0.2 | 15 |

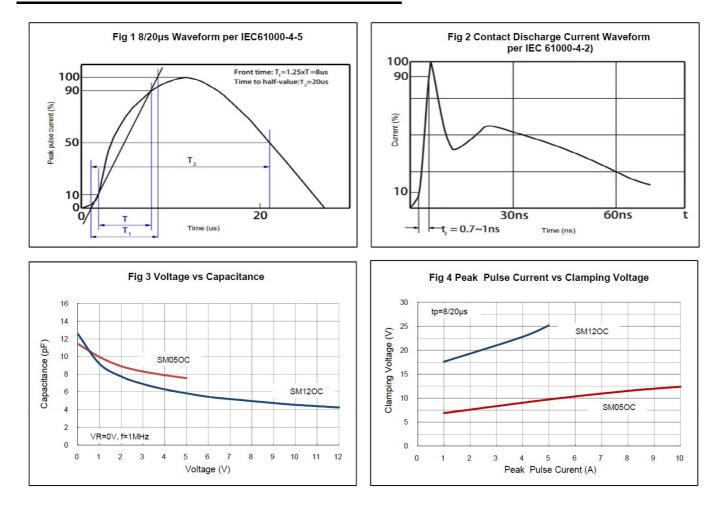
The above data are for reference only.



SMxxOC Series

Bi-directional TVS Diodes Array

ELECTRICAL CHARACTERISTICS CURVE

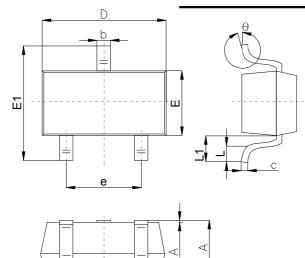


The curve above is for reference only.

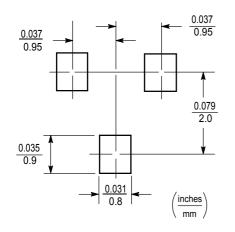


SMxxOC Series Bi-directional TVS Diodes Array

SOT-23 Package Outline Dimensions



Suggested Pad Layout



| Symbol | Dimens | ions In Mi | llimeters |
|--------|---------|------------|-----------|
| Symbol | Min Typ | | Max |
| А | 0.89 | 1.00 | 1.40 |
| A1 | 0.01 | 0.06 | 0.10 |
| b | 0.37 | 0.44 | 0.50 |
| С | 0.09 | 0.13 | 0.20 |
| D | 2.80 | 2.90 | 3.10 |
| E | 1.20 | 1.30 | 1.60 |
| E1 | 2.10 | 2.40 | 2.80 |
| е | 1.78 | 1.90 | 2.04 |
| L | 0.10 | | 0.30 |
| L1 | 0.35 | 0.54 | 0.69 |
| θ | 0° | | 10° |

Note:

1. Controlling dimension:in/millimeters.

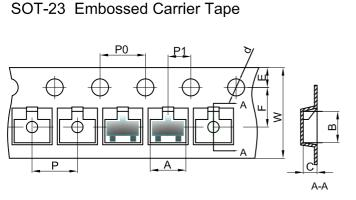
2. General tolerance: ±0.05mm.

3. The pad layout is for reference purposes only.



SMxxOC Series

Bi-directional TVS Diodes Array

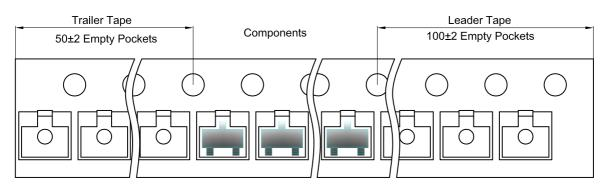


Packaging Description:

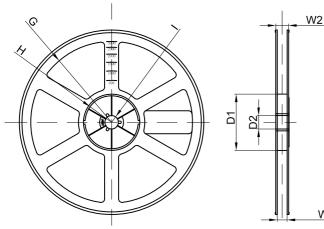
SOT-23 parts are shipped in tape. The carrier tape is made from a dissipative (carbon filled) polycarbonate resin. The cover tape is a multilayer film (Heat Activated Adhesive in nature) primarily composed of polyester film,adhesive laye,sealant, and anti-static sprayed agent. These reeled parts In standard option are shipped with 3,000 units per 7" or 17.8cm diameter reel. The reels are clear in color and is made of polystyrene plastic (anti-static coated).

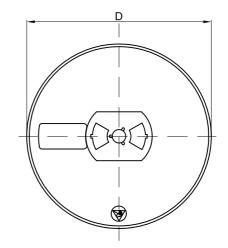
| Dimensions are in millimeter | | | | | | | | | | |
|------------------------------|------|------|------|-------|------|------|------|------|------|------|
| Pkg type | А | В | С | d | Е | F | P0 | Р | P1 | W |
| SOT-23 | 3.15 | 2.77 | 1.22 | Ø1.50 | 1.75 | 3.50 | 4.00 | 4.00 | 2.00 | 8.00 |

SOT-23 Tape Leader and Trailer









| Dimensions are in millimeter | | | | | | | | |
|------------------------------|---------|-------|-------|--------|--------|-------|------|-------|
| Reel Option | D | D1 | D2 | G | Н | I | W1 | W2 |
| 7"Dia | Ø178.00 | 54.40 | 13.00 | R78.00 | R25.60 | R6.50 | 9.50 | 12.30 |

W1

| REEL | Reel Size | Box | Box Size(mm) | Carton | Carton Size(mm) | G.W.(kg) |
|----------|-----------|------------|--------------|-------------|-----------------|----------|
| 3000 pcs | 7 Inch | 45,000 pcs | 203×203×195 | 180,000 pcs | 438×438×220 | |