

US/USQ Series Quartz Crystal 1.6 x 1.2 x 0.4mm Max.

Miniature Quartz Crystal Ceramic SMD

US/USQ



1.6 x 1.2mm Ceramic SMD

Product Description

The DIODES™ 4-pad US/USQ Series seam seal devices incorporate a ultra-miniature AT-cut crystal resonator housed in a standard 1.6 x 1.2mm ceramic package. These compact crystals are ideal for surface mounting in densely populated or small form-factor PCB applications.

Product Features

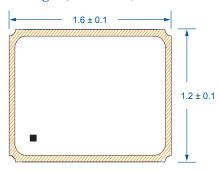
- Rugged AT-cut Crystal Construction
- Miniature 1.6 x 1.2mm Ceramic Package
- Available on Tape & Reel; 8mm Tape, 3000 Units Per Reel
- AEC-Q 200 Compliant Grade 1
- Totally Lead-Free & Fully RoHS Compliant (Notes 1 & 2)
- Halogen and Antimony Free. "Green" Device (Note 3)
- The USQ Series are suitable for automotive applications requiring specific change control; these parts is AEC-Q200 qualified, PPAP capable, and manufactured in IATF 16949 certified facilities.

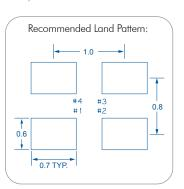
https://www.diodes.com/quality/product-definitions/

Typical Application(s)

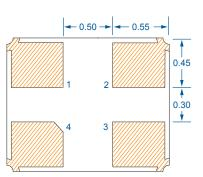
- Portable / Hand-held PCs
- PCMCIA Cards
- Bluetooth
- Wireless LAN
- RF-SIM
- Pin Drive
- SD Module
- Automotive

Package: (Scale: none; Dimensions are in mm)





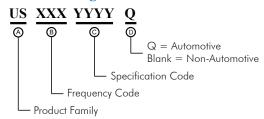




Pin Functions:

Pin	Function
1	Xtal
2	GND
3	Xtal
4	GND

Part Ordering Information:



Following the above format, Saronix-eCera part numbers will be assigned upon confirmation of exact customer requirements.

Notes

- 1. No purposely added lead. Fully EU Directive 2002/95/EC (RoHS), 2011/65/EU (RoHS 2) & 2015/863/EU (RoHS 3) compliant.
- 2. See https://www.diodes.com/quality/lead-free/ for more information about Diodes Incorporated's definitions of Halogen- and Antimony-free, "Green" and Lead-free.
- 3. Halogen- and Antimony-free "Green" products are defined as those which contain <900ppm bromine, <900ppm chlorine (<1500ppm total Br + Cl) and <1000ppm antimony compounds.

© Diodes Incorporated • US: +1-408-232-9100 TW: +886-3-4518888 • www.diodes.com

Miniature Quartz Crystal Ceramic SMD us/usq



A Product Line of Diodes Incorporated PERICOM*

US/USQ Series Quartz Crystal 1.6 x 1.2 x 0.4mm Max.

Frequency Range:

• 24.000000 MHz to 60.000000 MHz (Fundamental)

Characteristics at 25°C ±2°C:

- Frequency Calibration Tolerance: ±10ppm, to ±50ppm
- Load Capacitance: 6 to 20pF or Series Resonance
- Equivalent Series Resistance (ESR):
- $^{\text{\tiny D}}$ 120 Ω Max. (24.000000 to 29.999999 MHz)
- -100Ω Max. (30.000000 to 39.999999 MHz)
- $\sim 80\Omega$ Max. (40.000000 to 49.999999 MHz)
- $^{\rm o}$ 60 Ω Max. (50.000000 to 60.000000 MHz)
- Drive Level: $10\mu W$ typ. $(100\mu W \text{ max})$
- Shunt Capacitance:
- 1pF Max. (24.000000 to 39.999999 MHz)
- 1.5pF Max. (40.000000 to 60.000000 MHz)

Temperature Range:

- Operating: -20°C to +70°C or -40°C to +85°C or -40°C to +105°C or -40°C to +125°C
- Storage: -55° C to $+125^{\circ}$ C

Frequency Stability (Reference to the Frequency at 25°C):

- -20°C to +70°C: ± 10 ppm, to ± 100 ppm
- -40°C to +85°C: ± 15 ppm, to ± 100 ppm
- -40° C to $+105^{\circ}$ C: ± 20 ppm, to ± 100 ppm
- -40°C to +125°C: ± 50 ppm, to ± 100 ppm

Aging at 25°C, First Year:

- ± 2 ppm Max. (24.000000 to 50.000000 MHz)
- ± 3 ppm Max. (50.000001 to 60.000000 MHz)

Reflow Temperature:

• 260°C Max, 10 seconds Max

Mechanical

- Shock: JESD22-B104 Condition B
- Solderability: J-STD-002
- Vibration: JESD22-B103
- Solvent Resistance: JESD22-B107
- Resistance to Soldering Heat: J-STD-020C Table 5-2 Pb-free devices (3 cycles max)

Environmental

- Gross Test Leak: JESD22-A109, Condition C
- Fine Test Leak: JESD22-A109, Condition A1
- Moisture Resistance: JESD22-A113
- Insulation Resistance: 500 MΩ min (100 VDC)

Miniature Quartz Crystal Ceramic SMD Us/Usq



A Product Line of Diodes Incorporated PERICOM*

US/USQ Series Quartz Crystal 1.6 x 1.2 x 0.4mm Max.

IMPORTANT NOTICE

- DIODESINCORPORATED(Diodes)ANDITSSUBSIDIARIESMAKENOWARRANTYOFANYKIND,EXPRESSORIMPLIED,WITHREGARDSTOANYINFOR-MATION CONTAINED IN THIS DOCUMENT, INCLUDING, BUT NOT LIMITED TO, THE IMPLIED WARRANTIES OF MERCHANTABILITY, FITNESS FOR A PARTICULAR PURPOSEORNON-INFRINGEMENTOFTHIRDPARTYINTELLECTUALPROPERTYRIGHTS(ANDTHEIREQUIVALENTSUNDERTHELAWSOFANYJURISDICTION).
- The Information contained herein is for informational purpose only and is provided only to illustrate the operation of Diodes' products described herein and application examples. Diodes does not assume any liability arising out of the application or use of this document or any product described herein. This document is intended for skilled and technically trained engineering customers and users who design with Diodes' products. Diodes' products may be used to facilitate safety-related applications; however, in all instances customers and users are responsible for (a) selecting the appropriate Diodes products for their applications, (b) evaluating the suitability of Diodes' products for their intended applications, (c) ensuring their applications, which incorporate Diodes' products, comply the applicable legal and regulatory requirements as well as safety and functional-safety related standards, and (d) ensuring they design with appropriate safeguards (including testing, validation, quality control techniques, redundancy, malfunction prevention, and appropriate treatment for aging degradation) to minimize the risks associated with their applications.
- Diodes assumes no liability for any application-related information, support, assistance or feedback that may be provided by Diodes from time to time. Any customer or user of this document or products described herein will assume all risks and liabilities associated with such use, and will hold Diodes and all companies whose products are represented herein or on Diodes' websites, harmless against all damages and liabilities.
- Products described herein may be covered by one or more United States, international or foreign ing patent applications. Product names and markings noted herein may also be covered by one or more United States, international or foreign trademarks and trademark applications. Diodes does not convey any license under any of its intellectual property rights or the rights of any third parties (including third parties whose products and services may be described in this document or on Diodes' website) under this document.
- Diodes' products are provided subject to Diodes' Standard Terms and Conditions of Sale (https://www.diodes.com/about/company/termsand-conditions/terms-and-conditions-of-sales/) or other applicable terms. This document does not alter or expand the applicable warranties provided by Diodes. Diodes does not warrant or accept any liability whatsoever in respect of any products purchased through unauthorized sales channel.
- Diodes' products and technology may not be used for or incorporated into any products or systems whose manufacture, use or sale is prohibited under any applicable laws and regulations. Should customers or users use Diodes' products in contravention of any applicable laws or regulations, or for any unintended or unauthorized application, customers and users will (a) be solely responsible for any damages, losses or penalties arising in connection therewith or as a result thereof, and (b) indemnify and hold Diodes and its representatives and agents harmless against any and all claims, damages, expenses, and attorney fees arising out of, directly or indirectly, any claim relating to any noncompliance with the applicable laws and regulations, as well as any unintended or unauthorized application.
- While efforts have been made to ensure the information contained in this document is accurate, complete and current, it may contain technical inaccuracies, omissions and typographical errors. Diodes does not warrant that information contained in this document is error-free and Diodes is under no obligation to update or otherwise correct this information. Notwithstanding the foregoing, Diodes reserves the right to make modifications, enhancements, improvements, corrections or other changes without further notice to this document and any product described herein. This document is written in English but may be translated into multiple languages for reference. Only the English version of this document is the final and determinative format released by Diodes.
- Any unauthorized copying, modification, distribution, transmission, display or other use of this document (or any portion hereof) is prohibited. Diodes assumes no responsibility for any losses incurred by the customers or users or any third parties arising from any such unauthorized use.
- 9. This Notice may be periodically updated with the most recent version available at https://www.diodes.com/about/company/terms-and-conditions/important-notice

DIODES is a trademark of Diodes Incorporated in the United States and other countries. The Diodes logo is a registered trademark of Diodes Incorporated in the United States and other countries. © 2022 Diodes Incorporated. All Rights Reserved.

www.diodes.com

October 2022

Mouser Electronics

Authorized Distributor

Click to View Pricing, Inventory, Delivery & Lifecycle Information:

Diodes Incorporated:

<u>US3200003 US2600008Z US3840005 US2600019 US3200025 US3840012 US2400015 US2500007</u> US3200013 US3200023 US4800007