

### DIO8210H Adaptive 100/120Hz Current Ripple Remover Max LED Current ≤350mA

### Features

- Wide input voltage range
- Internal 85V power MOSFET
- Adaptive 100/120Hz current ripple remover for dimmable LED luminaries with wide input current range from 50mA up to 350mA
- LED voltage low to 0.4V when LED current is 350mA
- Multiple protection features:
  - ♦ Reliable LED voltage limit
  - ♦ Reliable LED current limit
  - ♦ Reliable Short LED Protection (SLP)
  - ♦ Hot-plug protection
  - ♦ Over Temperature Protection (OTP)
- EP-SOIC8 package

### Applications

• Flickerless LED lighting

### **Block Diagram**

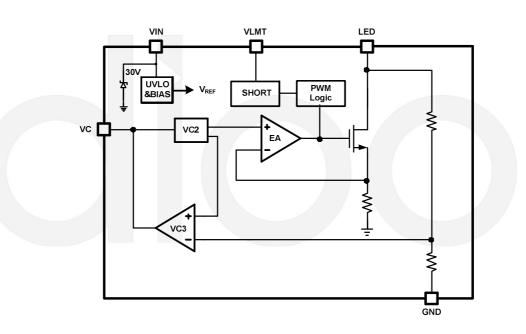
### Descriptions

DIO8210H is used to drive a LED string, and remove the 100/120Hz current ripple on AC/DC power by a capacitor between VC and GND.

If the voltage on LED pin exceeds 6V, the current ripple removing function is disabled, which could help limit the power dissipation on chip. DIO8210H provides short protection, open protection and HOT-PLUG protection.

The maximum LED current is internally limited at 0.5A.

DIO8210H provides over thermal protection. When the OTP is trigged, the function of current ripple removing is shielded until the temperature drop to  $130^{\circ}$ C.

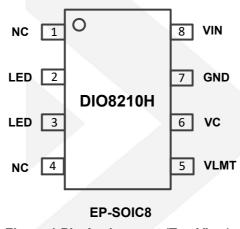




### **Ordering Information**

Order Part Number	Top Marking		T <sub>A</sub>	Package	
DIO8210HXS8	DIO8210H	Green	-40 to +125°C	EP-SOIC8	Tape & Reel, 2500

### **Pin Assignments**





### **Pin Definitions**

Pin Name	Description		
VIN	Power Supply voltage input		
LED	Connect to Cathode of LED string		
GND	Ground		
VLMT	Adjustable LED Short Protection Threshold		
VC	Adjustable LED Current Ripple. By connecting a capacitor between VC to GND to regulate the current ripple.		



# Absolute Maximum Ratings

Stresses beyond those listed under "Absolute Maximum Rating" may cause permanent damage to the device. These are stress ratings only and functional operation of the device at these or any other condition beyond those indicated in the operational sections of the specifications is not implied. Exposure to absolute maxim rating conditions for extended periods may affect device reliability.

Parameter	Rating	Unit
VIN	30	V
LED	-0.3 to 85	V
VC, VLMT	-0.3 to 6	V
Junction Temperature	150	°C
Lead Temperature	260	°C
Storage Temperature	-65 to +150	°C
Thermal Resistance / θ <sub>JA</sub>	45	°C/W

### **Recommend Operating Conditions**

The Recommended Operating Conditions table defines the conditions for actual device operation. Recommended Operating conditions are specified to ensure optimal performance to the datasheet specifications. DIOO does not Recommend exceeding them or designing to Absolute Maximum Ratings.

Parameter	Rating	Unit
VIN	10 to 30	V
LED	<85	V



### **Electrical Characteristics**

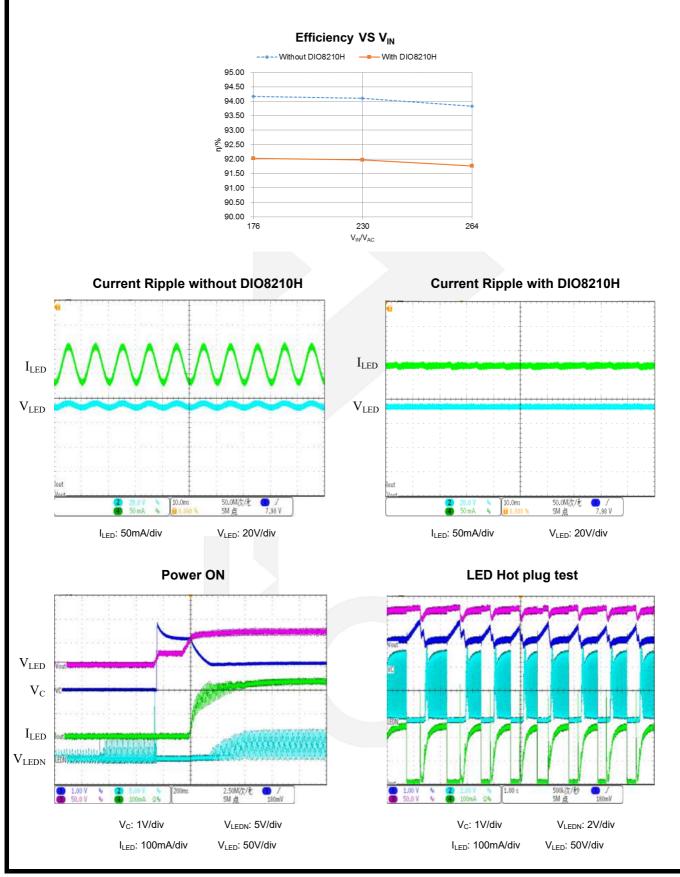
 $T_{\text{A}}$  = 25°C, VIN = 12V,  $C_{\text{C}}$  =1 $\mu\text{F},$  unless otherwise specified.

Symbol	Parameter	Test Conditions	Min	Тур	Max	Unit
V <sub>IN_CLP</sub>	VIN clamp voltage			30		V
V <sub>IN_ON</sub>	V <sub>IN</sub> Power On Voltage Threshold			15.3		V
V <sub>IN_OFF</sub>	V <sub>IN</sub> Power Off Voltage Threshold			9		V
I <sub>IN_OP</sub>	V <sub>IN</sub> Operation Current	I <sub>LED</sub> =300mA		0.25		mA
V <sub>LED_LIMIT</sub>	LED Voltage Limit Threshold	LED voltage when voltage limit is trigged	5.4	6	6.6	V
VTH_SHORT	LED Short Protection Threshold	VLMT voltage when LED short protection is trigged	1.8	2	2.2	V
T <sub>SP</sub>	LED Short Protection Delay Time			60		μs
Т <sub>SH</sub>	LED Short Protection Hold Time			10		ms
V <sub>LED_MIN</sub>	Min LED Pin Voltage when operation	I <sub>LED</sub> =300mA		0.60		V
IOPEN	LED Current open Threshold			0.03		А
I <sub>LIMIT</sub>	LED Current Limit			0.5		А
T <sub>SD</sub>	Thermal Shutdown Threshold			160		°C
T <sub>HYST</sub>	Thermal Shutdown Hysteresis			30		°C

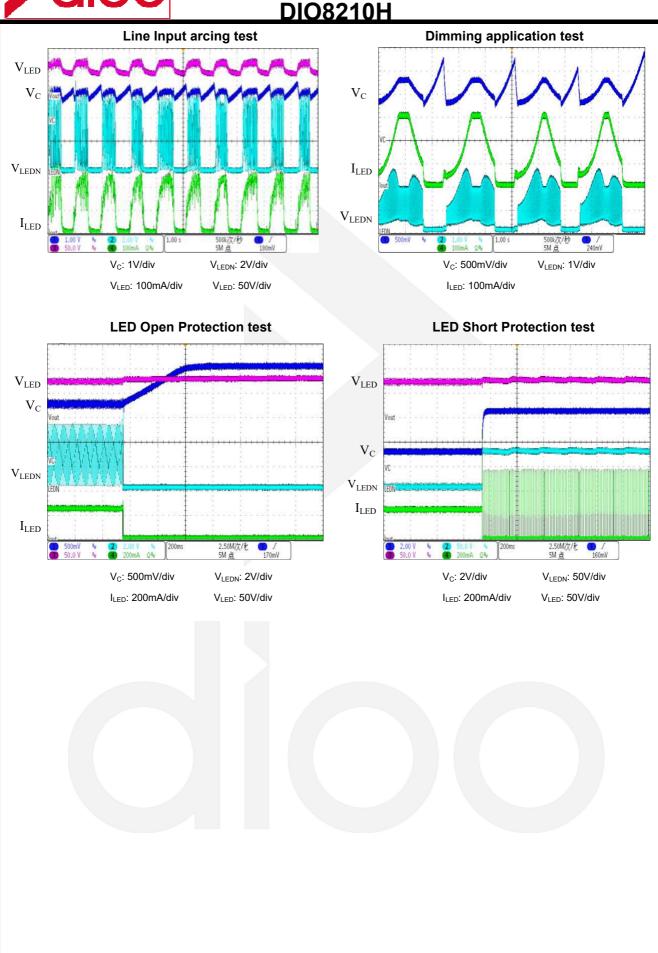


### **Typical System Characteristics**

 $V_{IN}$ =176V~264Vac,  $V_{OUT}$ =72V,  $I_{OUT}$ =240mA,  $C_{OUT}$ =100 $\mu$ F/100V\*2,  $T_{A}$ =25 $^{\circ}$ C.









### **Application Information**

#### **Theory of Operation**

DIO8210H is a secondary side LED current ripple remover which is designed for single stage LED driver, supplied by an AC/DC current source with the LED string. The LED pin is connected to the cathode of LED string. DIO8210H transfers the LED current ripple to voltage ripple on chip, and ensures the constant voltage across LED string and the current flow through LED string.

The scalable adaptive function of DIO8210H can regulate the cathode voltage of LED string to minimum to improve the efficiency of the system.

#### **Current Ripple Removing**

The capacitor  $C_c$  between VC and GND is an integration capacitor. DIO8210H transform the voltage on  $C_c$  to a reference voltage. The current regulator regulates LED current via negative feedback control.

C<sub>c</sub> should be large enough in order to remove the current ripple of the LED string. However, too large capacitor may slow down the dynamic response.

#### Adaptive Regulation

DIO8210H control the voltage on  $C_c$  by monitoring the operation state of built-in NMOSFET. The efficiency of system is relatively low when NMOSFET always work in the saturation region. DIO8210H detects it and charges  $C_c$  to raise the  $V_{VC}$  and  $I_{LED}$ , then the output voltage of power supply is reduced, and the voltage drop on NMOSFET decreases.

Conversely, when NMOSFET is working in the linear region, LED current regulation loop is open. DIO8210H detects it and discharges  $C_C$  to reduce the  $V_{VC}$  and  $I_{LED}$ , then the output voltage of power supply is raised, and the LED current regulation loop is close.

#### VIN clamp design

Because of the 30V zener integrated and the 15.3V VIN start threshold, the value of  $R_{VIN}$  may satisfy the following conditions:

$$R_{\rm VIN} < \frac{V_{\rm F} - 15.3V}{0.5mA}$$

 $V_F$ : the voltage of LED.

#### LED Pin Voltage Limit

The voltage ripple on LED pin is very large when the current ripple is removed, which would bring large power dissipation on chip. DIO8210H limit the voltage on LED pin as 6V internally. When the voltage on LED pin reaches 6V, the current ripple removing function is blocked.

#### **LED Current Limit**

The current of LED is limited to 0.5A internally. The current limitation can protect the chip when LED is short connected or HOT-PLUG.

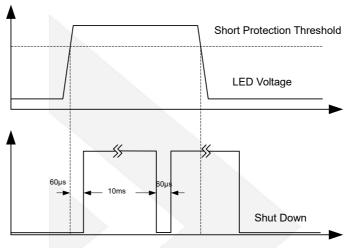
The function of current limit is higher priority than LED Pin voltage limit. It means that the voltage on LED Pin is limited when LED current exceed 0.5A.



#### LED Short Protection

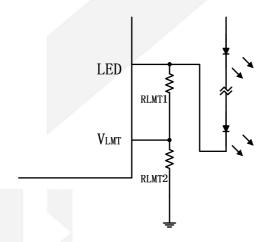
The resistor divider connected between LED and GND can setup the Short protection threshold. When the voltage input to  $V_{LMT}$  Pin is exceed 2V and the state holds for more than 60µs, DIO8210H considers the LED string is short connected, and shut down the internal MOSFET.

The shut down state is latched for 10ms hold time. After 10ms, the short state is reset, and the MOSFET restart.



The short protection threshold is calculated as below:

$$V_{TH_VLMT} = 2V * (R_1 + R_2) / R_2$$



#### **Open and HOT-PLUG Protection**

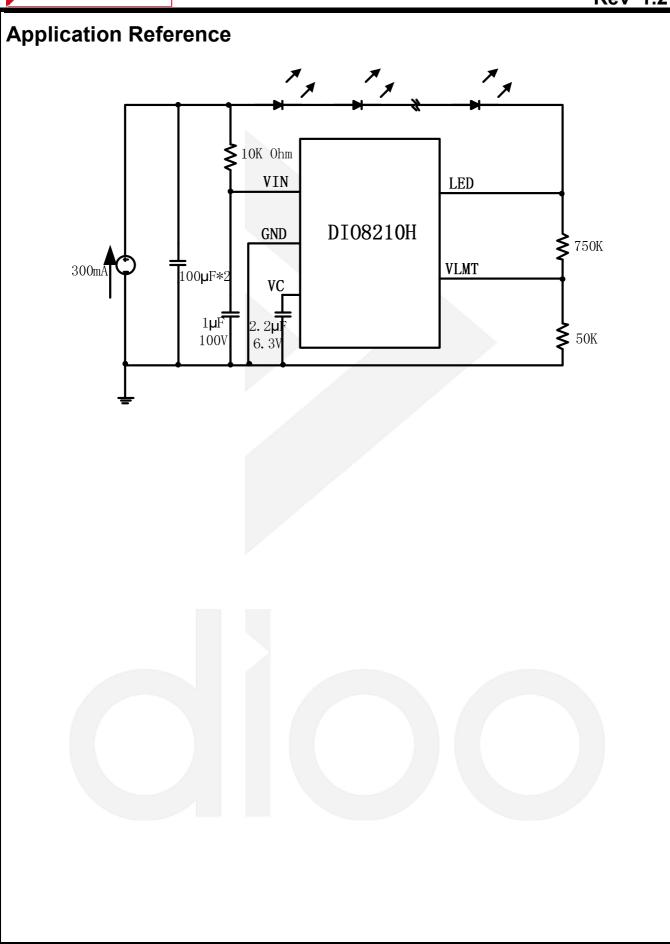
When DIO8210H detects that LED current is lower than 50mA, and the state holds for more than 60µs, DIO8210H considers the LED string is open connected, and shuts down the internal MOSFET. The shut down state is latched for 0.5ms hold time. The MOSFET restart after 0.5ms.

If the LED string is connected suddenly during MOSFET restart, the open state is reset, internal MOSFET is turned on and the LED current is limited at 0.5A.

#### **Over Thermal Protection**

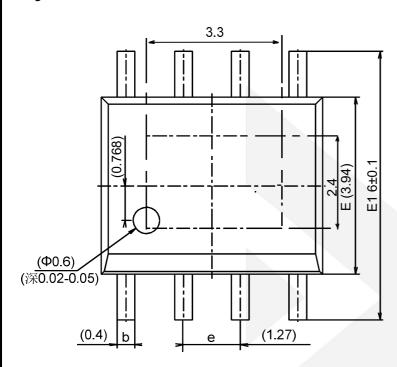
DIO8210H monitors operation temperature. When the temperature is higher than 160℃, the function of current ripple removing is shielded and MOSFET is shut down until the temperature drop to 130℃.

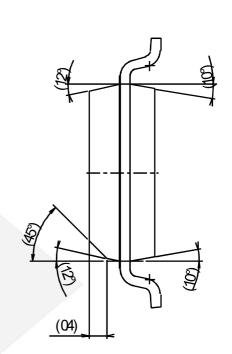


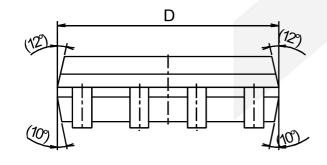


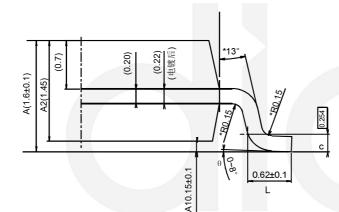


# Physical Dimensions: EP-SOIC8









COMMON DIMENSIONS (UNITS OF MEASURE=MILLIMETER)				
Symbol	MIN	NOM	MAX	
А	1.500	1.600	1.700	
A1	0.050	0.165	0.250	
A2	1.350	1.450	1.550	
b	0.300	0.400	0.500	
С	0.220	0.254	0.280	
D	4.800	4.900	5.000	
E	3.840	3.940	4.040	
E1	5.900	6.000	6.100	
е		1.27(BSC)		
L	0.520	0.620	0.720	
θ	0°		8°	



# CONTACT US

**D**ioo is a professional design and sales corporation for high-quality and performance analog semiconductors. The company focuses on industry markets, such as, cell phone, handheld products, laptop, and medical equipment and so on. Dioo's product families include analog signal processing and amplifying, LED drivers and charger IC. Go to <u>http://www.dioo.com</u> for a complete list of Dioo product families.

For additional product information, or full datasheet, please contact with our Sales Department or Representatives.