

VOLTAGE RANGE CURRENT 600 to 1600 Volts 50.0 Ampere

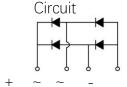
ROHS

Features

- Glass passivated die construction
- Reverse Voltage 600 to 1600Volts
- Ideal for printed circuit boards
- High surge current capability
- High temperature soldering guaranteed:
- 265°C/10 seconds, 0.375" (9.5mm) lead length, 5lbs. (2.3kg) tension
- Plastic material has U/L flammability classification 94V-0

Mechanical Data

- Case: Molded plastic case
- Terminals: Plated leads solderable per MIL-STD-750, Method 2026
- Polarity: Marked on Body
- Mounting postition:Any
- specified. Single phase, half wave ,60Hz, resistive or inductive
- load. For capacitive load, derate current by 20%



Bridge Type

TYPE	VRRM	VRSM
GBJ 5006	600V	700V
GBJ 5008	800V	900V
GBJ 5010	1000V	1100V
GBJ 5012	1200V	1300V
GBJ 5016	1600V	1700V

Maximum Ratings and Thermal Characteristics (T_A = 25°Cunless otherwise noted)

Symbol	Conditions	Values	Units
I(AV)	Maximum average forward output rectified current Tc =100℃	50	А
IFSM	Peak forward surge current single half sine-wave superimposed on rated load (JEDEC Method)	500	А
l ² t	Rating for fusing (t<10ms)	1037	А
Visol	a.c.50HZ;r.m.s.;1min	2500	V
RθJC	Maximum thermal resistance per leg (1)	1.5	°C/W
TOR	Mounting Torque (Recommended torque:0.5 N.m)	0.8	N.m
Tj, TSTG	Operating Junction and storage temperature range	-55 to+150	℃
Weight	Approximate Weight	7	g

Electrical Characteristics (T_A = 25°C unless otherwise noted)

Symbol	Conditions	Values	Units	
VF	Maximum Instantaneous Forward Voltage per leg	IFM =25A	1.1	V
ID	Maximum DC reverse current at rated	T _A = 25°C	5.0	
IR	DC blocking voltage per leg	$T_A = 125^{\circ}C$	500	μΑ

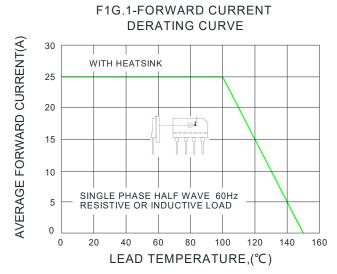
Notes:

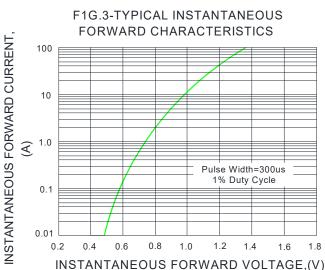
- 1. Junction to case with heatsink.
- 2. Recommended mounting position is to bolt down on heatsink with silicone thermal compound for maximum heat transfer with #6 screw.

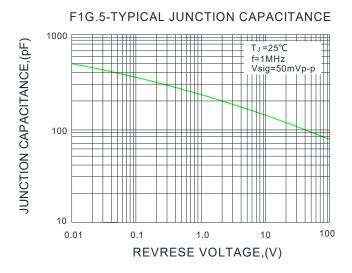


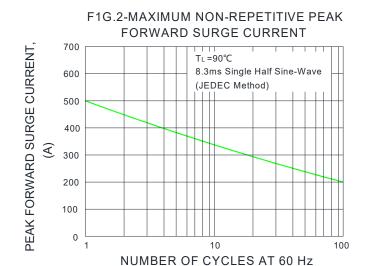
VOLTAGE RANGE CURRENT 600 to 1600 Volts 50.0 Ampere

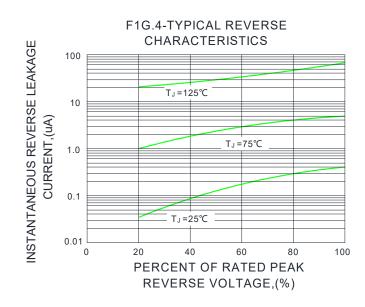
Ratings and Characteristic Curves (T_A=25°C unless otherwise noted)







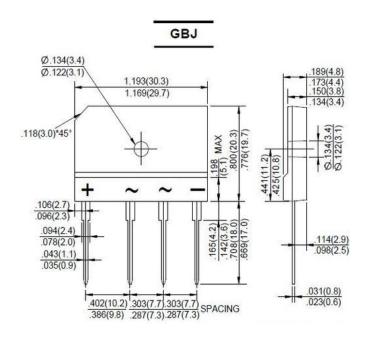






VOLTAGE RANGE CURRENT 600 to 1600 Volts 50.0 Ampere

Package Outline Dimensions in inches (millimeters)

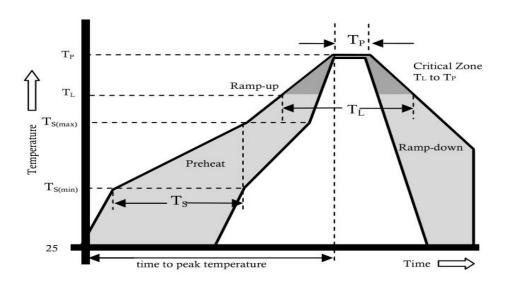


Ordering Information (Example)

PREFERED P/N	PACKING CODE	UNIT WEIGHT(g)	MINIIMUM PACKAGE(pcs)	INNER BOX QUANTITY(pcs)	OUTER CARTON QUANTITY(pcs)	DELIVERY MODE
GBJ	B1	Approximate 3.96	20	1000	2000	TUBE



VOLTAGE RANGE CURRENT 600 to 1600 Volts 50.0 Ampere



Reflow Condition		Pb-Free Assembly	
	Temperature Min.	+150°C	
Pre Heat	Temperature Max.	+200°C	
	Time(Min to Max)	60-180 secs.	
Average ra	mp up rate(Liquidus Temp(T _L) to peak)	3°C/sec. Max.	
T₅(max) to T₁ - Ramp-up Rate		3°C/sec. Max.	
Doflow	Temperature (T _∟)(Liquidus)	+217°C	
Reflow	Temperature (T₋)	60-150 secs.	
Peak Temp (T _P)		+(260+0/-5)°C	
Time within 5°C of actual Peak Temp (T _P)		25 secs.	
Ramp-down Rate		6°C/sec. Max.	
Time 25°C to peak Temp (T₂)		8 min. Max.	
	Do not exceed	+260°C	

Disclaimer



SINGLE-PHASE SILICON BRIDGE RECTIFIER

GBJ5006 THRU GBJ5016

VOLTAGE RANGE CURRENT 600 to 1600 Volts 50.0 Ampere

The information presented in this document is for reference only. Chongqing changjie Electronic Technology Co., Ltd. reserves the right to make changes without notice for the specification of the products displayed herein to improve reliability, function or design or otherwise.

The product listed herein is designed to be used with ordinary electronic equipment or devices, and not designed to be used with equipment or devices which require high level of reliability and the malfunction of with would directly endanger human life (such as medical instruments, transportation equipment, aerospace machinery, nuclear-reactor controllers, fuel controllers and other safety devices), Changjie or anyone on its behalf, assumes no responsibility or liability for any damages resulting from such improper use of sale.

This publication supersedes & replaces all information previously supplied. For additional information, please visit our website http://www.czlangjie.com, or consult your nearest Langjie's sales office for further assistance.