

Features

- Halogen Free. "Green" Device (Note 1)
- · AEC-Q101 Qualified
- · Moisture Sensitivity Level 1
- Epoxy Meets UL 94 V-0 Flammability Rating
- Lead Free Finish/RoHS Compliant ("P" Suffix Designates RoHS Compliant. See Ordering Information)

Maximum Ratings @ 25°C Unless Otherwise Specified

Operating Junction Temperature Range: -55°C to +150°C

• Storage Temperature Range: -55°C to +150°C

Maximum Thermal Resistance: 556°C/W Junction to Ambient

Parameter	Symbol	Rating	Unit
Collector-Base Voltage	V_{CBO}		V
BC846AHE3-846BHE3 BC847AHE3-847CHE3 BC848AHE3-848CHE3		80 50 30	
Collector-Emitter Voltage	V_{CEO}		V
BC846AHE3-846BHE3 BC847AHE3-847CHE3 BC848AHE3-848CHE3		65 45 30	
Emitter-Base Voltage	V_{EBO}	6	V
Collector Current	I _C	100	mA
Collector Power Dissipation	P _C	225	mW

Note: 1. Halogen free "Green" products are defined as those which contain <900ppm bromine, <900ppm chlorine (<1500ppm total Br + Cl) and <1000ppm antimony compounds.

Internal Structure

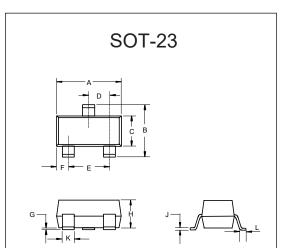


Marking:

BC846AHE3:1A; BC846BHE3:1B;

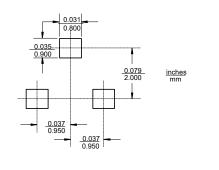
BC847AHE3:1E; BC847BHE3:1F; BC847CHE3:1G; BC848AHE3:1J; BC848BHE3:1K; BC848CHE3:1L;

NPN Plastic-Encapsulate Transistors



DIMENSIONS					
DIM INC		HES	MM		NOTE
	MIN	MAX	MIN	MAX	NOTE
Α	0.110	0.120	2.80	3.04	
В	0.083	0.104	2.10	2.64	
С	0.047	0.055	1.20	1.40	
D	0.034	0.041	0.85	1.05	
Е	0.067	0.083	1.70	2.10	
F	0.018	0.024	0.45	0.60	
G	0.0004	0.006	0.01	0.15	
Н	0.035	0.043	0.90	1.10	
J	0.003	0.007	0.08	0.18	
K	0.014	0.020	0.35	0.51	
L	0.007	0.020	0.20	0.50	

Suggested Solder Pad Layout





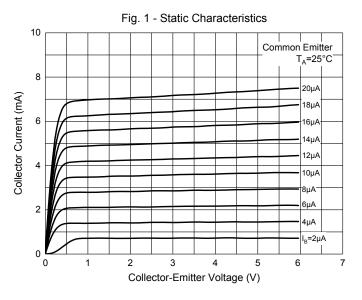
Electrical Characteristics @ T_A =25°C Unless Otherwise Specified

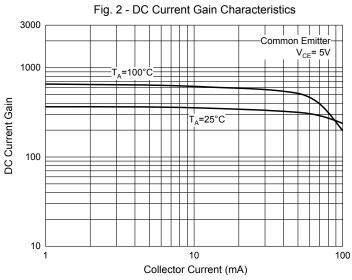
Parameter	Symbol	Min	Тур	Max	Units	Conditions	
Collector-Base Breakdown Voltage							
BC846AHE3-BC846BHE3 BC847AHE3-BC847CHE3 BC848AHE3-BC848CHE3	V _{(BR)CBO}	80 50 30			V	I _C =10μA, I _E =0	
Collector-Emitter Breakdown Voltage							
BC846AHE3-BC846BHE3 BC847AHE3-BC847CHE3 BC848AHE3-BC848CHE3	V _{(BR)CEO}	65 45 30			V	I _C =10mA, I _B =0	
Emitter-Base Breakdown Voltage	$V_{(BR)EBO}$	6			V	$I_{E}=10\mu A, I_{C}=0$	
Collector Cut-off Current BC846AHE3-BC846BHE3 BC847AHE3-BC847CHE3 BC848AHE3-BC848CHE3	І _{сво}			0.1	μА	V_{CB} =70V, I_{E} =0 V_{CB} =50V, I_{E} =0 V_{CB} =30V, I_{E} =0	
Emitter Cutoff Current							
BC846AHE3-BC846BHE3 BC847AHE3-BC847CHE3 BC848AHE3-BC848CHE3	I _{CEO}			0.1	μA	V_{CE} =60V, I_{B} =0 V_{CE} =45V, I_{B} =0 V_{CE} =30V, I_{B} =0	
Emitter Cutoff Current	I _{EBO}			0.1	μA	V _{EB} =5V, I _C =0	
DC Current Gain BC846AHE3-BC848AHE3 BC846BHE3-BC848BHE3 BC847CHE3-BC848CHE3	h _{FE}	110 200 420		220 450 800		V_{CE} =5 V , I_{C} =2 mA	
Calle at an Empire and Catalogue Valtage	V _{CE(sat)}			0.25	V	I _C =10mA, I _B =0.5mA	
Collector-Emitter Saturation Voltage				0.5	V	I _C =100mA, I _B =5mA	
Base-Emitter Saturation Voltage	V _{BE(sat)}		0.7		V	I _C =10mA, I _B =0.5mA	
Dasc Emilier Galdration voilage			0.9	1.1	V	I _C =100mA, I _B =5mA	
Transition Frequency	f _T	100			MHz	V _{CE} =5V, I _C =10mA, f=100MHz	
Collector Output Capacitance	C _{ob}			4.5	pF	V _{CB} =10V, I _E =0, f=0.1MHz	

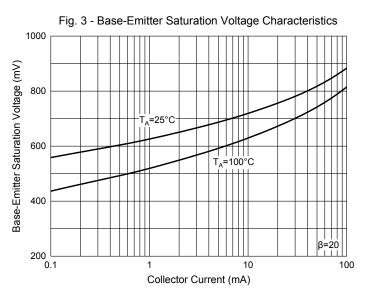
Rev.3-4-02182022 2/4 MCCSEMI.COM

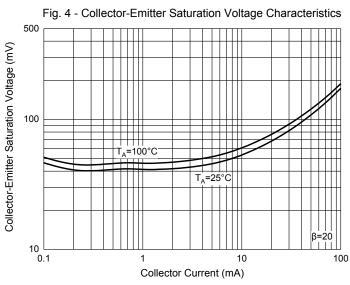


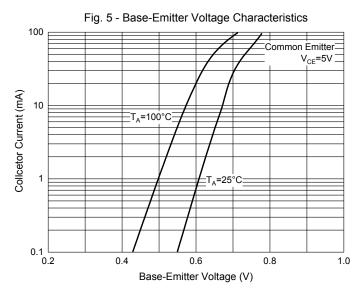
Curve Characteristics

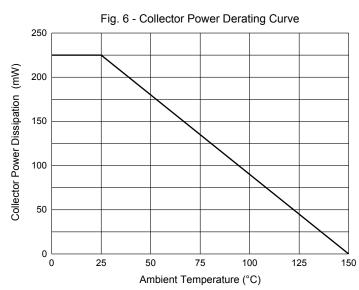














Ordering Information

Device	Packing		
Part Number-TP	Tape&Reel: 3Kpcs/Reel		

IMPORTANT NOTICE

Micro Commercial Components Corp. reserves the right to make changes without further notice to any product herein to make corrections, modifications, enhancements, improvements, or other changes. **Micro Commercial Components Corp**. does not assume any liability arising out of the application or use of any product described herein; neither does it convey any license under its patent rights, nor the rights of others. The user of products in such applications shall assume all risks of such use and will agree to hold **Micro Commercial Components Corp**, and all the companies whose products are represented on our website, harmless against all damages. **Micro Commercial Components Corp**, products are sold subject to the general terms and conditions of commercial sale, as published at

https://www.mccsemi.com/Home/TermsAndConditions.

LIFE SUPPORT

MCC's products are not authorized for use as critical components in life support devices or systems without the express written approval of Micro Commercial Components Corporation.

CUSTOMER AWARENESS

Counterfeiting of semiconductor parts is a growing problem in the industry. Micro Commercial Components (MCC) is taking strong measures to protect ourselves and our customers from the proliferation of counterfeit parts. MCC strongly encourages customers to purchase MCC parts either directly from MCC or from Authorized MCC Distributors who are listed by country on our web page cited below. Products customers buy either from MCC directly or from Authorized MCC Distributors are genuine parts, have full traceability, meet MCC's quality standards for handling and storage. MCC will not provide any warranty coverage or other assistance for parts bought from Unauthorized Sources. MCC is committed to combat this global problem and encourage our customers to do their part in stopping this practice by buying direct or from authorized distributors.

Rev.3-4-02182022 4/4 MCCSEMI.COM