# SFH 4787S

#### **OSLUX**®

IR OSLUX (810nm) - 36° / 8° tilted





### **Applications**

Access Control (IRIS/Vein Scan, Face Recognition)

#### Features:

- ESD: 2 kV acc. to ANSI/ESDA/JEDEC JS-001 (HBM, Class 2)
- IR lightsource with high efficiency
- Double stack emitter
- Low thermal resistance (Max. 25 K/W)
- Centroid wavelength 810 nm
- Small package (LxWxH): 3.5mm x 3.5mm x 1.6mm
- Narrow half angle (±18°) / 8° tilted

### **Ordering Information**

Туре	Radiant intensity 1)2)	Radiant intensity 3)	Ordering Code
		typ.	
	$I_{p} = 1 \text{ A; } t_{p} = 10 \text{ ms}$	$I_{p} = 1 \text{ A}; t_{p} = 10 \text{ ms}$	
	l <sub>e</sub>	l e	
SFH 4787S	815 1500 mW/sr	1,000 mW/sr	Q65112A2090

The optical axis is tilted by 8°



# **Maximum Ratings**

T<sub>A</sub> = 25 °C

Parameter	Symbol		Values
Operating temperature	T <sub>op</sub>	min.	-40 °C
	σp	max.	85 °C
Storage temperature	T <sub>stg</sub>	min.	-40 °C
	Sig	max.	85 °C
Junction temperature	T <sub>j</sub>	max.	145 °C
Forward current	I <sub>F</sub>	max.	500 mA
Surge current	I <sub>FSM</sub>	max.	2 A
$t_{p} \le 200  \mu\text{s}; D = 0$			
Reverse voltage 4)	$V_R$	max.	1 V
Power consumption	P <sub>tot</sub>	max.	1.8 W
ESD withstand voltage	V <sub>ESD</sub>	max.	2 kV
acc. to ANSI/ESDA/JEDEC JS-001 (HBM, Class 2)	202		

For the forward current and power consumption please see "maximum permissible forward current" diagram



# **Characteristics**

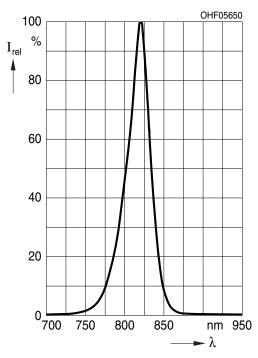
 $I_{\scriptscriptstyle F}$  = 1000 mA;  $t_{\scriptscriptstyle p}$  = 10 ms;  $T_{\scriptscriptstyle A}$  = 25 °C

Parameter	Symbol		Values
Peak wavelength	$\lambda_{peak}$	typ.	820 nm
Centroid wavelength	$\lambda_{ ext{centroid}}$	typ.	810 nm
Spectral bandwidth at 50% I <sub>rel,max</sub> (FWHM)	Δλ	typ.	30 nm
Half angle	φ	typ.	18 °
Dimensions of active chip area	LxW	typ.	0.75 x 0.75 mm x mm
Rise time (10% / 90%) $I_F = 1 \text{ A}; R_L = 50 \Omega$	t,	typ.	8 ns
Fall time (10% / 90%) $I_F = 1 \text{ A}; R_L = 50 \Omega$	t,	typ.	14 ns
Forward voltage $^{5)}$ I <sub>F</sub> = 0.5 A; t <sub>p</sub> = 100 µs	$V_{F}$	typ. max.	3.3 V 3.6 V
Forward voltage $^{5)}$ I <sub>F</sub> = 1 A; t <sub>p</sub> = 100 µs	$V_{F}$	typ. max.	3.55 V 4 V
Reverse current 6)	I <sub>R</sub>		Not designed for reverse operation
Total radiant flux 7)	Фе	typ.	650 mW
Total radiant flux $^{7)}$ I <sub>F</sub> = 1 A; t <sub>p</sub> = 100 µs	Фе	typ.	720 mW
Temperature coefficient of voltage	$TC_{V}$	typ.	-2 mV / K
Temperature coefficient of brightness	TC <sub>1</sub>	typ.	-0.3 % / K
Temperature coefficient of wavelength	TC <sub>λ</sub>	typ.	0.3 nm / K
Thermal resistance junction solder point real 8)	$R_{\text{thJS real}}$	max.	25 K / W



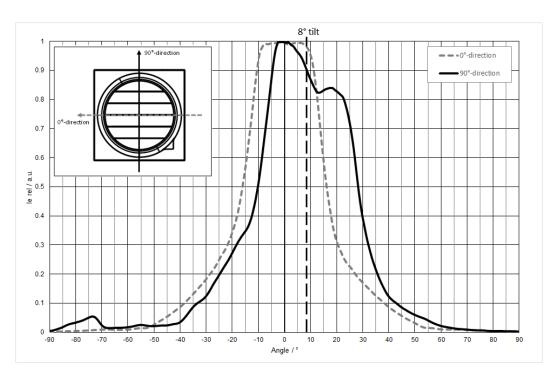
# Relative Spectral Emission 9), 10)

 $I_{e,rel} = f(\lambda); I_{F} = 1000 \text{ mA}; t_{p} = 10 \text{ ms}$ 



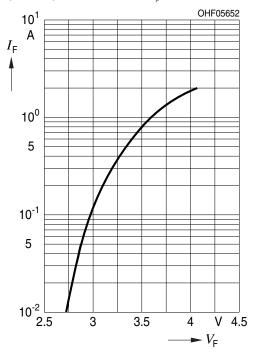
# Radiation Characteristics 9), 10)

 $I_{e,rel} = f(\phi)$ 



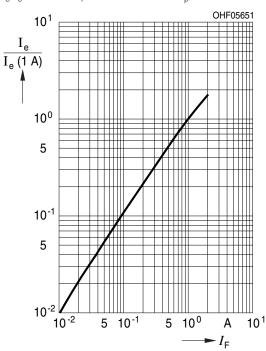
#### Forward current 9), 10)

 $I_F = f(V_F)$ ; single pulse;  $t_n = 100 \mu s$ 



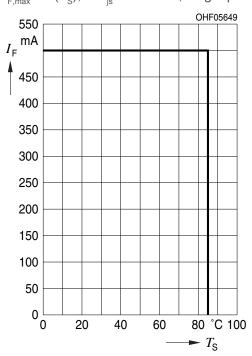
# Relative Radiant Intensity 9), 10)

 $I_{p}/I_{p}(1A) = f(I_{p})$ ; single pulse;  $t_{p} = 100 \mu s$ 



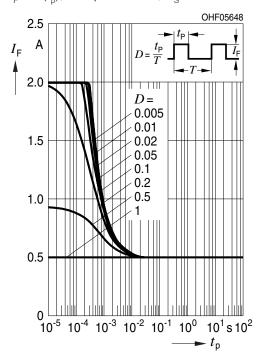
#### Max. Permissible Forward Current

 $I_{F,max} = f(T_S)$ ; Rth<sub>js</sub> = 25K / W; single pulse

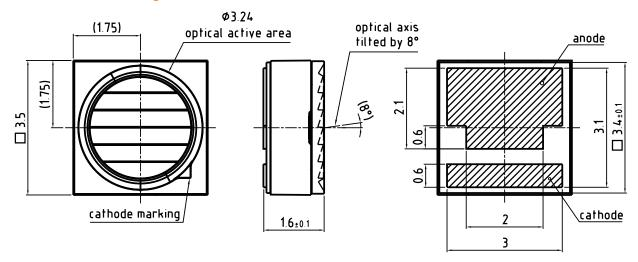


# **Permissible Pulse Handling Capability**

 $I_F = f(t_p)$ ; D = parameter;  $T_S = 85^{\circ}C$ 



# **Dimensional Drawing** 11)



general tolerance ±0.1 lead finish Au

C67062-A0216-A1-02

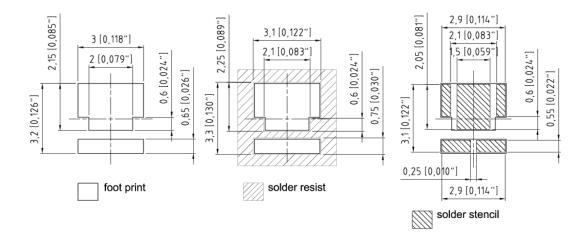
#### **Further Information:**

**Approximate Weight:** 20.0 mg **Package marking:** Cathode

**ESD advice:** The device is protected by ESD device which is connected in parallel to the

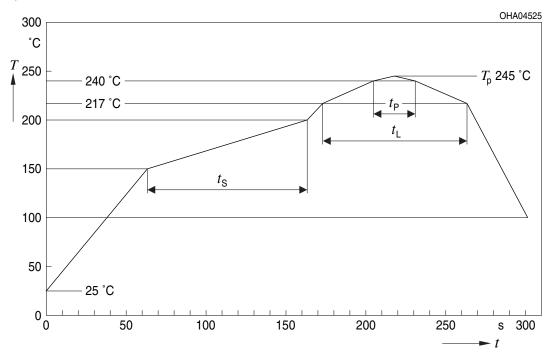
Chip.

### Recommended Solder Pad 11)



### **Reflow Soldering Profile**

Product complies to MSL Level 3 acc. to JEDEC J-STD-020E



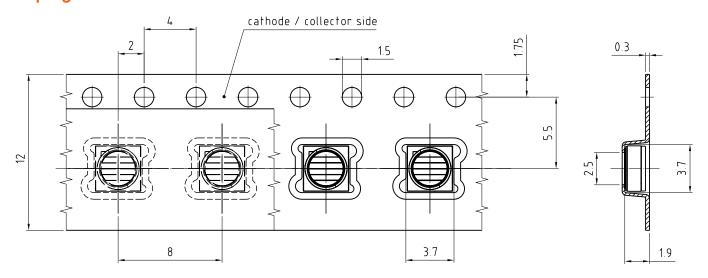
Profile Feature	Symbol	nbol Pb-Free (SnAgCu) Assembly			Unit
		Minimum	Recommendation	Maximum	
Ramp-up rate to preheat*)	'		2	3	K/s
25 °C to 150 °C					
Time t <sub>s</sub>	$t_s$	60	100	120	S
$T_{Smin}$ to $T_{Smax}$					
Ramp-up rate to peak*)			2	3	K/s
$T_{Smax}$ to $T_{P}$					
Liquidus temperature	$T_L$		217		°C
Time above liquidus temperature	$t_{\scriptscriptstyle \perp}$		80	100	S
Peak temperature	$T_{P}$		245	260	°C
Time within 5 °C of the specified peak	t <sub>P</sub>	10	20	30	S
temperature T <sub>P</sub> - 5 K					
Ramp-down rate*			3	6	K/s
T <sub>P</sub> to 100 °C					
Time				480	S
25 °C to T <sub>P</sub>					

All temperatures refer to the center of the package, measured on the top of the component



<sup>\*</sup> slope calculation DT/Dt: Dt max. 5 s; fulfillment for the whole T-range

# Taping 11)



C67062-A0216-B4-01



# Tape and Reel 12)



### **Reel Dimensions**

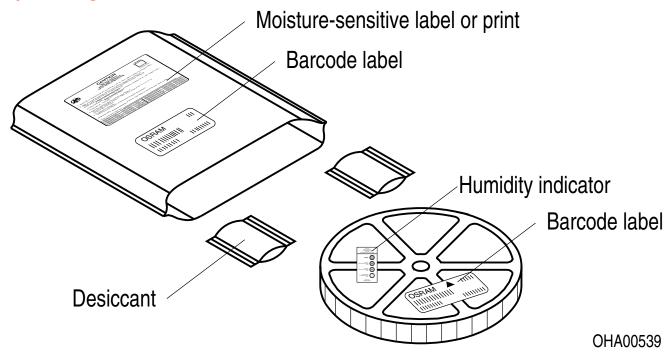
Α	W	$N_{\min}$	W <sub>1</sub>	$W_{2  \text{max}}$	Pieces per PU
330 mm	12 + 0.3 / - 0.1 mm	60 mm	12.4 + 2 mm	18.4 mm	2500



#### **Barcode-Product-Label (BPL)**



# **Dry Packing Process and Materials** 11)



Moisture-sensitive product is packed in a dry bag containing desiccant and a humidity card according JEDEC-STD-033.



#### **Notes**

The evaluation of eye safety occurs according to the standard IEC 62471:2006 (photo biological safety of lamps and lamp systems). Within the risk grouping system of this IEC standard, the device specified in this data sheet falls into the class **exempt group (exposure time 10000 s)**. Under real circumstances (for exposure time, conditions of the eye pupils, observation distance), it is assumed that no endangerment to the eye exists from these devices. As a matter of principle, however, it should be mentioned that intense light sources have a high secondary exposure potential due to their blinding effect. When looking at bright light sources (e.g. headlights), temporary reduction in visual acuity and afterimages can occur, leading to irritation, annoyance, visual impairment, and even accidents, depending on the situation.

Subcomponents of this device contain, in addition to other substances, metal filled materials including silver. Metal filled materials can be affected by environments that contain traces of aggressive substances. Therefore, we recommend that customers minimize device exposure to aggressive substances during storage, production, and use. Devices that showed visible discoloration when tested using the described tests above did show no performance deviations within failure limits during the stated test duration. Respective failure limits are described in the IEC60810.

For further application related information please visit www.osram-os.com/appnotes



#### **Disclaimer**

#### Attention please!

The information describes the type of component and shall not be considered as assured characteristics. Terms of delivery and rights to change design reserved. Due to technical requirements components may contain dangerous substances.

For information on the types in question please contact our Sales Organization.

If printed or downloaded, please find the latest version on the OSRAM OS website.

#### **Packing**

Please use the recycling operators known to you. We can also help you – get in touch with your nearest sales office. By agreement we will take packing material back, if it is sorted. You must bear the costs of transport. For packing material that is returned to us unsorted or which we are not obliged to accept, we shall have to invoice you for any costs incurred.

#### Product and functional safety devices/applications or medical devices/applications

OSRAM OS components are not developed, constructed or tested for the application as safety relevant component or for the application in medical devices.

OSRAM OS products are not qualified at module and system level for such application.

In case buyer – or customer supplied by buyer – considers using OSRAM OS components in product safety devices/applications or medical devices/applications, buyer and/or customer has to inform the local sales partner of OSRAM OS immediately and OSRAM OS and buyer and /or customer will analyze and coordinate the customer-specific request between OSRAM OS and buyer and/or customer.



#### Glossary

- Radiant intensity: Measured at a solid angle of  $\Omega = 0.01 \text{ sr}$
- 2) **Brightness:** The brightness values are measured with a tolerance of ±11%.
- Radiant intensity: Measured at a solid angle of  $\Omega$  = 0.001 sr
- Reverse Operation: This product is intended to be operated applying a forward current within the specified range. Applying any continuous reverse bias or forward bias below the voltage range of light emission shall be avoided because it may cause migration which can change the electro-optical characteristics or damage the LED.
- Forward Voltage: The forward voltages are measured with a tolerance of ±0.1 V.
- Reverse Operation: Not designed for reverse operation. Continuous reverse operation can cause migration and damage of the device.
- 7) **Total radiant flux:** Measured with integrating sphere.
- Thermal resistance: junction soldering point, of the device only, mounted on an ideal heatsink (e.g. metal block)
- Typical Values: Due to the special conditions of the manufacturing processes of semiconductor devices, the typical data or calculated correlations of technical parameters can only reflect statistical figures. These do not necessarily correspond to the actual parameters of each single product, which could differ from the typical data and calculated correlations or the typical characteristic line. If requested, e.g. because of technical improvements, these typ. data will be changed without any further notice.
- <sup>10)</sup> **Testing temperature:** TA = 25°C (unless otherwise specified)
- Tolerance of Measure: Unless otherwise noted in drawing, tolerances are specified with ±0.1 and dimensions are specified in mm.
- <sup>12)</sup> **Tape and Reel:** All dimensions and tolerances are specified acc. IEC 60286-3 and specified in mm.



#### SFH 4787S

Revision History				
Version	Date	Change		
1.1	2020-08-26	Schematic Transportation Box Dimensions of Transportation Box		



Published by OSRAM Opto Semiconductors GmbH EU RoHS and China RoHS compliant product Leibnizstraße 4, D-93055 Regensburg www.osram-os.com © All Rights Reserved.

此产品符合欧盟 RoHS 指令的要求;

按照中国的相关法规和标准,不含有毒有害物质或元素。

